


77th Annual Report 2016-2017




Our Founder's Mentor




SHRI P.A.C. RAMASAMY RAJA

Our Founder



SHRI N.K. RAMARAJU

Our Beloved Chairman



SHRI P.R. RAMASUBRAHMANEYA RAJHA 4.7.1935 - 11.5.2017



Board of Directors

Shri P.R. RAMASUBRAHMANEYA RAJHA, B.Sc., *Chairman* (Upto 11-05-2017)

Shri P.R. VENKETRAMA RAJA, B.Tech., M.B.A., *Chairman* (From 04-06-2017)

Smt. NALINA RAMALAKSHMI, B.Sc., M.S.C.S., *Managing Director*

Shri N.R.K. RAMKUMAR RAJA, B.Tech., M.E., *Managing Director*

Shri K. MANOHARAN

(Nominee of Govt. of Tamilnadu)

Shri N.K. SHRIKANTAN RAJA, B.Com.,

Shri P.J. ALAGA RAJA, B.A.B.L.,

Shri S. KANTHIMATHINATHAN, M.Sc., (Tex.), M.B.A.,

Justice Shri P.P.S. JANARDHANA RAJA, B.L.,

Shri V. SANTHANA RAMAN, B.Com. C.A.I.I.B.,

Shri P.J. RAMKUMAR RAJHA, B.Com.,

Chief Financial Officer Shri P.R. Ramasubramanian

Company Secretary

Shri A. Emarajan

Registered Office

The Ramaraju Surgical Cotton Mills Premises, Post Box No. 2, 119, P.A.C. Ramasamy Raja Salai, Rajapalaiyam - 626 117. Tamil Nadu. E-mail : rscm@ramcotex.com Phone : 04563-235904 Fax : 04563-235714 **Website:** www.ramarajusurgical.com

Corporate Identification Number : U17111TN1939PLC002302

Factories

Surgical Division

- 1. Rajapalaiyam
- 2. Perumalpatti

Spinning Division

Sudarsanam Spinning Mills

- 1. Rajapalaiyam
- 2. Silvassa
- 3. Subramaniapuram
- 4. Thirumalagiri Village, AP.

Fabric Division

Perumalpatti

Bankers

Canara Bank IDBI Bank Limited Indian Bank State Bank of India Tamilnad Mercantile Bank Limited The Karur Vysya Bank Limited

Auditors

M/s. M.S. Jagannathan & N. Krishnaswami, Chartered Accountants, Unit 5, Ground Floor, Abirami Apartments, No.14, V.O.C. Road, Cantonment, Tiruchirappalli - 620 001.

Cost Auditor Shri M. Kannan, IV-B, Akshaya Homes, 9B-20, Tagore Nagar, Bharathiyar 4th Street, S.S. Colony,

Madurai - 625 016.



CONTENTS

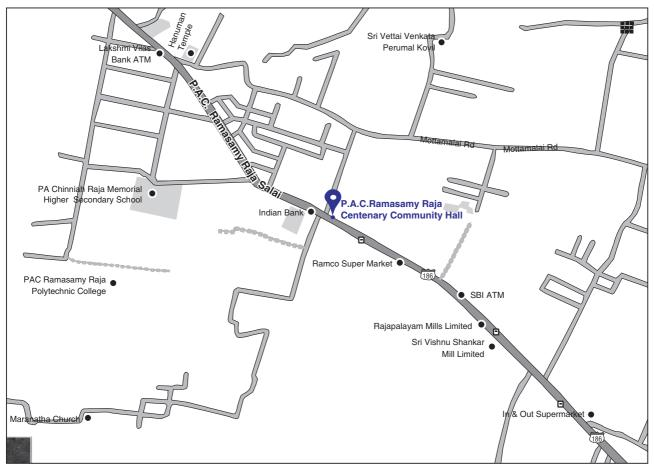
Separate Financial Statements

Notice to the Members 3
Directors' Report 11
Independent Auditors' Report 40
Balance Sheet
Statement of Profit and Loss 49
Cash Flow Statement 50
Statements of Changes in Equity 52
Notes forming part of Financial Statements 53
Disclosure as required by Ind AS 101

Consolidated Financial Statements

Independent Auditors' Report	100
Balance Sheet	106
Statement of Profit and Loss	107
Cash Flow Statement	108
Statements of Changes in Equity	110
Notes forming part of Financial Statements	111

Map Showing location of venue of 77th Annual General Meeting Venue Address: P.A.C. Ramasamy Raja Centenary Community Hall, Sudarsan Gardens, P.A.C. Ramasamy Raja Salai, Rajapalayam - 626 108, Tamil Nadu



Land Mark: Near Indian Bank, P.A.C.R. Polytechnic College Branch Distance from Rajapalayam Bus Stand : 3.5 KM; Distance from Rajapalayam Railway Station : 3.9 KM

NOTICE

NOTICE TO THE MEMBERS

Notice is hereby given that the 77th Annual General Meeting of the Company will be held at 09.30 A.M. on Thursday, the 10th August, 2017 at P.A.C.Ramasamy Raja Centenary Community Hall, Sudarsan Gardens, P.A.C.Ramasamy Raja Salai, Rajapalayam-626 108, Tamil Nadu to transact the following business:

ORDINARY BUSINESS:

1. To consider and pass the following Resolution, as an ORDINARY RESOLUTION:

"RESOLVED that the Directors' Report and the Company's Separate and Consolidated Statements of Profit & Loss for the year ended 31st March 2017, Balance Sheets as at that date and Cash Flow Statements for the year ended on that date and the Auditors' Report thereon be and are hereby considered and adopted."

2. To consider and pass the following Resolution, as an ORDINARY RESOLUTION:

"RESOLVED that a Dividend of Rs.0.50 per share be and is hereby declared for the year ended 31st March, 2017 and the same be paid to those Shareholders whose name appear in the Register of Members and Register of Depositories as on 4th August, 2017."

3. To consider and pass the following Resolution, as an ORDINARY RESOLUTION:

"RESOLVED that Shri P.R. Venketrama Raja (DIN: 00331406), who retires by rotation, be and is hereby re-appointed as Director of the Company."

4. To consider and pass the following Resolution, as an ORDINARY RESOLUTION:

"RESOLVED that Shri N.K. Shrikantan Raja (DIN: 00350693), who retires by rotation, be and is hereby re-appointed as Director of the Company."

5. To consider and pass the following Resolution, as an ORDINARY RESOLUTION:

"RESOLVED that in terms of Section 139, 142 and other applicable provisions of the Companies Act, 2013 and the Companies (Audit and Auditors) Rules, 2014, M/s. N.A. Jayaraman & Co., Chartered Accountants holding Firm Registration No. 001310S be and are hereby appointed as Statutory Auditors of the Company [in the place of M/s. M.S. Jagannathan & N. Krishnaswami, Chartered Accountants whose tenure as Auditors come to an end at the close of the 77th Annual General Meeting in terms of Section 139 (2) of the Companies Act, 2013] for 5 consecutive financial years commencing from the financial year 2017-18 and to hold office from the conclusion of 77th Annual General Meeting to be held in the year 2022, subject to ratification of their appointment by the Members at every intervening Annual General Meeting to be held after this Annual General Meeting.

NOTICE

RESOLVED FURTHER that the Auditors shall be paid for the financial year 2017-18 a remuneration of Rs. 1,35,000/- (Rupees One Lakh Thirty Five Thousand only) per year plus applicable taxes and out-of-pocket expenses.

RESOLVED FURTHER that for the financial years 2018-19 to 2021-22, the Board of Directors are authorised to fix the remuneration based on the recommendation of the Audit Committee."

SPECIAL BUSINESS:

6. To consider and pass the following Resolution, as an ORDINARY RESOLUTION:

"RESOLVED that pursuant to the provisions of Section 148 and other applicable provisions, if any, of the Companies Act, 2013 and Rule 14 of Companies (Audit and Auditors) Rules, 2014, the remuneration of Rs.1,15,000/-(Rupees One Lakh Fifteen Thousand Only) plus applicable taxes and out-of-pocket expenses payable to Shri M. Kannan, Cost Accountant (Firm Registration No. 102185) appointed as the Cost Auditor of the Company by the Board of Directors, for the financial year 2017-18 for auditing the Cost Records relating to manufacture of textile and pharmaceutical products, be and is hereby ratified and confirmed."

By Order of the Board, For THE RAMARAJU SURGICAL COTTON MILLS LIMITED,

Rajapalaiyam, 4th June, 2017.

P.R. VENKETRAMA RAJA CHAIRMAN

NOTES:

- 1. Statement pursuant to Section 102 of the Companies Act, 2013, setting out the material facts concerning the Special Business is annexed hereto.
- 2. A member entitled to attend and vote is entitled to appoint a Proxy to attend and vote instead of himself and that the Proxy need not be a Member.
- 3. A person can act as proxy on behalf of members not exceeding fifty (50) and holding in the aggregate not more than 10% of the total Share Capital of the Company. Proxy Form is enclosed. Proxies in order to be effective must be received at the Registered Office of the Company not less than 48 hours before the commencement of the Meeting. Proxies submitted on behalf of the Companies, Societies, etc., must be supported by an appropriate resolution/ authority, as applicable Attendance Slip is enclosed. Members, Proxies and Authorised Signatories are requested to bring the duly filled-in and signed, attendance slips to the Meeting.
- 4. The cut-off date will be Friday, the 4th August, 2017 for determining the eligibility to vote by remote e-Voting or in General Meeting.
- 5. During the year, pursuant to the provisions of Section 205A(5) and 205C of the Companies Act, 1956, the Company is not required to transfer the unclaimed / unpaid dividends lying with the Company for a period of over 7 years to the Investor Education and Protection Fund (the IEPF) established by the Central Government, since the Company has not declared any dividend for the financial year 2008-09. Pursuant to the provisions of Investor Education and Protection Fund (Uploading of information regarding unpaid and unclaimed amounts lying with companies) Rules, 2012, the Company has uploaded the details of unclaimed / unpaid dividends lying with the Company on the website of the Company (www.ramarajusurgical.com), as also on the website of the Ministry of Corporate Affairs. The dividends remaining unpaid for a period of over 7 years will be transferred to the Investor Education & Protection Fund of the Central Government.

Hence, the Members who have not claimed their dividend relating to the earlier years may write to the Company for claiming the amount before it is so transferred to the Fund.

Financial Year Ended	Date of Declaration of Dividend	Last Date for claiming Unpaid Dividend	Due Date for transfer to IEP Fund
31-03-2010	04-08-2010	03-08-2017	01-09-2017
31-03-2011	20-07-2011	19-07-2018	17-08-2018
31-03-2013 Interim Dividend Final Dividend	22-02-2013 01-08-2013	21-02-2020 31-07-2020	21-03-2020 29-08-2020
31-03-2014	04-08-2014	03-08-2021	01-09-2021

The details of due dates for transfer of such unclaimed dividend to the said Fund are:



NOTICE

Financial Year Ended	Date of Declaration of Dividend	Last Date for claiming Unpaid Dividend	Due Date for transfer to IEP Fund		
31-03-2015	12-08-2015	11-08-2022	09-09-2022		
31-03-2016 Interim Dividend	14-03-2016	13-03-2023	11-04-2023		

- 6. In accordance with Section 124(6) of the Companies Act, 2013, the shares in respect of which, dividend has not been paid or claimed for 7 consecutive years or more shall be transferred by the Company to IEPF. The Company has sent individual notices through Registered Post to the Shareholders, whose dividends are lying unclaimed for the last seven consecutive years or more, advising them to claim the dividend on or before 31st May, 2017. The statement containing the details of the Shareholders and the shares due for transfer is also uploaded on the Company's website, http://www.ramarajusurgical.com for information and necessary action by the Shareholders. Since the modalities for transfer of shares to IEPF with Depositories are not yet finalized by Ministry of Corporate Affairs, it has deferred its implementation. Hence, the Shareholders concerned are requested to take immediate steps to claim the unclaimed dividend. In the event of the Shareholders not claiming the dividend and the shares are transferred to IEPF, the Shareholders are still entitled to claim the shares from IEPF by making an online application in Form No: IEPF-5 to the IEPF Authority. The procedure and the form are available at http://www.ramarajusurgical.com and also on www.iepf.gov.in
- 7. Electronic copy of the Notice for the Annual General Meeting and the Annual Report for 2016-17 are being sent to all the members whose E-Mail IDs are registered with the Company / Depository Participant(s). Physical copy of the Notice together with the Annual Report are being sent in permitted mode, to members for whom the E-Mail IDs are not available and who have requested for physical copies. The Notice and the Annual Report are also available on the Company's Website www.ramarajusurgical.com for their download.
- 8. Under Rule 18 of Companies (Management and Administration) Rules, 2014, Members, who have not got their E-Mail IDs recorded are requested to register their E-Mail address and changes therein with the Company in respect of physical Shares and with Depository Participants in respect of Dematerialised Shares. Members are also requested to provide their Unique Identification Number and PAN (CIN in the case of Corporate Members) to the Company / Depository Participants.
- A Route map with prominent land mark for easy location of the venue of the meeting is given with this notice as per requirement of Clause No. 1.2.4. of the Secretarial Standard - 2 on "General Meetings".

- 10. Voting through electronic means;
 - A. In compliance with provisions of Section 108 of the Companies Act, 2013 and Rule 20 of the Companies (Management and Administration) Rules, 2014, the Company is providing members remote e-Voting facility to exercise their right to vote at the 77th Annual General Meeting (AGM) and the business may be transacted through such voting, through e-Voting services provided by Central Depository Services (India) Limited (CDSL).
 - B. The facility for voting, either through electronic voting system or ballot shall also be made available at the meeting and members attending the meeting who have not already cast their vote by remote e-Voting shall be able to exercise their right at the meeting.
 - C. The members who have cast their vote by remote e-Voting prior to the meeting may also attend the meeting but shall not be entitled to cast their vote again.

The instructions for e-Voting are as under:

- i) To log on to the e-Voting website www.evotingindia.com
- ii) To click on Shareholders tab.
- iii) Now enter your User ID as given below:
 - For CDSL: 16 Digits beneficiary ID,
 - For NSDL: 8 Character DP ID followed by 8 Digits Client ID,
 - Members holding Shares in Physical Form should enter Folio Number registered with the Company.
- iv) Next enter the Captcha Code as displayed and Click on Login.
- v) PASSWORD
 - If you are holding Shares in demat form and had logged on to www.evotingindia.com and voted on an earlier voting of any Company, then your existing password is to be used.
 - If you are first time user follow the steps given below:
 - (a) Enter your 10 digit alpha-numeric PAN issued by Income Tax Department (Applicable for both Demat Shareholders as well as Physical Shareholders).

Members who have not updated their PAN with the Company / Depository Participant are requested to use the first two letters of their name and the 8 digits of the Folio No. / Client ID in the PAN field.

In case the Folio No is less than 8 digits, enter the applicable number of 0's before the Folio No. to make it 8 digits after the first two characters of the name in CAPITAL letters. Eg. If your name is S.Siva with folio number 1 then enter SS00000001 in the PAN field.



(b) Please enter any one of the following details in order to login:

Date of Birth: Enter the Date of Birth as recorded in your demat account or in the Company records in dd/mm/yyyy format.

Dividend Bank Details: Please enter Dividend Bank Details as recorded in your demat account or in the Company records.

If both of the above details are not recorded with the depository or Company, please enter the User ID [mentioned in (iii) above] in the Dividend Bank details field.

- vi) Members holding Shares in physical form will then directly reach the Company selection screen. However, members holding Shares in demat form will now reach 'Password Creation' menu wherein they are required to mandatorily enter their login password in the new password field. Kindly note that this password is also to be used by the demat holders for voting for resolutions of any other Company on which they are eligible to vote, provided that Company opts for e-Voting through CDSL platform. It is strongly recommended not to Share your password with any other person and take utmost care to keep your password confidential.
- vii) For members holding Shares in physical form, the details can be used only for e-voting on the resolutions contained in this Notice.
- viii) Click on the relevant EVSN for THE RAMARAJU SURGICAL COTTON MILLS LIMITED on which you choose to vote.
- ix) On the voting page, you will see "RESOLUTION DESCRIPTION" and against the same the option "YES/NO" for voting. Select the option YES or No as desired. The option YES implies that you assent to the Resolution and option NO implies that you dissent to the Resolution.
- x) Click on the "RESOLUTIONS FILE LINK" if you wish to view the entire Resolutions.
- xi) After selecting the resolution you have decided to vote on, click on "SUBMIT". A confirmation box will be displayed. If you wish to confirm your vote, click on "OK", else to change your vote, click on "CANCEL" and accordingly modify your vote.
- xii) Once you "CONFIRM" your vote on the resolution, you will not be allowed to modify your vote.
- xiii) You can also take out print of the voting done by you clicking on "Click here to Print" option on the Voting page. It need not be sent to the Company.
- xiv) If demat account holder has forgotten the changed password then Enter the User ID and Captcha Code and click on Forgot Password & enter the details as prompted by the system.
- xv) Non-individual Shareholders (i.e. other than Individuals, HUF, NRI etc.) and custodians are required to log on to https://www.evotingindia.com and register themselves as

Corporates. A scanned copy of the Registration Form bearing the stamp and sign of the entity should be e-mailed to helpdesk.evoting@cdslindia.com. After receiving the login details of a Compliance User should be created using the admin login and password The Compliance User would be able to link the account(s) for which they wish to vote on. The list of accounts linked in the login should be mailed to helpdesk.evoting@cdslindia.com and on approval of the accounts they would able to cast their vote. A scanned copy of the Board Resolution and Power of Attorney (POA) which they have issued in favour of the Custodian, if any, should be uploaded in PDF format in the system for the scrutinizer to verify the same.

- D. The facility for remote e-Voting shall remain open from 9.00 A.M. on Sunday the 6th August, 2017 to 5.00 P.M. on Wednesday the 9th August, 2017. During this period, the Members of the Company, holding Shares either in physical form or in dematerialised form, as on the cut-off-date, viz., Friday the 4th August, 2017, may opt for remote e-Voting. E-Voting shall not be allowed beyond 5.00 P.M. on 9th August 2017.
- E. In case you have any queries or issues regarding e-Voting, you may refer the Frequently Asked Questions ("FAQs") and e-Voting manual available at www.evotingindia.com under help section or write an e-mail to helpdesk.evoting@cdslindia.com
- F. The voting rights of Shareholders shall be in proportion to the Shares held by them in the Paid-up Equity Share Capital of the Company as on Friday, the 4th August, 2017.
- G. Shri K. Srinivasan, Chartered Accountant (Membership No: 021510), Partner, M/s. M.S. Jagannathan & N. Krishnaswami, Chartered Accountants has been appointed as the Scrutinizer to scrutinize the e-Voting process in a fair and transparent manner.
- H. The Chairman shall, at the General Meeting, at the end of discussion on the resolutions on which voting is to be held, allow voting, with the assistance of Scrutinizer, by use of ballot or by using an electronic voting system for all those members who are present at the General Meeting but have not cast their votes by availing the remote e-Voting facility.
- I. The Scrutinizer shall immediately after conclusion of voting at the Annual General Meeting, first count the votes cast at the meeting thereafter unblock the votes cast through remote e-Voting in the presence of at least two witnesses not in the employment of the Company and make not later than three days of conclusion of the Meeting, a Consolidated Scrutinizer's Report of the total votes cast in favour or against, if any, to the Chairman or person authorised by him in writing who shall countersign the same and the Chairman or a person authorised by him in writing shall declare the result of the voting forthwith.

By Order of the Board, For THE RAMARAJU SURGICAL COTTON MILLS LIMITED,

Rajapalaiyam, 4th June, 2017. P.R. VENKETRAMA RAJA CHAIRMAN

STATEMENT PURSUANT TO SECTION 102 OF THE COMPANIES ACT, 2013

Item No.6

THE RAMARAJU SURGICAL COTTON

MILLS LIMITED

In accordance with the provisions of Section 148 of the Companies Act, 2013 (the Act) and the Companies (Audit and Auditors) Rules, 2014 (the Rules), the Company is required to appoint a cost auditor to audit the cost records of the Company relating to manufacture of Textile and Pharmaceutical Products for the financial year 2017-18.

On the recommendation of the Audit Committee at its meeting held on 24-05-2017, the Board had approved the appointment of Shri M. Kannan, Cost Accountant as the Cost Auditor of the Company to audit the Company's Cost Records relating to manufacture of Textile and Pharmaceutical Products at a remuneration of Rs.1,15,000/- (Rupees One Lakh Fifteen Thousand only) plus applicable taxes and out-of-pocket expenses for the financial year 2017-18.

The remuneration of the cost auditor is required to be ratified by the Members in accordance with the provisions of Section 148(3) of the Act and Rule 14 of the Rules.

The Directors recommend the Resolution to the Members for their approval.

None of the Directors, Key Managerial Personnel or their Relatives are deemed to be interested in this Resolution.

By Order of the Board, For THE RAMARAJU SURGICAL COTTON MILLS LIMITED,

Rajapalaiyam, 4th June, 2017. P.R. VENKETRAMA RAJA CHAIRMAN **DIRECTORS' REPORT**



TO THE MEMBERS

Before reporting the working results of the year, your Directors with deep regret to inform the sad and sudden demise of Shri P.R. Ramasubrahmaneva Raiha. Chairman of the Company on 11-05-2017. When Shri P.R. Ramasubrahmaneya Rajha assumed charge of The Ramaraju Surgical Cotton Mills Limited the capacity of the Company was 6,048 Spindles. Under his leadership, the Company grew to aggregate spindle capacity of 74,256 Spindles, Open End capacity of 2,440 Rotors, and 63 Airjet Looms along with 2 Nos of Warping and 1 No of Sizing Machine for Fabrics. Shri P.R. Ramasubrahmaneya Rajha was appointed as a Director of the Company in the year 1956 and served the Company for more than 60 years. The Mill was developed financially and operationally very strong during his tenure because of prudent and transparent management. The achievements made by the legendary Chairman not only to the Company but also to the Textile Industry as a whole will be appreciated by many generations to come. He was also known for his business ethics, value systems and philanthropic activities. He not only led The Ramaraju Surgical Cotton Mills Limited but was also the guiding force for the entire Ramco Group of Companies, which has made the Group, one of the most respected industrial houses in the country. Under his leadership, the Company has made consistent profits and handsomely rewarded all the stakeholders of the Company.

The Directors place on record the immense contribution, Shri P.R.Ramasubrahmaneya Rajha had made to the Company in its growth progress. The Directors are committed to take forward the future growth of the Company in line with his vision and values.

The Directors are presenting their 77th Annual Report and the Audited Accounts of the Company for the year ended 31st March, 2017.

FINANCIAL RESULTS

The financial results for the year ended 31st March, 2017 after charging all expenses and contribution to Ramaraju Memorial Fund of Rs.20.00 Lakhs (which is less than the limits laid in the Articles of Association) but before deducting finance cost and depreciation have resulted in operating profit (EBITDA) of Rs. 3,896.38 Lakhs against Rs.4,557.04 Lakhs for the previous financial year 2015-16.

After deducting Rs.1,725.42 Lakhs towards finance cost and providing Rs.1,434.31 Lakhs towards Depreciation, the Net Profit and Other Comprehensive Income Before Tax for the year is Rs.750.66 Lakhs as compared to Rs.1,282.19 Lakhs for the previous financial year 2015-16. Adding the surplus of Rs.130.32 Lakhs brought forward from the previous year, your Directors propose to appropriate the total sum of Rs.880.98 Lakhs as detailed below:

		(Rs. in Lakhs)
Provision for Taxation	Current Tax - MAT	150.20
	Deferred Tax	323.35
	MAT Credit Entitlement	(150.20)
Transfer to General Reserve		400.00
Balance carried over to Balance sheet		157.63
	Total	880.98



SHARE CAPITAL

The Paid-up Capital of the Company is Rs.197.33 Lakhs (Previous Year: Rs.197.33 Lakhs) consisting of 19,73,280 Shares of Rs.10/- each.

DIVIDEND

Your Directors have pleasure in recommending a Dividend of Rs. 0.50 per share (Previous Year: Rs.1.00 per share). The Company will pay Dividend Distribution Tax under Income Tax Act, 1961. The Bonus Shares as recommended by the Board of Directors is also eligible for dividend, if approved by the members at the Extra-ordinary General Meeting of the Company scheduled on June 20, 2017 and subsequent credit of Bonus Shares to the Shareholders account before the Record Date for Dividend of 4th August, 2017 as fixed by the Company. Accordingly, the total amount of Dividend outgo for the year will be Rs.19.73 Lakhs. The amount of tax on dividend would be Rs.4.02 Lakhs.

TAXATION

An amount of Rs. 150.20 Lakhs towards Current Tax and Deferred Tax of Rs.323.55 Lakhs has been provided for the year 2016-17. The Company's entitlement of MAT Credit of Rs.150.20 Lakhs has been recognized in the books during the year.

SHARES

The Company has opted to list the Equity Shares in Metropolitan Stock Exchange of India Limited (MSEI), Mumbai pursuant to the Securities and Exchange Board of India Limited circular dated 10.10.2016. Accordingly, the listing application has been filed with MSEI and in the process of getting listing approval.

TRADE CONDITIONS

Spinning Division

India is the largest producer of cotton in the world. At the time of beginning of the cotton season during November-2016, the Government of India announced demonetization of high value currency notes, which prompted farmers to postpone their cotton sales. Because of this, the cotton prices had gone up by 18% as compared to the prices quoted at the same period of last cotton season. The price of combernoils, which is the Raw Material for Open End Spinning has also increased steeply due to more exports from India. The Company has put in place a well-defined system for monitoring demand and supply of required quality of cotton and also the price movements in domestic and international cotton markets. Because of this, the Company was able to procure high quality cotton when the prices were competitive.

Due to weak export demand and sluggishness in domestic market for yarn, the Company was not able to increase the Yarn prices in line with the increase in raw material cost. Though India is the top exporter of Cotton Yarn in the world, Yarn exports from India during the financial year 2016-17 has declined by more than 10% as compared to financial year 2015-16. However, the Company continues to have a good demand from International Customers on account of supply of consistent and superior quality of yarn. The Company is now focusing on production of customized, fine / super fine yarn to get better contribution as compared coarser / medium fine counts produced during the last financial year 2015-16.

DIRECTORS' REPORT



The Company was able to tap more opportunities available in the overseas yarn market and this enabled the Company to sustain the sale volume in export. Despite down trend in yarn markets in India, the Company was able to maintain its profitability mainly due to focus on value addition, procuring superior quality of cotton, reducing the production of commodity counts and replacing the same with customized yarn counts, cost optimization initiatives implemented across the organization etc.

The investments made in value added machineries during the past years have given the ability to the Company to customize its products in line with the requirements of its customers.

Surgical Division

The operation of the division has been satisfactory with good contribution to the profit of the Company due to effective utilisation of Machineries. Even though Raw Material cost and other input cost had gone up, the Company had effectively managed the situation by increasing the productivity and other cost reduction measures. The Company expects to perform better in the current year by increasing the capacity utilisation. The Company continues its endeavour for the sale of Absorbent Cotton Wool. By concentrating on operational efficiencies and cost reduction measures in all areas of production and distribution, the Company will strive to protect and improve its profitability. The Company is giving much importance and taking strenuous efforts to maintain Zero Liquid discharge in the Effluent Treatment Plant.

Fabrics Division

During the year under review, the Company has expanded the Weaving Unit capacity from 15 Nos of Airjet Looms to 63 Nos of Airjet Looms along with the complete back process of 2 Nos of Warping Machine and 1 No of Sizing Machine for Manufacturing Fabrics. This expansion was completed and the Machines are running effectively at the factory. The Company plans to increase weaving capacity by adding additional looms during 2017-18 fiscal year.

WIND MILL

The Company has wind mills with installed capacity of 8.30 MW for its captive power consumption.

The Company was able to consume electricity from its own wind power to the extent of 53% of total power requirement as compared to 34% consumed from wind mills during the last year. Because of improved power generation from wind mills, the Company was able to reduce the power cost substantialy as compared to previous financial year. The wind farm has generated 155 Lakhs Kwh as compared to 94 Lakhs Kwh of the previous year. There was a good wind velocity supported by good evacuation by Tamil Nadu Generation and Distribution Corporation (TANGEDCO) during the financial year 2016-17. Because of improved power generated by wind mills, the Company was able to reduce the power cost. All the Units generated by wind mills were adjusted for captive consumption at our Mills in Tamil Nadu. The income during the year from the Wind Mill Division was Rs.10.34 Crores as against Rs.6.28 Crores of previous year.

EXPORTS

On the export front during the year, we have made export of Cotton Yarn, Grey Fabrics and Surgical Dressings (including merchant exports) for a value of Rs.42.20 Crores as against Rs.55.19 Crores of the previous year.



PROSPECTS FOR THE CURRENT YEAR

The cotton prices are showing increasing trend due to reduced acreage of cotton plantation during the cotton season 2016-17. There is a huge volatility in the demand of cotton and yarn in domestic as well as international markets, which is reflecting in their prices also. There is an expectation that the US's exit from the Trans-Pacific partnership is likely to realign textile trade towards India, which will boost the consumption of Indian yarn. Cotton yarn is now enjoying the excise duty exemption through optional route since 2004. The Government is planning to implement GST in India with effect from 01-07-2017 and it is expected to yield long term benefits.

The Company is always focusing on maintaining highest standards of yarn quality and also concentrating on cost effective production. It is always our endeavor to minimize the waste and to focus more on automation with a view to utilize the skilled manpower more efficiently. With the flexibility to produce value added super fine counts and by using more imported contamination free cotton, the Company will continue to make efforts in expanding the marketing activities across the globe to increase its customer base.

AWARDS

The Government of Tamilnadu has awarded 3 Numbers of Prizes for the year 2009, 2010 and 2013 to The Ramaraju Surgical Cotton Mills Limited, Perumalpatti and also awarded 3 Number of Prizes for the year 2009, 2010 and 2011 to The Ramaraju Surgical Cotton Mills Limited, Rajapalayam under the Good Industrial Relations Award Scheme.

INDIAN ACCOUNTING STANDARDS (IND AS) - IFRS CONVERGED STANDARDS

The Ministry of Corporate Affairs vide its notification dated 16th February 2015 has notified the Companies (Indian Accounting Standard) Rules, 2015. In pursuance of this notification, our Group Companies M/s. Rajapalayam Mills Limited has adopted Ind AS in first phase i.e. with effect from 01-04-2016 and they have considered M/s. The Ramaraju Surgical Cotton Mills Limited as their Associate Company. As per the above said notification, if a listed Company adopts Ind AS in first phase, their Associate Company should also adopt Ind AS in first phase. Hence, the Company and its Associate Companies has adopted Ind AS with effect from 01-04-2016. The Company's financial results for the previous year ended 31-03-2016 had also been recast in accordance with Ind AS.

ASSOCIATE COMPANY

The Company holds investments in the Group Companies viz., M/s. The Ramco Cements Limited, M/s. Ramco Industries Limited, M/s. Ramco Systems Limited, M/s. Rajapalayam Mills Limited, M/s. Sri Vishnu Shankar Mill Limited, M/s. Ramco Windfarms Limited, M/s. Sri Harini Textiles Limited, M/s. Shri Harini Media Limited and M/s. Ontime Industrial Services Limited.

During the year 2016-17, as per Ind AS - 28 the Board has considered the above Group Companies as its Associate Companies.

DIRECTORS' REPORT

In accordance with Rule 5 of Companies (Accounts) Rules, 2014, a statement containing the salient features of the financial statements of the Company's Associates' is attached in Form AOC-1 as Annexure - I.

CONSOLIDATED FINANCIAL STATEMENTS

As per provisions of Section 129(3) of the Companies Act, Companies are required to prepare consolidated financial statements of its Subsidiaries and Associates to be laid before the Annual General Meeting of the Company.

Accordingly, the consolidated financial statements incorporating the accounts of Associate Companies, viz. M/s. The Ramco Cements Limited, M/s. Ramco Industries Limited, M/s. Ramco Systems Limited, M/s. Rajapalayam Mills Limited, M/s. Sri Vishnu Shankar Mill Limited, M/s. Ramco Windfarms Limited, M/s. Sri Harini Textiles Limited, M/s. Shri Harini Media Limited and M/s. Ontime Industrial Services Limited along with the Auditors' Report thereon, forms part of this Annual Report. As per Section 136(1) of the Companies Act, 2013, the financial statements including consolidated financial statements are available at the Company's website at the following link at http://www.ramarajusurgical.com. The Annual Report containing the statement of account for Associate Companies are available at the Company's website.

The consolidated net profit after tax of the Company amounted to Rs. 1,661.79 Lakhs for the year ended 31st March 2017 as compared to Rs. 1,789.17 Lakhs of the previous year.

The Consolidated Total Comprehensive Income for the year under review is Rs. 1,671.78 Lakhs as compared to Rs. 1,761.27 Lakhs of the previous year.

INTERNAL FINANCIAL CONTROLS

In accordance with Section 134(5)(e) of the Companies Act, 2013, the Company has Internal Financial Controls Policy by means of Policies and Procedures commensurate with the size & nature of its operations and pertaining to financial reporting. In accordance with Rule 8(5)(viii) of Companies (Accounts) Rules, 2014, it is hereby confirmed that the Internal Financial Controls are adequate with reference to the financial statements. ERP System developed by M/s. Ramco Systems Limited has been installed for online monitoring of all functions and management information reports are being used to have better internal control system and to take decisions in time.

VIGIL MECHANISM / WHISTLE BLOWER POLICY

In accordance with Section 177(9) and (10) of the Companies Act, 2013, the Company has established a Vigil Mechanism and has a Whistle Blower Policy. The policy is available at the Company's website.

DIRECTORS

Smt. Nalina Ramalakshmi, was re-appointed as Managing Director of the Company for a period of three years starting from 01-04-2014 to 31-03-2017 at the Annual General Meeting held on 04-08-2014. Based on the recommendation of the Nomination and Remuneration Committee made at its meeting held on 27-05-2016, the Board of Directors at their meeting held on



DIRECTORS' REPORT

28-05-2016 and the Shareholders at the 76th Annual General Meeting held on 10th August, 2016 have approved the appointment of Smt. Nalina Ramalakshmi as Managing Director for a further period of 3 years starting from 01-04-2017.

In accordance with the provision of the Companies Act, 2013 and in terms of the Memorandum and Articles of Association of the Company, the following Directors retire by rotation at the ensuing Annual General Meeting and they are eligible for re-appointment.

- 1. Shri P.R. Venketrama Raja, (DIN: 00331406)
- 2. Shri N.K. Shrikantan Raja, (DIN: 00350693)

Shri P.R. Venketrama Raja has been appointed as Chairman at the Board Meeting held on 04-06-2017.

The Director of Handlooms and Textiles has withdrawn the nomination of Shri M. Sridharan and nominated Shri K. Manoharan (DIN: 07780424) as nominee of Government of Tamil Nadu and Board of Directors consider this nomination at their Meeting held on 04-06-2017.

The Independent Directors hold office for a fixed term of 5 years and are not liable to retire by rotation. No Independent Director has retired during the year.

Pursuant to Rule 8(5)(iii) of Companies (Accounts) Rules, 2014, it is reported that, other than the above, there have been no changes in the Directors or Key Managerial Personnel during the year under review.

The Company has received necessary declarations from all the Independent Directors under Section 149(7) of the Companies Act, 2013, that they meet the criteria of independence as provided in Section 149(6) of the Companies Act, 2013.

MEETINGS OF THE BOARD

During the year under review, four Board Meetings were held, one each on 28-05-2016, 09-08-2016, 10-11-2016 and 11-02-2017.

SI. No.	Name of the Director	Directorship	No. of Meetings attended
1.	Shri P.R. Ramasubrahmaneya Rajha*	Chairman	4
2.	Smt. Nalina Ramalakshmi	Managing Director	3
3.	Shri N.R.K. Ramkumar Raja	Managing Director	4
4.	Shri P.R. Venketrama Raja	Promoter Director	2
5.	Shri N.K. Shrikantan Raja	Director	4
6.	Shri M. Sridharan	Nominee Director	3
7.	Shri S. Kanthimathinathan	Director	3
8.	Shri P.J. Alaga Raja	Independent Director	3
9.	Justice P.P.S. Janardhana Raja	Independent Director	4
10.	Shri V. Santhana Raman	Independent Director	4
11.	Shri P.J. Ramkumar Rajha	Independent Director	3
* Dom	lised on 11-05-2017		

Details of attendance of each Director at the Board Meetings held during the year are as follows:

Demised on 11-05-2017

MEETINGS OF THE COMMITTEES

AUDIT COMMITTEE:

The Audit Committee consists of three members, out of which two are Independent Directors.

Pursuant to Section 177(8) of the Companies Act, 2013, it is reported that there has not been an occasion, where the Board had not accepted any recommendation of the Audit Committee.

During the year under review, four Audit Committee Meetings were held, one each on 27-05-2016, 09-08-2016,10-11-2016 and 10-02-2017.

Details of attendance of each Member at the Audit Committee Meetings held during the year are as follows:

SI. No.	Name of the Director	Name of the Director Membership	
1.	Shri N.K. Shrikantan Raja	Chairman	4
2.	Shri P.J. Alaga Raja	Member	4
3.	Shri P.J. Ramkumar Rajha*	Member	3

* Appointed with effect from 28-05-2016.

NOMINATION AND REMUNERATION COMMITTEE:

The Nomination and Remuneration Committee consists of three members, out of which two are Independent Directors.

In accordance with Section 178(3) of the Companies Act, 2013 and based upon the recommendation of the Nomination and Remuneration Committee, the Board of Directors have approved a policy relating to appointment and remuneration of Directors, Key Managerial Personnel and Other Employees. The objective of the Nomination and Remuneration Policy is to ensure that the level and composition of remuneration is reasonable, the relationship of remuneration to performance is clear and appropriate to the long term goals of the Company.

During the year under review, two meetings were held, one each on 27-05-2016 and 10-02-2017. Details of attendance of each Member at the Nomination and Remuneration Committee Meetings held during the year are as follows:

SI. No.	Name of the Director	Name of the Director Membership						
1.	Shri N.K. Shrikantan Raja	Chairman	2					
2.	Shri P.J. Alaga Raja	Member	2					
3.	Shri P.J. Ramkumar Rajha*	Member	1					
*	* Anne interd with offerst from 20.05 2040							

* Appointed with effect from 28-05-2016.



SHARE TRANSFER COMMITTEE:

During the year under review, four meetings were held, one each on 07-05-2016, 04-06-2016, 29-07-2016 and 29-11-2016.

Details of attendance of each Member at the Share Transfer Committee Meetings held during the year are as follows:

SI. No.	Name of the Director	Membership	No. of Meetings attended
1.	Shri P.R. Ramasubrahmaneya Rajha*	Chairman	4
2.	Shri N.K. Shrikantan Raja	Member	4
3.	Shri P.J. Alaga Raja	Member	4

* Demised on 11-05-2017

STAKEHOLDERS RELATIONSHIP COMMITTEE:

The Stakeholders Relationship Committee consists of three members. During the year under review, one meeting was held on 27-05-2016.

SI. No.	Name of the Director	Membership	No. of Meetings attended
1.	Shri P.R. Ramasubrahmaneya Rajha*	Chairman	1
2.	Shri P.R. Venketrama Raja	Member	-
3.	Shri N.K. Shrikantan Raja	Member	1

* Demised on 11-05-2017

EVALUATION OF BOARD

Pursuant to Section 134(3)(p) of the Companies Act, 2013, Independent Directors have evaluated the quality, quantity and timeliness of the flow of information between the Management and the Board, performance of the Board as a whole, its committee and its Members and other required matters in accordance with the guidance note issued by SEBI on 05-01-2017. Pursuant to Section 178(2) of the Companies Act, 2013, the Nomination and Remuneration Committee has laid down evaluation criteria based on above guidance note issued by SEBI for performance evaluation of Independent Directors, which will be attendance, independence, expertise and contribution brought by the Independent Director at the Board Meeting, which shall be taken into account at the time of re-appointment of Independent Director.

PUBLIC DEPOSITS

Pursuant to Rule 8(5)(v)& (vi) of Companies (Accounts) Rules, 2014, it is reported that the Company has not accepted any deposit from public during the financial year under review. There has been

DIRECTORS' REPORT

no default in the repayment of deposits / payment of interest thereon during the year. The Company has no deposit, which is not in compliance with the Chapter V of the Companies Act, 2013.

The Company has received a sum of Rs.691 Lakhs from Directors as deposit / loan during the financial year 2016-17. It has repaid an amount of Rs. 765 Lakhs during the year 2016-17.

ORDERS PASSED BY REGULATORS

Pursuant to Rule 8(5)(vii) of Companies (Accounts) Rules, 2014, it is reported that, no significant and material orders have been passed by the Regulators or Courts or Tribunals, impacting the going concern status and Company's operations in future.

PARTICULARS OF LOANS, GUARANTEES AND INVESTMENTS

Pursuant to Section 186(4) of the Companies Act, 2013, it is reported that:

- (a) the Company has not given any loans or guarantees during the year 2016-17 under Section 186 of the Companies Act, 2013.
- (b) the particulars of the investments are provided under Note No.8 of Notes forming part of financial statements.

CORPORATE SOCIAL RESPONSIBILITY

In terms of Section 135 and Schedule VII of the Companies Act, 2013, the Board of Directors have constituted a Corporate Social Responsibility (CSR) Committee and adopted a CSR Policy which is based on the philosophy that "As the Organization grows, the Society and Community around it also grows."

The Company has undertaken various projects in the areas of education, health, promotion and development of traditional arts etc., largely in accordance with Schedule VII of the Companies Act, 2013.

Your Directors are pleased to inform that the amount required to be spent on CSR for the year 2016-17 is Rs.23.15 Lakhs. Against this requirement of Rs. 23.15 Lakhs, the Company has spent Rs. 14.14 Lakhs on CSR. The Company proposes to identify suitable project in the coming year and meet its requirements. Accordingly, the Company has a phased plan for meeting the CSR objective as required by the Companies Act, 2013.

The Annual Report on CSR activities as prescribed under Companies (Corporate Social Responsibility Policy) Rules, 2014 is attached as Annexure - II.

AUDITS

STATUTORY AUDIT

As per the provisions of Section 139 of the Companies Act, 2013, the term of Office of M/s. M.S. Jagannathan & N. Krishnaswami, Chartered Accountants come to an end at the close of the 77th Annual General Meeting of the Company.



DIRECTORS' REPORT

M/s. M.S. Jagannathan & N. Krishnaswami, Chartered Accountants, were the Auditors of the Company since incorporation. The Board of Directors wish to place on record their sincere appreciation for the services rendered by M/s. M.S. Jagannathan & N. Krishnaswami, Chartered Accountants, as Statutory Auditors of the Company, during their long association with the Company.

Subject to the approval of the Members of the Company at the ensuing 77th Annual General Meeting, the Board of Directors have recommended the appointment of M/s. N.A. Jayaraman & Co., Chartered Accountants as Statutory Auditors of the Company pursuant to Section 139 of the Companies Act, 2013. The Audit Committee at its meeting held on 24-05-2017 had recommended their appointment as Statutory Auditors pursuant to Section 139 (11) of the Companies Act, 2013. Written consents from the incoming Auditors have been obtained, confirming that they satisfy the legal requirements for their appointment. The proposal relating to their appointment has been included in the notice convening the 77th Annual General Meeting of the Company. They shall hold office from the conclusion of 77th Annual General Meeting till the conclusion of 82nd Annual General Meeting and the matter relating to the Auditors' appointment will be placed before the Members for their ratification at every intervening Annual General Meeting.

The report of Statutory Auditors viz., M/s. M.S. Jagannathan & N. Krishnaswami, Chartered Accountants, for the year ended 31st March, 2017 does not contain any qualification, reservation or adverse remark and no instance of fraud has been reported by Auditors under Section 143(12) of Companies Act, 2013.

COST AUDIT

Cost Audit relating to Pharmaceutical Products is applicable to the Company from the financial year 2014-15. As per notification dated 31-12-2014 issued by MCA under the Companies (Cost Records and Audit) Rules, 2014, Textile Mills are also required to file cost audit report from the financial year 2015-16.

The Board of Directors had approved the appointment of Shri M. Kannan, Cost Accountant as the Cost Auditors of the Company to audit the Company's Cost Records relating to manufacture of textile and pharmaceutical products for the year 2017-18.

The remuneration of the cost auditor is required to be ratified by the Shareholders in accordance with the provisions of Section 148(3) of the Companies Act, 2013 and Rule 14 of Companies (Audit and Auditors) Rules, 2014. Accordingly, the matter relating to his remuneration is being placed before the Members for ratification at the ensuing Annual General Meeting.

The Cost Audit Report for the financial year 2015-16 due to be filed with Ministry of Corporate Affairs by 30-09-2016 had been filed on 07-09-2016.

The Cost Audit Report for the financial year 2016-17 is due to be filed within 180 days from the closure of the financial year and will be filed within the stipulated period.

CONSERVATION OF ENERGY, TECHNOLOGY ABSORPTION AND FOREIGN EXCHANGE EARNINGS AND OUTGO

Pursuant to Section 134(3)(m) of the Companies Act, 2013 and Rule 8(3) of Companies (Accounts) Rules, 2014, the information relating to Conservation of Energy, Technology Absorption and Foreign Exchange Earnings and Outgo is attached as Annexure - III.

EXTRACT OF ANNUAL RETURN

In accordance with Section 92(3) of the Companies Act, 2013, read with Rule 12(1) of Companies (Management and Administration) Rules, 2014, an extract of the Annual Return in Form MGT-9 is attached herewith as Annexure - IV.

PARTICULARS OF EMPLOYEES AND RELATED DISCLOSURES

The disclosures in terms of provisions of Section 197(12) of the Companies Act, 2013 read with Rule 5(2) and (3) of Companies (Appointment and Remuneration of Managerial Personnel) Rules, 2014, relating to remuneration are provided in Annexure - V.

INDUSTRIAL RELATIONS AND PERSONNEL

The Company has 1,665 employees as on 31-03-2017. Industrial relations with employees remained cordial during the year. Human Resources Development activities received considerable focus. The emphasis was on imparting training and development of the skill-set of the employees to enable them to face the challenges in the work environment.

RELATED PARTY TRANSACTION

Prior approval / Omnibus approval is obtained from the Audit Committee for all related party transactions and the transactions are periodically placed before the Audit Committee for its approval. No transaction with the related party is material in nature, in accordance with Company's "Related Party Transaction Policy". In accordance with Ind AS 24 (Related Party Disclosure), the details of transactions with the related parties are set out in Note No: 42 of disclosures forming part of Financial Statements.

RISK MANAGEMENT POLICY

Pursuant to Section 134(3)(n) of the Companies Act, 2013, the Company has developed and implemented a Risk Management Policy. The Policy envisages identification of risk and procedures for assessment and minimization of risk thereof.



DIRECTORS' RESPONSIBILITY STATEMENT

Pursuant to Section 134(5) of the Companies Act, 2013, the Directors confirm that:

- (a) they had followed the applicable accounting standards along with proper explanation relating to material departures, if any, in the preparation of the annual accounts for the year ended 31st March 2017;
- (b) they had selected such accounting policies and applied them consistently and made judgments and estimates that are reasonable and prudent so as to give a true and fair view of the state of affairs of the Company as on 31st March, 2017 and of the profit and loss of the Company for the year ended on that date;
- (c) they had taken proper and sufficient care for the maintenance of adequate accounting records in accordance with the provisions of this Act for safeguarding the assets of the Company and for preventing and detecting fraud and other irregularities;
- (d) they had prepared the Annual Accounts on a going concern basis;
- (e) they had laid down internal financial controls to be followed by the Company and that such internal financial controls are adequate and were operating effectively; and
- (f) they had devised proper systems to ensure compliance with the provisions of all applicable laws and that such systems were adequate and operating effectively.

ACKNOWLEDGEMENT

The Directors are grateful to the various Departments and agencies of the Central and State Governments for their help and co-operation. They are thankful to the Financial Institutions and Banks for their continued help, assistance and guidance. The Directors wish to place on record their appreciation of employees at all levels for their commitment and their contribution.

> On behalf of the Board of Directors, For THE RAMARAJU SURGICAL COTTON MILLS LIMITED,

Rajapalaiyam, 4th June, 2017.

P.R. VENKETRAMA RAJA CHAIRMAN

ANNEXURE I TO DIRECTORS' REPORT



FORM AOC-1

[Pursuant to Section 129(3) of the Companies Act, 2013 read with Rule 5 of Companies (Accounts) Rules, 2014]

Statement containing the salient features of the financial statement of Associate Company

PART A - SUBSIDIARY COMPANY

The Company has no Subsidiary Company.

PART B - ASSOCIATE COMPANY

Statement pursuant to Section 129 (3) of the Companies Act, 2013 related to Associate Companies

Particulars					2016-17				
Name of the Associate Company	The Ramco Cements Limited	Ramco Industries Limited	Ramco Systems Limited	Rajapalayam Mills Limited	Sri Vishnu Shankar Mills Limited	Ontime Industrial Services Limited	Shri Harini Media Limited	Sri Harini Textile Limited	Ramco Windfarms Limited
Last Audited Balance Sheet date		·			31-03-2017				
Date on which Associate was associated / Acquired					01-04-2016				
No. of Shares held as on 31-03-2017	36,24,000	1,35,880	12,739	1,35,200	11,200	26,300	60,00,500	14,90,000	5,85,000
Amount of Investment in Associate as on 31-03-2017 (Rs. in Lakhs)	19.86	0.53	12.15	12.98	1.68	2.63	60.01	149.00	5.85
Extent of Shareholding % as on 31-03-2017	1.52	0.16	0.04	1.83	0.75	9.35	4.74	49.67	5.85
Description of how there is significant influence					Note 1				
Reason why Associate is not consolidated					Not applicable				
Net worth attributable to Shareholding (Rs. in Lakhs)	3,79,546.00	2,71,601.03	54,073.80	1,48,823.93	15,204.62	785.10	(168.12)	214.94	678.00
Profit / Loss for the Year (Consolidated)(Rs. in Lakhs)	66,356.00	21,037.02	1,032.10	14,507.07	1,345.21	41.16	(410.50)	(172.80)	435.45
a) Considered in Consolidation (Rs. in Lakhs)	1,009.04	30.57	0.45	266.11	10.08	3.98	(19.45)	(85.82)	30.48
 b) Not considered in Consolidation (Rs. in Lakhs) 	65,346.96	21,006.45	1,031.65	14,240.96	1,335.13	38.57	(391.05)	(86.98)	404.97

Note: 1) There is significant influence, because of shareholding / common directors.

2) Names of associates or joint ventures which are yet to commence operations - NIL

3) Names of associates or joint ventures which have been liquidated or sold during the year - NIL

On behalf of the Board of Directors, For THE RAMARAJU SURGICAL COTTON MILLS LIMITED,

Rajapalaiyam, 4th June, 2017.

P.R. VENKETRAMA RAJA CHAIRMAN

ANNUAL REPORT ON CORPORATE SOCIAL RESPONSIBILITY POLICY (CSR) ACTIVITIES

1. A brief outline of the Company's CSR policy:

The objective of the CSR Policy is;

- a) to ensure an increased commitment at all levels in the organization, to operate its business in an economically, socially & environmentally sustainable manner, while recognising the interests of all its stakeholders.
- b) to directly or indirectly take up programmes that benefit the communities in & around its work locations and results, over a period of time, in enhancing the quality of life & economic well being of the local populace.
- c) to generate, through its CSR initiatives, a community goodwill for the Company and help reinforce a positive & socially responsible image of the Company as a corporate entity.

Weblink to the CSR Policy: http://www.ramarajusurgical.com/corporate-social-responsibility-policy.pdf

- 2. The Composition of the CSR Committee:
 - a. Shri P.R. Ramasubrahmaneya Rajha, Chairman (Till 11-05-2017)
 - b. Smt. Nalina Ramalakshmi, Member
 - c. Shri N.K. Shrikantan Raja, Member.
 - d. Shri P.J. Ramkumar, Member (From 28-05-2016).
- 3. Average Net Profit of the Company for last three financial years Rs. 1,157.33 Lakhs.
- 4. Prescribed CSR Expenditure (two percent of the amount as in item 3 above): Rs. 23.15 Lakhs.
- 5. Details of CSR spent during the financial year:
 - a. Total amount spent for the financial year : Rs. 14.14 Lakhs.
 - b. Amount unspent, if any : Rs. 9.01 Lakhs





(Rs. in lakhs)

c. Manner in which the amount spent during the financial year is detailed below:

SI. No.	CSR Project or Activity identified & Sector in which	Locations	Amount Outlay (Budget) Project or Programs wise	Amount Spent on the project or programmmes	Cumulative Expenditure upto reporting period	Amount spent: Direct or through implementing agency
	the project is covered		Actuals	Direct / Indirect	Expenditure	Spent Directly / Indirectly
1.	Promotion of Healthcare including Preventive Healthcare	Silvassa (Gujarat), Rajapalayam, Subramaniapuram and Madurai (Tamil Nadu)	5.69	5.69	5.69	5.69
2.	Promotion and Development of Traditional Arts	Rajapalayam (Tamil Nadu) and Jaggayyapet (Andhra Pradesh)	1.10	1.10	1.10	1.10
3.	Eradication of Hunger	Jaggayyapet (Andhra Pradesh) Rajapalayam (Tamil Nadu) & Silvassa (Gujarat)	1.37	1.37	1.37	1.37
4.	Promotion of Education	Rajapalayam, Subramaniapuram, Perumalpatti (Tamil Nadu) & Jaggayyapet (Andhra Pradesh) & Silvassa (Gujarat)	5.98	5.98	5.98	5.98
	Tota	I	14.14	14.14	14.14	14.14

The CSR Committee confirms that the implementation and monitoring of CSR Policy is in compliance with CSR objectives and policy of the Company.

P.R. VENKETRAMA RAJA CHAIRMAN N.R.K. RAMKUMAR RAJA MANAGING DIRECTOR

Rajapalaiyam, 04th June, 2017.



ANNEXURE III TO DIRECTORS' REPORT

Conservation of Energy, Technology Absorption and Foreign Exchange Earnings and Outgo

[Pursuant to Section 134(3)(m) of the Companies Act, 2013 read with Rule 8(3) of Companies (Accounts) Rules 2014]

A. CONSERVATION OF ENERGY

B)

The Company pays attention at all levels to reduced energy consumption by continuous monitoring maintenances and improvements.

(i)	the steps taken on conservation of energy :	Optimising the operations of Effluent Treatment Plant.
		Installation of 2,662 Nos. of LED Tube Lamps on lighting circuits.
	Impact on conservation of energy :	Installation of 2,662 Nos. of LED Tube Lamps resulted in power savings of around 5 Lakhs units per annum.
		Continuous conservation measures are taken to reduce steam consumption.
(ii)	the steps taken by the Company for : utilising alternate sources of energy	Optimisation of lighting in machinery hall resulted power savings.
(iii)	the capital investment on energy conservation: equipments	NIL
TEC	HNOLOGY ABSORPTION:	The Company installed new modernized contamination detector machines at various stages of production,
TEC (i)	: the efforts made towards technology absorption;	
	the efforts made towards technology	detector machines at various stages of production, which effectively eliminate contamination in cotton and
(i)	the efforts made towards technology absorption;the benefits derived like product improvement, cost reduction, product development or import	detector machines at various stages of production, which effectively eliminate contamination in cotton and

(b) the year of import; : NIL

ANNEXURE III TO DIRECTORS' REPORT



(c)	whether	the	technology	been	fully	:	Not Applicable
• •	absorbed	1;					

- (d) if not fully absorbed, areas where : Not Applicable absorption has not taken place and the reasons thereof; and
- (iv) the expenditure incurred on Research and : Not Applicable Development

(C) FOREIGN EXCHANGE EARNINGS AND OUTGO

The Foreign Exchange earned in terms of actual	:	Rs. 2,658.27 Lakhs
inflows during the year and		
the Foreign Exchange outgo during the year in	:	Rs. 6,715.57 Lakhs
terms of actual outflows.		

On behalf of the Board of Directors For THE RAMARAJU SURGICAL COTTON MILLS LIMITED,

Rajapalaiyam, 04th June, 2017.

P.R. VENKETRAMA RAJA CHAIRMAN



Form MGT - 9

EXTRACT OF ANNUAL RETURN

As on the financial year ended on 31st March, 2017

[Pursuant to Section 92(3) of the Companies Act, 2013 and rule 12(1) of the Companies (Management and Administration) Rules, 2014]

I. REGISTRATION AND OTHER DETAILS:

CIN	U17111TN1939PLC002302
Registration Date	28-02-1939
Name of the Company	THE RAMARAJU SURGICAL COTTON MILLS LIMITED
Category / Sub-Category of the Company	Public Limited Company
Address of the Registered office and Contact details	RSCM Premises, P.A.C. Ramasamy Raja Salai, Rajapalaiyam - 626 117. Tamilnadu.
Whether listed company	No
Name, address and contact details of Registrar and Transfer Agent, if any	Share Transfer is being carried out in-house

II. PRINCIPAL BUSINESS ACTIVITIES OF THE COMPANY

Business activities contributing 10% or more of the total turnover of the Company.

Name and Description of main products/ services	NIC Code of the Product / service	% to total turnover of the Company		
Yarn	13111	74.91		
Absorbent Cotton Wool	21011	15.33		

III. PARTICULARS OF HOLDING, SUBSIDIARY AND ASSOCIATE COMPANIES

Name and address of the Company	CIN / GLN	Holding / Subsidiary / Associate	% of Shares held	Applicable Section
1. The Ramco Cements Limited, "Ramamandiram", Rajapalayam - 626117. Tamilnadu.	L26941TN1957PLC003566	Associate	1.52	2(6)



Name and address of the Company	CIN / GLN	Holding / Subsidiary / Associate	% of Shares held	Applicable Section
2. Ramco Industries Limited 47, P.S.K. Nagar, Rajapalayam - 626108. Tamilnadu.	L26943TN1965PLC005297	Associate	0.16	
3. Ramco Systems Limited 47, P.S.K. Nagar, Rajapalayam - 626108. Tamilnadu.	L72300TN1997PLC037550	Associate	0.05	
4. Rajapalayam Mills Limited P.A.C.Ramasamy Raja Salai, Rajapalayam - 626117.	L17111TN1936PLC002298	Associate	1.83	
5. Sri Vishnu Shankar Mill Limited Post Box No.109, P.A.C. Ramasamy Raja Salai, Rajapalaiyam - 626117 Tamilnadu	U17301TN1981PLC008677	Associate	0.75	
6. Ontime Industrial Services Limited 47, P.S.K. Nagar, Rajapalayam - 626108. Tamilnadu	U74999TN2002PLC048773	Associate	9.35	2(6)
7. Shri Harini Media Limited 3 rd Floor, Sri Renga Vihar, New No .8, 1 st Cross St, Karpagam Gardens, Adyar, Chennai - 600 020.	U22210TN2010PLC077293	Associate	4.74	-
8. Sri Harini Textiles Limited "Sri Bhavanam", 102, P.S.K. Nagar, Rajapalaiyam - 626 108.	U17111TN2005PLC057807	Associate	49.67	-
 9. Ramco Windfarms Limited Auras Corporate Centre, 98-A, Dr Radhakrishnan Salai, V Floor, Mylapore, Chennai - 600 004. 	U40109TN2013PLC093905	Associate	5.85	



IV. SHAREHOLDING PATTERN (Equity Share Capital Breakup as percentage of Total Equity)

Ca	itegory of	No. d	of Shares held of the	-	ining	N	o. of Shares I of the		ıd	% Change
	areholder	Demat	Physical	Total	% of Total Shares	Demat	Physical	Total	% of Total Shares	during the year
A.	Promoters									
(1)	Indian									
a)	Individuals/ Hindu Undivided Family	8,30,390	_	8,30,390	42.08	8,32,570	_	8,32,570	42.19	0.11
b)	Central Government	_	_	-	_	_	_	-	_	_
c)	State Government(s)	_	-	_	_	-	_	_	_	-
d)	Bodies Corporate	3,100	_	3,100	0.16	3,100	_	3,100	0.16	_
e)	Financial Institutions/ Banks	_	_	_	_	_	_	_	_	_
f)	Any Others	-	-	-	-	-	-	-	-	-
Sub	Total (A)(1)	8,33,490	-	8,33,490	42.24	8,35,670	-	8,35,670	42.35	0.11
(2)	Foreign									
a)	NRIs – Individuals	_	_	-	_	_	_	-	_	_
b)	Other Individuals	_	_	-	_	-	_	-	_	_
c)	Bodies Corporate	_	_	-	_	_	_	-	_	_
d)	Financial Institutions/									
	Banks	-	-	-	-	-	-	-	-	-
,	Any Others	-	-	_	-	-	-	_	-	_
Total of Pro Promo	otal (A)(2) Shareholding proter and oter Group (A)(1) + (A)(2)	- 8,33,490	_		42.24	- 8,35,670		- 8,35,670	- 42.35	- 0.11

i) Category-Wise Shareholding



Ca	tegory of	No. d	of Shares held of the	-	ning	N	o. of Shares ł of the		ıd	% Change
	areholder	Demat	Physical	Total	% of Total Shares	Demat	Physical	Total	% of Total Shares	during the year
B. (1)	Public Shareholding Institutions									
() a)	Mutual Funds Financial	-	-	-	-	-	-	-	-	-
c)	Institutions / Banks Central	100	-	100	0.01	100	-	100	0.01	-
,	Government State	-	-	-	-	-	-	-	-	-
,	Government(s) Venture	-	43,280	43,280	2.19	-	43,280	43,280	2.19	-
,	Capital Funds Insurance	-	-	-	-	-	-	-	-	-
,	Companies Foreign	-	-	-	-	-	-	-	-	-
h)	Institutional Investors Foreign	-	-	-	_	-	-	_	-	-
i)	Venture Capital Funds Others (specify)	-	-	-	-	-		-	-	-
	-Total (B)(1)	100	43,280	43,380	2.20	100	43,280	43,380	2.20	-
ii) b)	Non– Institutions Bodies Corporate Indian Overseas Individuals Individual shareholders holding nominal	9,650 –	1,000 –	10,650 –	0.54 –	9,560 –	1,000 –	10,560 –	0.54 –	-
ii)	share capital up to Rs.1 lakh Individual shareholders holding nominal share capital in excess of Rs. 1 lakh.	5,21,252	2,01,828	7,23,080 3,61,880	36.64	5,07,802 3,47,440	2,00,068	7,07,870	35.87	(0.77) 0.66
c)	Others (specify)NRI	600	200	800	0.04	600	200	800	0.04	-
	-Total (B)(2)	8,33,022	2,63,388	10,96,410	55.56	8,65,402	2,28,828	10,94,230	55.45	(0.11)
B C	Total Public Shareholding (B) = (B)(1) + (B)(2) Shares held by Custodians for GDRs & ADRs	8,33,122	3,06,668	11,39,790	57.76	8,65,502	2,72,108	11,37,610	57.65	(0.11)
	ND TOTAL (B)+(C)	16,66,612	3,06,668	19,73,280	100.00	17,01,172	2,72,108	19,73,280	100.00	_



(ii) Shareholding of Promoters

		Sharehold	ing at the begin	ning of the year	Sharehold	ing at the end o	f the year	% Change in
SI. No.	Name	No. of Shares	% of Total Shares of the Company	% of Shares Pledged / encumbered to total Shares	No. of Shares	% of Total Shares of the Company	% of Shares Pledged / encumbered to total Shares	Shareholding during the year
1.	Smt. Nalina Ramalakshmi	6,76,190	34.27	-	6,76,190	34.27	_	-
2.	Shri N.R.K. Ramkumar Raja	70,480	3.57	_	72,660	3.68	-	0.11
3.	Shri P.R. Ramasubrahmaneya Rajha*	69,740	3.53	_	69,740	3.53	-	-
4.	Smt. Saradha Deepa	4,700	0.24	_	4,700	0.24	-	-
5.	Smt. R. Sudarsanam	4,680	0.24	_	4,680	0.24	-	-
6.	Shri P.R. Venketrama Raja	2,700	0.14	_	2,700	0.14	-	-
7.	M/s. Rajapalayam Mills Limited	2,000	0.10	_	2,000	0.10	-	-
8.	Smt. P.V. Srisandhya	1,700	0.09	-	1,700	0.09	-	-
9.	M/s. Sri Vishnu Shankar Mill Limited	1,100	0.06	-	1,100	0.06	_	-
10.	Smt. P.V. Nirmala	200	0.01	-	200	0.01	-	-
	TOTAL	8,33,490	42.25	-	8,35,670	42.36	-	0.11

* Demised on 11-05-2017

(iii) Change in Promoters' Shareholding

SI. No.	Shareholding		Increase /		Cumulative Shareholding during the year (01-04-2016 to 31-03-2017)		
	No. of Shares at the beginning (01-04-2016) / end of the year (31-03-2017)	% of total shares of the Company	Date	(Decrease) in shareholding	Reason	No. of Shares	% of total shares of the Company
1.	8,33,490	42.25	03.05.2016	1200	Purchase	8,34,690	42.30
2.			04.06.2016	980	Purchase	8,35,670	42.36
3.	8,35,670	42.36					



		Shareholding		-	Increase /		Cumulative Shareholding during the year (01-04-2016 to 31-03-2017)	
SI. No.	Name	No. of Shares at the beginning (01-04-2016) / end of the year (31-03-2017)	% of total shares of the Company	Date	Decrease in shareholding	Reason	No. of Shares	% of total shares of the Company
1.	Shri. Govindlal M Parikh	66,040	3.35	-	-	-	66,040	3.35
2.	Smt. Ramachandra Raja Chittammal	40,300	2.04	-	-	_	40,300	2.04
3.	Shri. V. Krishnamuthy	32,800	1.66	-	-	-	32,800	1.66
4.	Smt. Chinmay G Parikh	31,800	1.61	-	-	-	31,800	1.61
5.	Director of Handlooms & Textiles	26,400	1.34	-	-	-	26,400	1.34
6.	Smt. Sitalakshmi	21,240	1.08	-	-	-	21,240	1.08
7.	Shri. M.A.A. Annamalai	20,160	1.02	-	-	_	20,160	1.02
8.	Smt. Sandhya G Parikh	17,600	0.89	-	_	_	17,600	0.89
9.	Director of Industries & Commerce	16,880	0.86	_	_	_	16,880	0.86
10.	Smt. Sethulakshmi Jayaraman	15,720	0.80	-	_	_	15,720	0.80

(iv) Shareholding Pattern of top ten Shareholders (other than Directors and Promoters)



(v) Shareholding of Directors and Key Managerial Personnel

		Shareh	olding		Increase /		Cumulative Shareholding during the year (01-04-2016 to 31-03-2017)	
SI. No.	Name	No. of Shares at the beginning (01-04-2016) / end of the year (31-03-2017)	% of total shares of the Company	Date	Decrease in Shareholding	Reason	No. of Shares	% of total shares of the Company
1.	Shri P.R. Ramasubrahmaneya Rajha*	69,740	3.53	-	-	-	69,740	3.53
2.	Smt. Nalina Ramalakshmi	6,76,190	34.27	_	-	_	6,76,190	34.27
3.	Shri N.R.K. Ramkumar Raja	70,480	3.57	03.05.2016	1200	Purchase	71,680	3.63
				04.06.2016	980	Purchase	72,660	3.68
4.	Shri P.R. Venketrama Raja	2,700	0.14	-	_	_	2,700	0.14
5.	Shri N.K. Shrikantan Raja	5,960	0.30	_	_	_	5,960	0.30
6.	Shri P.J. Alaga Raja	5,880	0.30	_	-	_	5,880	0.30
7.	Shri P.J. Ramkumar Rajha	4,020	0.20	_	-	_	4,020	0.20

* Demised on 11-05-2017



V. INDEBTEDNESS

Indebtedness of the Company including interest outstanding/accrued but not due for payment

(Rs. in Lakhs)

Particulars	Secured Loans excluding Deposits	Unsecured Loans	Deposits	Total Indebtedness
Indebtedness at the Beginning of the financial year				
i) Principal Amount	18,320.63	2,981.10	_	21,301.73
ii) Interest due but not paid	_	_	-	_
iii) Interest accrued but not due	_	_	_	_
Total (i + ii + iii)	18,320.63	2,981.10	_	21,301.73
Change in Indebtedness during the financial year				
Addition	6,643.01	340.70	-	6,983.71
Reduction	3,803.03	_	-	3,803.03
Net Change	2,839.98	340.70	_	3,180.68
Indebtedness at the end of the financial year				
i) Principal Amount	21,160.61	3,321.80	_	24,482.41
ii) Interest due but not paid	_	_	_	_
iii) Interest accrued but not due	_	_	_	_
Total (i + ii + iii)	21,160.61	3,321.80	_	24,482.41



VI. REMUNERATION OF DIRECTORS AND KEY MANAGERIAL PERSONNEL

A. Remuneration to Managing Director, Whole-time Directors and / or Manager: (Rs. in Lakhs)

SI. No.	Particulars of Remuneration	Smt. Nalina Ramalakshmi, Managing Director	Shri N.R.K. Ramkumar Raja, Managing Director	Total Amount		
1	Gross salary					
	a) Salary as per provisions contained in Section 17(1) of the Income-tax Act, 1961	120.00	60.00	180.00		
	 b) Value of perquisites u/s 17(2) of the Income-tax Act, 1961 	_	_	_		
	 c) Profits in lieu of salary under Section17(3) of the Income-tax Act, 1961 	_	_	_		
2	Stock Option	_	-	-		
3	Sweat Equity	_	_	-		
4	Commission as % of profit	_	_	_		
5	Sitting fees	0.45	0.60	1.05		
6	Contribution to Provident Fund	14.40	0.22	14.62		
7	Contribution to Superannuation Trust Fund	1.50	1.50	3.00		
	Total (A)	136.35	62.32	198.67		
	Ceiling as per Act	Managing Director remuneration is fixed at 5% of r profits of the Company per Managing Director and case, no profits or inadequacy of profits, each Managi Director shall be paid the maximum remuneration per Section II, Part II of Schedule V of the Compani Act. 2013 which works out of Rs.120 Lakhs per annu which was revised by MCA with effect from 12-09-20 to Rs.240 Lakhs per annum. Even though the Managi Directors are eligible for a maximum remuneration Rs.240 lakhs per annum w.e.f 12-09-2016, the Compa is paying Rs.10 Lakhs per month to Smt. Nali Ramalakshmi and Rs.5 Lakhs per month to Shri N.R Ramkumar Raja as paid earlier, which will be revis				

B. REMUNERATION TO OTHER DIRECTORS:

1. Independent Directors

(Rs. in Lakhs)

whenever the situation demand but within the maximum

permissible remuneration of the Act.

			Name of	Directors		
SI. No.	Particulars of Remuneration	Shri P.J. Alaga Raja	Shri P.J. Ramkumar Rajha	Justice Shri P.P.S. Janardhana Raja	Shri V. Santhana Raman	Total Amount
1	Fee for attending board / committee meetings	1.00	0.70	0.65	0.65	3.00
2	Commission	-	_	_	_	-
3	Others (Please specify)	_	_	_	_	_
	Total B (1)	1.00	0.70	0.65	0.65	3.00





2. Other Non-Executive Directors

(Rs. in Lakhs)

			N	ame of Director	'S					
SI. No.	Particulars of Remuneration	Shri P.R. Ramasubrah- maneya Rajha	Shri P.R. Venketrama Raja	Shri N.K. Shrikantan Raja	Shri M. Sridharan	Shri S. Kanthimathi- nathan	Total Amount			
1	Fee for attending board/									
	Committee Meetings	0.85	0.30	1.15	0.45	0.45	3.20			
2	Commission	_	_	_	_	_	-			
3	Others	-	_	_	_	_	-			
	Total B (2)	0.85	0.30	1.15	0.45	0.45	3.20			
	Total B (1) + (2)				•		6.20			
	Total Managerial Remune	otal Managerial Remuneration (A+B)								

C. REMUNERATION TO KEY MANAGERIAL PERSONNEL OTHER THAN MD/ MANAGER/ WTD

(Rs. in Lakhs)

		Key Manager	ial Personnel	
SI. No.	Particulars of Remuneration	Shri P.R. Ramasubramanian, Chief Financial Officer	Shri A. Emarajan, Company Secretary	Total Amount
1	Gross salary			
	 Salary as per provisions contained in Section 17(1) of the Income-tax Act, 1961 	15.45	6.11	21.56
	b) Value of perquisites u/s 17(2) of the Income-tax Act, 1961	0.22	_	0.22
	 Profits in lieu of salary under Section 17(3) of the Income-tax Act, 1961 	_	_	_
2	Stock Option	_	_	_
3	Sweat Equity	-	_	_
4	Commission			
	- as % of profit	-	_	-
	- Others, specify	_		_
5	Others, please specify	_	_	
	Total	15.67	6.11	21.78



VII. PENALTIES / PUNISHMENT / COMPOUNDING OF OFFENCES:

Туре	Section of the Companies Act	Brief Description	Details of Penalty / Punishment / Compounding fees imposed	Authority (RD/NCLT / COURT)	Appeal made, if any (give Details)	
A.COMPANY						
Penalty						
Punishment			None			
Compounding						
B. DIRECTORS						
Penalty						
Punishment			None			
Compounding						
C.OTHER OFFICERS IN DEFAULT						
Penalty	None					
Punishment						
Compounding						

On behalf of the Board of Directors, For THE RAMARAJU SURGICAL COTTON MILLS LIMITED,

Rajapalaiyam, 04th June, 2017.

P.R. VENKETRAMA RAJA CHAIRMAN



DISCLOSURE RELATING TO REMUNERATION AS PER RULE 5(2) AND (3) OF THE COMPANIES (APPOINTMENT AND REMUNERATION OF MANAGERIAL PERSONNEL) RULES, 2014

Employed throughout the financial year 2016-17 and was in receipt of remuneration in the aggregate of not less than Rs.102 Lakhs.

S N	6. 0.	Name of Employee	Age (Years)	Designation	Remuneration Paid / Payable (Rs. in Lakhs)	Qualification and Experience (Years)	Date of Commencement of Employment	Last Employment
	1	Smt. Nalina Ramalakshmi	54	Managing Director	136.35	B.Sc., M.S.C.S., and 14 years	02.07.2003	-

NOTE: 1. The Managing Director's employment is contractual.

- 2. Remuneration includes Salary, Company's contribution to Provident Fund and Superannuation Fund but does not include Provision for Gratuity and Leave Encashment.
- 3. The Managing Director is related to Shri P.R. Venketrama Raja, Chairman and Shri N.R.K. Ramkumar Raja, Managing Director.

On behalf of the Board of Directors, For THE RAMARAJU SURGICAL COTTON MILLS LIMITED,

Rajapalaiyam, 04th June, 2017. P.R. VENKETRAMA RAJA CHAIRMAN

INDEPENDENT AUDITORS' REPORT

To the Members of M/s. The Ramaraju Surgical Cotton Mills Limited

Report on the Separate Ind AS Financial Statements

We have audited the accompanying Separate Ind AS financial statements of The Ramaraju Surgical Cotton Mills Limited ('the Company'), which comprise the balance sheet as at 31st March 2017, the statement of profit and loss (including other comprehensive income), the statement of cash flows and the statement of changes in equity for the year then ended and a summary of the significant accounting policies and other explanatory information (herein after referred to as "Separate Ind AS financial statements").

Management's Responsibility for the Separate Financial Statements

The Company's Board of Directors is responsible for the matters stated in Section 134(5) of the Companies Act, 2013 ("the Act") with respect to the preparation of these Separate Ind AS financial statements that give a true and fair view of the financial position, financial performance including other comprehensive income, cash flows and changes in equity of the Company in accordance with the accounting principles generally accepted in India, including the Indian Accounting Standards (Ind AS) prescribed under Section 133 of the Act read with relevant rules issued thereunder.

This responsibility also includes maintenance of adequate accounting records in accordance with the provisions of the Act for safeguarding the assets of the Company and for preventing and detecting frauds and other irregularities; selection and application of appropriate accounting policies; making judgments and estimates that are reasonable and prudent; and design, implementation and maintenance of adequate internal financial controls, that were operating effectively for ensuring the accuracy and completeness of the accounting records, relevant to the preparation and presentation of the Separate Ind AS financial statements that give a true and fair view and are free from material misstatement, whether due to fraud or error.

Auditor's Responsibility

Our responsibility is to express an opinion on these Separate Ind AS financial statements based on our audit.

We have taken into account the provisions of the Act, the accounting and auditing standards and matters which are required to be included in the audit report under the provisions of the Act and the Rules made thereunder.

We conducted our audit in accordance with the Standards on Auditing specified under Section 143(10) of the Act. Those standards require that we comply with ethical requirements and plan and perform the audit to obtain reasonable assurance about whether the Separate Ind AS financial statements are free from material misstatement.

An audit involves performing procedures to obtain audit evidence about the amounts and the disclosures in the Separate Ind AS financial statements. The procedures selected depend on the auditor's

AUDITORS' REPORT TO SHAREHOLDERS



judgment, including the assessment of the risks of material misstatement of the Separate Ind AS financial statements, whether due to fraud or error. In making those risk assessments, the auditor considers internal financial control relevant to the Company's preparation of the Separate Ind AS financial statements that give a true and fair view in order to design audit procedures that are appropriate in the circumstances. An audit also includes evaluating the appropriateness of the accounting policies used and the reasonableness of the accounting estimates made by the Company's Directors, as well as evaluating the overall presentation of the Separate Ind AS financial statements.

We believe that the audit evidence we have obtained is sufficient and appropriate to provide a basis for our audit opinion on the Separate Ind AS financial statements.

Opinion

In our opinion and to the best of our information and according to the explanations given to us, the aforesaid Separate Ind AS financial statements give the information required by the Act in the manner so required and give a true and fair view in conformity with the accounting principles generally accepted in India including the Ind AS, of the financial position of the Company as at 31st March, 2017, and its financial performance including other comprehensive income, its cash flows and the changes in equity for the year ended on that date.

Report on Other Legal and Regulatory Requirements

- 1. As required by the Companies (Auditor's Report) Order, 2016 ("the Order") issued by the Central Government of India in terms of Section 143(11) of the Act, we give in the Annexure A, a statement on the matters specified in the paragraph 3 and 4 of the order.
- 2. As required by Section 143(3) of the Act, we report that:
 - (a) we have sought and obtained all the information and explanations which to the best of our knowledge and belief were necessary for the purposes of our audit.
 - (b) in our opinion proper books of account as required by law have been kept by the Company so far as it appears from our examination of those books;
 - (c) the balance sheet, the statement of profit and loss, the statement of cash flows and the statement of changes in equity dealt with by this Report are in agreement with the books of account;
 - (d) in our opinion, the aforesaid Separate Ind AS financial statements comply with the Accounting Standards specified under Section 133 of the Act read with relevant rule issued thereunder;
 - (e) on the basis of the written representations received from the Directors as on 31st March, 2017 taken on record by the Board of Directors, none of the Directors is disqualified as on 31st March, 2017 from being appointed as a Director in terms of Section 164 (2) of the Act;

- (f) with respect to the adequacy of the internal financial controls over financial reporting of the Company and the operating effectiveness of such controls, refer to our separate report in "Annexure B"; and
- (g) with respect to the other matters to be included in the Auditor's Report in accordance with Rule 11 of the Companies (Audit and Auditors) Rules, 2014, in our opinion and to the best of our information and according to the explanations given to us:
 - the Company has disclosed the impact of pending litigations on its financial position in its Separate Ind AS financial statements - Refer Note No.39 (iii) to the Separate Ind AS financial statements;
 - ii. the Company did not have any long-term contracts including derivative contracts for which there were any material forseeable losses;
 - iii. there was no requirement for transfer of unclaimed dividend amounts to Investor Education anf Protection Fund since the Company has not declared any Dividend during the year 2008-09; and
 - iv. the Company has provided requisite disclosures in its Separate Ind AS financial statements as to holdings as well as dealings in Specified Bank Notes during the period from 8th November, 2016 to 30th December, 2016 and these are in accordance with the books of accounts maintained by the Company. Refer Note No.48 to the Separate Ind AS financial statements.

For M.S. JAGANNATHAN & N. KRISHNASWAMI Chartered Accountants Firm Registration No. 001208S

Rajapalaiyam, 25th May, 2017. K. SRINIVASAN Partner Membership No. 021510



"ANNEXURE - A" THE INDEPENDENCE AUDITORS' REPORT - 31st MARCH, 2017

(Referred to Paragraph 1 under the heading of - "Report on other Legal and Regulatory Requirements" of our report of even date)

- (i) (a) The Company has maintained proper records showing full particulars, including quantitative details and situation of fixed assets.
 - (b) The Company has a regular programme of physical verification of its fixed assets by which fixed assets are verified in a phased manner over a period of three years. In accordance with this programme, certain fixed assets were verified during the year and no material discrepancies were noticed on such verification. In our opinion, this periodicity of physical verification is reasonable having regard to the size of the Company and nature of its assets.
 - (c) According to the information and explanations given to us on the basis of our examination of the records of the Company, the title deeds of immovable properties are held in the name of the Company.
- (ii) The inventories, except goods in transit, have been physically verified by the management at reasonable intervals during the year. In our opinion, the frequency of such verification is reasonable. In respect of inventories lying with third parties, these have substantially been confirmed by them. The discrepancies noticed on verification between the physical stocks and book records were not material.
- (iii) The Company has not granted loans to body corporate covered in the register maintained under Section 189 of the Companies Act, 2013.
- (iv) In our opinion and according to the information and explanations given to us, the Company has complied with the provisions of Section 185 and 186 of the Act, with respect to the investments and has not given guarantee for loan taken by others from banks or financial institution.
- (v) The Company has not accepted any deposits within the meaning of Section 73 to 76 of the Act and Companies (Acceptance of Deposits) Rules 2014 from the public during the year.
- (vi) The Central Government under sub-section (1) of Section 148 of the Companies Act, 2013 has specified maintenance of cost records for the Company and such accounts and records have been made and maintained by the Company.

AUDITORS' REPORT TO SHAREHOLDERS

(vii) According to the information and explanations given to us and on the basis of our examination of the records of the Company, the Company is regular in depositing statutory dues including provident fund, employees' state insurance, income tax, sales tax, service tax, duty of customs, duty of excise, value added tax, cess and any other statutory dues with the appropriate authorities.

According to the information and explanations given to us, no amounts payable in respect of provident fund, income tax, sales tax, service tax, duty of customs, duty of excise, value added tax, cess and other statutory dues were in arrears as at 31st March, 2017 for a period of more than six months from the date they become payable.

- (viii) The Company has not defaulted in repayment of loans or borrowing to financial institutions or bank. The Company did not have any loans or borrowings from the government or borrowings by way of debentures.
- (ix) The Company has not raised any money by way of initial public offer (including debt instruments). The money raised by way of Term Loans were applied for the purposes for which they were raised.
- (x) According to the information and explanations given to us, no material fraud by the Company or on the Company by its officers or employees has been noticed or reported during the course of our audit.
- (xi) According to the information and explanations given to us, and based on our examination of the records of the Company, the Company has paid / provided for managerial remuneration in accordance with the requisite approvals mandated by the provisions of Section 197 read with Schedule V to the Act.
- (xii) In our opinion and according to the information and explanations given to us, the Company is not a Nidhi Company. Accordingly, paragraph 3(xii) of the Order is not applicable to the Company.
- (xiii) According to information and explanations given to us and based on our examination of the records of the Company, transactions with related parties are in compliance with Sections 177 and 188 of the Act where applicable. The details of such related party transactions have been disclosed in the Separate Ind AS financial statements as required by the applicable accounting standards.

AUDITORS' REPORT TO SHAREHOLDERS

- (xiv) According to the information and explanations given to us and based on our examination of the records of the Company, the Company has not made any preferential allotment or private placement of shares or fully or partly convertible debentures during the year.
- (xv) According to the information and explanations given to us and based on our examination of the records of the Company, the Company has not entered into non-cash transactions with Directors or persons connected with him. Accordingly, paragraph 3(xv) of the Order is not applicable to the Company.
- (xvi) The Company is not required to be registered under Section 45-IA of the Reserve Bank of India Act, 1934. Accordingly, the provisions of Clause 3(xvi) of the Order are not applicable to the Company.

For M.S. JAGANNATHAN & N. KRISHNASWAMI Chartered Accountants Firm Registration No. 001208S

Rajapalaiyam, 25th May, 2017.

K. SRINIVASAN Partner Membership No. 021510



"Annexure B" to the Independent Auditor's Report of even date on the Financial Statements of The Ramaraju Surgical Cotton Mills Limited

Report on the Internal Financial Controls under Clause (i) of Sub-section 3 of Section 143 of the Companies Act, 2013 ("the Act")

We have audited the internal financial controls over financial reporting of The Ramaraju Surgical Cotton Mills Limited ("the Company") as of 31st March, 2017 in conjunction with our audit of the separate Ind AS financial statements of the Company for the year ended on that date.

Management's Responsibility for Internal Financial Controls

The Company's management is responsible for establishing and maintaining internal financial controls based on the internal control over financial reporting criteria established by the Company considering the essential components of internal control stated in the Guidance Note on Audit of Internal Financial Controls Over Financial Reporting issued by the Institute of Chartered Accountants of India (ICAI). These responsibilities include the design, implementation and maintenance of adequate internal financial controls that were operating effectively for ensuring the orderly and efficient conduct of its business, including adherence to Company's policies, the safeguarding of its assets, the prevention and detection of frauds and errors, the accuracy and completeness of the accounting records, and the timely preparation of reliable financial information, as required under the Companies Act, 2013.

Auditors' Responsibility

Our responsibility is to express an opinion on the Company's internal financial controls over financial reporting based on our audit. We conducted our audit in accordance with the Guidance Note on Audit of Internal Financial Controls Over Financial Reporting (the "Guidance Note") and the Standards on Auditing, issued by ICAI and deemed to be prescribed under Section 143(10) of the Companies Act, 2013, to the extent applicable to an audit of internal financial controls and, both applicable to an audit of Internal Financial Controls and, both issued by the Institute of Chartered Accountants of India. Those Standards and the Guidance Note require that we comply with ethical requirements and plan and perform the audit to obtain reasonable assurance about whether adequate internal financial controls over financial reporting was established and maintained and if such controls operated effectively in all material respects.

Our audit involves performing procedures to obtain audit evidence about the adequacy of the internal financial controls system over financial reporting and their operating effectiveness. Our audit of internal financial controls over financial reporting included obtaining an understanding of internal financial controls over financial reporting, assessing the risk that a material weakness exists, and testing and evaluating the design and operating effectiveness of internal control based on the assessed risk. The procedures selected depend on the auditor's judgement, including the assessment of the risks of material misstatement of the separate Ind AS financial statements, whether due to fraud or error.

We believe that the audit evidence we have obtained is sufficient and appropriate to provide a basis for our audit opinion on the Company's internal financial controls system over financial reporting.



Meaning of Internal Financial Controls Over Financial Reporting

A Company's internal financial control over financial reporting is a process designed to provide reasonable assurance regarding the reliability of financial reporting and the preparation of financial statements for external purposes in accordance with generally accepted accounting principles. A Company's internal financial control over financial reporting includes those policies and procedures that (1) pertain to the maintenance of records that, in reasonable detail, accurately and fairly reflect the transactions and dispositions of the assets of the company; (2) provide reasonable assurance that transactions are recorded as necessary to permit preparation of financial statements in accordance with generally accepted accounting principles, and that receipts and expenditures of the company are being made only in accordance with authorisations of management and directors of the company; and (3) provide reasonable assurance regarding prevention or timely detection of unauthorised acquisition, use, or disposition of the Company's assets that could have a material effect on the financial statements.

Inherent Limitations of Internal Financial Controls over Financial Reporting

Because of the inherent limitations of internal financial controls over financial reporting, including the possibility of collusion or improper management override of controls, material misstatements due to error or fraud may occur and not be detected. Also, projections of any evaluation of the internal financial controls over financial reporting to future periods are subject to the risk that the internal financial control over financial reporting may become inadequate because of changes in conditions, or that the degree of compliance with the policies or procedures may deteriorate.

Opinion

In our opinion, and to the best of our information and according to the explanations given to us, the Company has, in all material respects, an adequate internal financial controls system over financial reporting and such internal financial controls over financial reporting were operating effectively as at March 31, 2017 based on the internal control over financial reporting criteria established by the Company considering the essential components of internal control stated in the Guidance Note on Audit of Internal Financial Controls Over Financial Reporting issued by the Institute of Chartered Accountants of India.

For M.S. JAGANNATHAN & N. KRISHNASWAMI Chartered Accountants Firm Registration No. 001208S

> K. SRINIVASAN Partner Membership No. 021510

Rajapalaiyam, 25th May, 2017.



SEPERATE BALANCE SHEET AS AT 31st MARCH 2017

			Note No.	As 31-03-		As : 31-03-2		(Rs. As 01-04-2	
ī	ASS	SETS							
	(1)	Non-Current Assets Property, Plant & Equipments Capital Work-in-progress	6	21,320.34 6.88		16,581.33 1,470.62		17,748.62 6.88	
		Intangible Assets Investment Property	6 7	10.53 6.54		8.90 6.73		9.99 6.91	
		Investments in Associates Financial Assets	8	1,104.69		1,105.84		1,121.67	
		Other Investments	8	0.55		0.55		_	
		Loans	9	10.00		10.00		10.00	
		Other Financial Assets	10	402.96		308.25		160.88	
		Other Non-Current Assets	11	0.95	22,869.44	4.04	19,497.06	4.04	19,069.79
	(2)	Current Assets Inventories Financial Assets	12	9,895.07		6,121.92		5,099.03	
		Trade Receivables	13	1,923.67		1,647.87		2,997.79	
		Cash and Cash Equivalants	14	357.27		281.46		160.34	
		Other Financial Asset	15	127.62		459.71		420.99	
		Current Tax Asset		-		60.55		60.55	
		Other Current Assets	16	1,140.44	13,444.07	3,512.95	12,084.46	718.57	9,457.27
	тот	AL ASSETS			36,313.51	-	31,581.52	-	28,527.06
II	EQI (1)					_			
		Equity Share Capital	17	197.33		197.33		197.33	
		Other Equity	18	7,017.51	7 044 04	6,590.20	6 707 50	5,759.79	E 0E7 40
	(2)	Total Equity Liabilities			7,214.84		6,787.53		5,957.12
	(∠)	Non-current Liabilities Financial Liabilities							
		Borrowings	19	8,036.09		10,485.42		7,281.07	
		Provisions	20	144.53		148.31		393.03	
		Deferred Income	21	53.40		56.74		49.66	
		Deferred Tax Liabilities (Net)	22	1,443.56	9,677.58	1,270.41	11,960.88	1,220.19	8,943.95
	(3)	Current Liabilities Financial Liabilities							
		Borrowings	23	13,870.43		7,826.64		9,291.63	
		Trade Payables	24	1,677.47		696.11		544.29	
		Other Financial Liabilities Provisions	25 26	3,481.10 308.33		3,801.22 284.41		3,617.14 53.35	
		Liabilities for Current Tax	20	83.76	19,421.09		12,833.11		13,625.99
		TOTAL EQUITY AND LIABILITIES			36,313.51	_	31,581.52		28,527.06
		accompanying notes to the financial	5 statements			=	01,001.02	=	20,021.00
	•	our report annexed							
		. JAGANNATHAN & N. KRISHNASWAMI ed Accountants			amkumar f	RA.IA	NK SH	IRIKANTAN	RA.IA
		gistration No. 001208S			NG DIRECT		DIREC		
		IVASAN						-	
Pa	rtner								
		ship No. 021510		PR RAM	IASUBRAMA		Α ΕΜΔ	RAJAN	
Ra	japala	aiyam			NANCIAL O			NY SECRE	TARY
25	" May	y, 2017							

STATEMENT OF SEPARATE PROFIT AND LOSS FOR THE YEAR ENDED 31ST MARCH 2017



				(Rs. in Lakhs)
		Note Fo No.	or the year ended 31-03-2017	For the year ended 31-03-2016
	REVENUE			
I	Revenue from Operations	27	24,119.76	23,799.25
II	Finance Income	28	299.41	223.47
	Other Income	29	12.26	766.06
IV	Total Revenue (I + II + III)		24,431.43	24,788.78
	EXPENSES			
	Cost of Materials Consumed	30	11,966.07	11,050.58
	Trade Purchases		749.01	1,707.00
	Changes in Inventories of Finished Goods			(1170.10)
	and Work-in-progress	31	(966.94)	(1176.13)
	Excise Duty		223.36	239.80
	Employee Benefit Expenses	32	2,731.70	2,463.81
	Finance Costs	33	1,725.42	1,765.99
	Depreciation and Amortisation Expenses	34	1,434.31	1,484.04
	Others Expenses	35	5,831.85	5,946.68
V	Total Expenses		23,694.78	23,481.77
VI	Profit / (Loss) Before Tax (IV - V)		736.65	1,307.01
VII	Income Tax Expenses / (Savings) Current Tax - MAT		147.34	239.60
	Income Tax related to Earlier Years		147.34	89.50
	Deferred Tax		323.35	201.02
	MAT Credit Entitlement for the Earlier Years With	drawn	525.55	92.49
	MAT Credit Entitlement	uldwii	_ (150.20)	(234.54)
	MAI Cledit Entitiement		320.49	388.07
VIII	Profit After Tax (VI - VII)		416.16	918.94
IX	Other Comprehensive Income		410.10	310.34
	Item that will not be reclassified subsequently	to Profit and Loss:		
	Acutuaral Gain / (Loss) on defined benefit obligat		14.02	(24.83)
	Income Tax (Expenses) / Savings		(2.86)	5.06
	Other Comprehensive Income / (Loss) for the	year, net of tax	11.16	(19.77)
Х	Total Comprehensive Income for the year, net		427.32	899.17
XI	Earnings per Equity Share of Rs. 10/- each		21.66	45.57
	(Basic & Diluted) (in Rupees) [Refer to Note No.4	41]		
	Significant Accounting Policies	5		
	See accompanying notes to the financial stateme	ents.		
As p	er our report annexed			
	1.S. JAGANNATHAN & N. KRISHNASWAMI			
	tered Accountants	N.R.K. RAMKUMAR F	RAJA N.K. S	SHRIKANTAN RAJA
Firm	Registration No. 001208S	MANAGING DIRECT	OR DIRE	CTOR
	RINIVASAN			
Partr				
	bership No. 021510	P.R. RAMASUBRAMA	NIAN A. EM	ARAJAN
	palaiyam May 2017	CHIEF FINANCIAL O	FFICER COMF	PANY SECRETARY
25 ^{u1}	Мау, 2017			



SEPARATE CASH FLOW STATEMENT FOR THE YEAR ENDED 31ST MARCH, 2017

		(Rs	. in Lakhs)
		2016-17	2015-16
A. Cash Flow from Operating Activities			
Profit before Tax		736.65	1,307.01
Adjustments for :			
Depreciation & Amortisation		1,434.31	1,484.04
Interest Paid		1,725.42	1,765.99
Interest Received		(160.45)	(157.87)
Dividend Received		-	(180.68)
Profit / Loss on Sale of Assets		10.64	(558.19)
Operating Profit before Working Capital Changes		3,746.57	3,660.30
Adjustments for :			
Gratuity and Government Grants		10.68	(17.75)
Trade Receivables		(275.80)	1,349.92
Loans and Advances		2,607.78	(2,980.61)
Inventories		(3,773.15)	(1,022.89)
Trade Payables & Current Liabilities		529.67	(181.65)
Cash Generated from Operations		2,845.75	807.32
Income Tax Refund Received		60.55	_
Income Tax Paid		(140.98)	(123.80)
Net Cash generated from Operating Activities	Α	2,765.32	683.52
B. Cash Flow from Investing Activities			
Purchase of Fixed Assets (including Capital Work-in-Progress)		(4,734.54)	(1,817.92)
Investment in Shares		() · · · /	(0.55)
Sale of Investment		1.15	572.55
Proceeds from Sale of Assets / Investment Property		12.88	14.89
Interest Received			
		160.45	157.87
Dividend Received	_	-	180.68
Net Cash from / (used) in Investing Activities	В	(4,560.06)	(892.48)

SEPARATE CASH FLOW STATEMENT FOR THE YEAR ENDED 31st MARCH, 2017



			(Rs	s. in Lakhs)
			2016-17	2015-16
C. Cash Flow from Financing Activities				
Proceeds from Long Term Borrowings			937.83	6,168.59
Repayment of Long Term Loan			(3,803.03)	(2,659.92)
Proceeds / (Repayment) of Short Term Bo	orrowings (Net)		6,459.66	(1,464.99)
Payment of Dividend and Tax thereon			-	52.25
Interest Paid			(1,725.42)	(1,765.99)
Net cash used in Financing Activities		С	1,869.04	329.94
Net Increase in Cash and Cash Equivale	Net Increase in Cash and Cash Equivalent		74.30	120.98
Opening balance of Cash and Cash Equivalents [Refer to Note No. 14]		D	271.03	150.05
Closing balance of Cash and Cash Equiv [Refer to Note No. 14]	valents	Е	345.33	271.03
Net Increase in Cash and Cash Equivale	nt	(E-D)	74.30	120.98
Earmarked balances with Banks (*)		F	11.94	10.43
Closing Cash and Bank Balances [Refer to Note No. 14]		(E+F)	357.27	281.46
See accompanying notes to the financial	statements			
As per our report annexed For M.S. JAGANNATHAN & N. KRISHNASWAMI Chartered Accountants N.R.K. RAMKUMAI Firm Registration No. 001208S MANAGING DIREC K. SRINIVASAN Partner Mambarakin No. 021E10		OR	N.K. SHRIKAN DIRECTOR	
Rajapalaiyam 25 th May, 2017			a. Emarajan Company se	

51



STATEMENT OF CHANGES IN EQUITY FOR THE YEAR ENDED 31ST MARCH, 2017

Α.	Equity Share Capital	(Rs. in Lakhs)
	Balance as at 01-04-2015	197.33
	Changes in Equity Share Capital during the year 2015-16	-
	Balance as at 31-03-2016	197.33
	Changes in Equity Share Capital during the year 2016-17	-
	Balance as at 31-03-2017	197.33

B. Other Equity

	Res	erves and Surplu	S	Items of OCI	
Particulars	Capital Reserve	General Reserve	Retained Earnings	Re-measurements of Defined Benefit Obligations	Total Other Equity
Other Equity as at 1 st April, 2015	17.63	5,558.78	183.38	-	5,759.79
Add: Profit for the financial year 2015-16	-	-	918.94	-	918.94
Add: Other Comprehensive Income	-	-	-	(19.77)	(19.77)
Total Comprehensive Income	-	-	1,102.32	(19.77)	6,658.96
Less : Residual value of components / Assets whose remaining useful life is nil, net of Deferred Tax	_	(16.53)	_	_	(16.53)
Less: Cash Dividend	-	-	(43.40)	-	(43.40)
Less: Dividend Distribution Tax on Cash Dividend	-	_	(8.83)	_	(8.83)
Less: Transfer to Retained Earnings	-	_	-	19.77	19.77
Add: Transfer from OCI	-	_	(19.77)	-	(19.77)
Less: Transfer to General Reserve	-	-	(900.00)	-	(900.00)
Add: Transfer from Retained Earnings	-	900.00	-	-	900.00
Other Equity as at 31 st March, 2016	17.63	6,442.25	130.32	-	6,590.20
Add: Profit for the financial year 2016-17	-	_	416.16	-	416.16
Add: Other Comprehensive Income	-	-	-	11.15	11.15
Total Comprehensive Income	-	-	548.48	11.15	7,017.51
Less: Transfer to Retained Earnings	-	_	_	(11.15)	(11.15)
Add: Transfer from OCI	-	_	11.15	-	11.15
Less: Transfer to General Reserve	-	-	(400.00)	-	(400.00)
Add: Transfer from Retained Earnings	_	400.00		-	400.00
Other Equity as at 31 st March, 2017	17.63	6,842.25	157.63	-	7,017.51

1. Corporate Information

The Ramaraju Surgical Cotton Mills Limited is a Public Limited Company domiciled and headquartered in India and incorporated under the provisions of Companies Act. The Registered office of the Company is located at The Ramaraju Surgical Cotton Mills Premises, P.A.C. Ramasamy Raja Salai, Rajapalayam - 626 117, Tamil Nadu, India.

The Company is principally engaged in manufacture of Surgical Dressings, Yarn and Grey Fabrics. The Company is also engaged in generation of electricity from its windmills for its captive consumption.

The financial statements of the Company for the year ended 31-03-2017 were approved and adopted by Board of Directors of the Company at their meeting held on 25-05-2017.

2. Basis of preparation and presentation of financial statements

- (i) The financial statements for the period upto 31-03-2016 were prepared in accordance with Accounting Standards notified under Section 133 of the Companies Act, 2013 read together with Rule 7 of the Companies (Accounts) Rules, 2014 (Previous GAAP). Pursuant to the mandatory requirement for adoption of Ind AS as notified by Ministry of Corporate Affairs (MCA), the Company has prepared its financial statements for the year ended 31-03-2017 in accordance with Indian Accounting Standards (Ind AS) notified under the Companies (Indian Accounting Standards) Rules 2015 as amended from time to time. The comparative figures in the financial statements with respect to the previous year have been restated in accordance with Ind AS requirements. While preparing these financials statements, the Company has first prepared its opening Balance Sheet as at 01-04-2015, the date of transition to Ind AS.
- (ii) The significant accounting policies used in preparing the financial statements are set out in Note No.5.
- (iii) An asset is classified as current when it is expected to be realised or intended to be sold or consumed in the normal operating cycle or held primarily for the purpose of trading or expected to be realised within 12 months after the reporting period or cash or cash equivalents unless restricted from being exchanged or used to settle a liability 12 months after the reporting period. All other assets are classified as non-current.
- (iv) A liability is classified as current when it is expected to be settled in normal operating cycle or held primarily for the purpose of trading or due for settlement within 12 months after the reporting period or there is no unconditional right to defer the settlement of the liability for at least 12 months after the reporting period. All other liabilities are classified as non-current.
- (v) The Company has considered its operating cycle as 12 months for the purpose of Current or Non-current classification of assets and liabilities.
- (vi) The financial statements are presented in Indian Rupees rounded to the nearest Lakhs with two decimals. The amount below the round off norm adopted by the Company is denoted as Rs.0.00 Lakhs.

3. First time adoption of Ind AS

The financial statements for the year ended 31-03-2017 are the first financial statements prepared in accordance with Ind AS. The reconciliation and description of the effect of transition from previous GAAP to Ind AS on Equity, Statement of Profit and Loss are provided in Note No. 47. The Balance Sheet as on the date of transition has been prepared in accordance with Ind AS 101 - First time adoption of Indian Accounting Standards (Ind AS). All applicable Ind AS



were applied consistently and retrospectively in preparation of the first Ind AS Financial Statements with certain mandatory exceptions and voluntary exemptions for the specific cases as provided under Ind AS 101.

Estimates

The estimates in accordance with Ind AS at the date of transition to Ind AS shall be consistent with estimates made for the same date in accordance with previous GAAP unless there is objective evidence that those estimates were in error.

The Company has not made any changes to estimates made in accordance with previous GAAP.

a) The mandatory exceptions for retrospective application as provided under Ind AS 101 that are applicable to the Company are as below:

Mandatory Exceptions under Ind AS 101	Applicability / Compliance
Derecognition of previously recognised financial as	ssets / financial liabilities
An entity shall apply the derecognition requirements in Ind AS 109 prospectively for transactions occurring on or after the date of transition to Ind AS.	The Company has applied the de-recognition requirements prospectively.
Hedge accounting	
At the date of transition to Ind AS, an entity shall measure all derivatives at fair value and eliminate all deferred losses and gains arising on derivatives that were reported in accordance with previous GAAP as if they were assets or liabilities.	hedging relationship that meets the qualifying criteria for Hedge
An entity shall not reflect in its opening Ind AS Balance Sheet a hedging relationship that does not qualify for hedge accounting in accordance with Ind AS 109.	
Classification and measurement of financial assets	
Classification and measurement of financial assets shall be made on the basis of the facts and circumstances that exist at the date of transition to Ind AS.	The Company has evaluated the facts and circumstances existing on the date of transition to Ind AS for the purpose of classification and measurement of financial assets and accordingly has classified and measured financial assets on the date of transition.
Impairment of Financial Assets	
Impairment requirements under Ind AS 109 should be applied retrospectively based on the reasonable and supportable information that is available on transition date without undue cost or effort.	

NOTES FORMING PART OF SEPARATE FINANCIAL STATEMENTS



b) The voluntary exemptions for retrospective application as provided under Ind AS 101 that are applicable to the Company are as below:

Voluntary Exemption under Ind AS 101	Applicability / Option exercised
Deemed Cost	
An entity may elect to measure an item of property, plant and equipment, investment property and intangible asset at the date of transition to Ind AS at its fair value and use that fair value as deemed cost at that date or may measure the items of property, plant and equipment, intangibles by applying Ind AS retrospectively or use the carrying amount under Previous GAAP on the date of transition as deemed cost.	deemed cost as at the date of
Investments in Subsidiary and Associates	
An entity is required to account for its investments in subsidiaries, joint ventures and associates either (a) at cost; or (b) in accordance with Ind AS 109. Such cost shall be cost as per Ind AS 27 or deemed cost. The deemed cost of such an investment shall be its fair value on the date of transition to Ind AS or Previous GAAP carrying amount at that date.	The Company has opted to measure its investment in associates as per the previous GAAP carrying amount as at the date of transition to Ind AS.
Designation of previously recognised financial inst	ruments
An entity may designate an investment in an equity instrument as at fair value through other comprehensive income (FVTOCI) in accordance with Ind AS 109 on the basis of facts and circumstances that exist at the date of transition to Ind AS.	The Company has designated all equity instruments in companies other than subsidiaries / associates at FVTOCI, based on the assessment made on the date of transition to Ind AS.

4. Basis of Measurement

The financial statements have been prepared on accrual basis under historical cost convention except for certain financial instruments (Refer Note 5.S - Accounting Policy for Financial Instruments) which are measured at fair value.

5. Significant Accounting Policies

A. Inventories

(i) Raw-materials, Stores & Spares, Fuel, Packing materials etc., are valued at cost, including the cost incurred in bringing the inventories to their present location and condition after providing for obsolescence and other losses or net realisable value whichever is lower. However, these items are considered to be realisable at cost, if the finished products, in which they will be used, are expected to be sold at or above cost.



- (ii) Process stock is valued at cost including the cost of conversion with systematic allocation of production and administration overheads, or net realisable value whichever is lower.
- (iii) Finished goods are valued at cost or net realisable value whichever is lower. Cost includes cost of conversion and other costs incurred in bringing the inventory to their present location and condition. Finished goods include stock-in-trade also which comprises cost of purchase and other cost incurred in bringing the inventories to the present location and condition.

Net realisable value is the estimated selling price in the ordinary course of business less estimated costs of completion and estimated costs necessary to make the sale.

B. Cash Flow Statement

- (i) Cash flows are presented using indirect method, whereby profit / (loss) before tax is adjusted for the effects of transactions of non-cash nature and any deferrals or accruals of past or future cash receipts or payments.
- (ii) Cash comprises cash on hand and demand deposits with banks. Cash equivalents are short-term balances with original maturity of 3 months or less, highly liquid investments that are readily convertible into cash.
- (iii) Bank borrowings are generally considered to be financing activities. However, where bank overdrafts which are repayable on demand form an integral part of the Company's cash management, bank overdrafts are included as a component of cash and cash equivalents for the purpose of Cash flow statement.

C. Dividend distribution to Equity Shareholders

Final dividend distribution to Shareholders is recognised in the period in which the dividends are approved by the Shareholders. Any interim dividend paid is recognised on approval by Board of Directors. Dividend together with applicable taxes is recognised directly in Equity.

D. Income Taxes

- (i) Current tax is the amount of tax payable on the taxable income for the year as determined in accordance with the applicable tax rates, the provisions of the Income Tax Act, 1961 and other applicable tax laws.
- (ii) Minimum Alternate Tax (MAT) paid in accordance with the tax laws, which gives future economic benefits in the form of adjustment to future tax liability, is recognised as an asset viz., MAT Credit Entitlement to the extent there is convincing evidence that the Company will pay normal Income tax and it is highly probable that future economic benefits associated with it will flow to the Company during the specified period. The Company reviews the "MAT Credit Entitlement" at each Balance Sheet date and writes down the carrying amount of the same to the extent there is no longer convincing evidence to the effect that the Company will pay normal Income tax during the specified period.
- (iii) Current tax assets and liabilities are offset, when the Company has legally enforceable right to set off the recognised amounts and intends to settle the asset and the liability on a net basis.
- (iv) Deferred tax is recognised using the balance sheet approach on temporary differences between the tax bases of assets and liabilities and their carrying amounts for financial reporting at the reporting date.

NOTES FORMING PART OF SEPARATE FINANCIAL STATEMENTS

- (v) Deferred tax assets and liabilities are measured at the tax rates that are expected to apply in the year where the asset is realised or the liability is settled, based on tax rates (and tax laws) that have been enacted or substantively enacted at the reporting date.
- (vi) Both current tax and deferred tax relating to items recognised outside the Profit or Loss is recognised either in "Other Comprehensive Income" or directly in "Equity" as the case may be.
- (vii) MAT Credit Entitlement, Deferred tax assets and liabilities are offset if such items relate to taxes on income levied by same governing tax laws and the Company has legally enforceable right for such set off.

E. Property, Plant and Equipments (PPE)

- (i) PPEs are stated at cost of acquisition or construction (net of CENVAT / VAT wherever applicable) less accumulated depreciation and impairment losses if any, except freehold land which is carried at cost. The cost comprises of purchase price, borrowing cost if capitalisation criteria are met and directly attributable cost of bringing the asset to its working condition for the intended use.
- (ii) The Company has opted to use previous GAAP carrying amount as Deemed cost as at the date of transition to Ind AS (i.e as on 01-04-2015).
- (iii) The Company identifies the significant parts of plant and equipment separately which are required to be replaced at intervals. Such parts are depreciated separately based on their specific useful lives. The cost of replacement of significant parts are capitalised and the carrying amount of replaced parts are de-recognised. When each major inspection/overhauling is performed, its cost is recognised in the carrying amount of the item of property, plant and equipment as a replacement if the recognition criteria are satisfied. Any remaining carrying amount of the cost of the previous inspection / overhauling (as distinct from physical parts) is de-recognised.
- (iv) Other expenses on fixed assets, including day-to-day repair and maintenance expenditure and cost of replacing parts that does not meet the capitalisation criteria in accordance with Ind AS 16 are charged to the Statement of Profit and Loss for the period during which such expenses are incurred.
- (v) The present value of the expected cost for the decommissioning of PPE after its use, if materially significant, is included in the cost of the respective asset when the recognition criteria are met.
- (vi) The Company believes that the useful lives of the significant parts of certain class of PPE on best estimate basis upon technical estimate, as detailed below, that are different from the useful lives prescribed under Part C of Schedule II of the Companies Act, 2013:

Type of Plant and Machinery	Useful life of such components ranging from
Textile Machineries / Equipment	10 to 25 Years
Wind Mills	22 to 30 Years
HFO & DG Sets	12 to 25 Years
Electrical Machineries	3 to 25 years

(viii) PPEs are eliminated from the financial statements on disposal or when no further benefit is expected from its use and disposal. Gains or losses arising from disposal, measured as the difference between the net disposal proceeds and the carrying amount of such assets, are recognised in the Statement of Profit and Loss.

- (ix) Depreciation is the systematic allocation of the depreciable amount of an asset over its useful life on a straight line method. The depreciable amount for assets is the cost of an asset, or other amount substituted for cost, less 5% being its residual value, except for process control systems whose residual value is considered as Nil.
- (x) Depreciation for PPE on additions is calculated on pro-rata basis from the date of such additions. For deletion / disposals, the depreciation is calculated on pro-rata basis up to the date on which such assets have been discarded / sold.
- (xi) The residual values, useful lives and methods of depreciation of property, plant and equipment are reviewed at each reporting date and adjusted prospectively, if appropriate.

F. Capital Work-in-progress

Capital work-in-progress includes cost of property, plant and equipment under installation, under development including related expenses and attributable interest as at the reporting date.

G. Leases

- (i) The determination of whether an arrangement is or contains a lease is based on the substance of the arrangement at the inception date whether fulfilment of arrangement is dependent on the use of a specific asset and the arrangement conveys a right to use the asset.
- (ii) The lease arrangements where the risks and rewards incidental to ownership of an asset substantially vests with the Lessor are recognised as operating lease. Operating lease receipts and payments are recognised in the Statement of Profit and Loss on straight line basis over the lease terms. The Company do not have any finance leases.

H. Revenue Recognition

(i) Revenue is recognised to the extent that it is probable that the economic benefits will flow to the Company and the revenue can be reliably measured.

The specific recognition criteria described below must also be met before revenue is recognised.

- (ii) Revenue from Operations
 - a) Sale of products

Revenue is recognised at the fair value of consideration received or receivable upon transfer of significant risks and rewards of ownership of goods which generally coincides with the delivery of goods. It comprises of invoice value of goods, after deducting discounts, volume rebates and applicable taxes on sale.

b) Power generated from Windmills

Power generated from windmills that are covered under wheeling & banking arrangement with TANGEDCO are consumed at Mills. The monetary values of such power generated that are captively consumed are not recognised as revenue.

The value of unadjusted units available if any, at the end of the financial year and sold to the Electricity Board at an agreed rate / Tariff rate are recognised and shown as Income from Wind Mills.

c) Income from Job Work

Income from job work is recognized on the proportion of work executed as per the contract / agreement.

- (iii) Other Income
 - a) Interest income is recognised using the Effective Interest Rate (EIR) method. EIR is the rate that exactly discounts the estimated future cash payments or receipts over the expected life of the financial instrument or a shorter period where appropriate, to the gross carrying amount of the financial asset.
 - b) Dividend income is recognised when the Company's right to receive dividend is established.
 - c) Rental income from operating lease on investment properties is recognised on a straight line basis over the term of the relevant lease, unless the escalation is in the nature of compensation for cost inflation.
 - d) Value of Carbon credits are recognised when the Company's right to receive the same is established.
 - e) Scrap sales is recognised at the fair value of consideration received or receivable upon transfer of significant risk and rewards. It comprises of invoice value of goods and after deducting applicable taxes on sale.
 - f) Government grants are recognised at fair value when there is reasonable assurance that the Company will comply with the conditions attaching to them and the grants will be received.

I. Employee Benefits

- (i) Short-term employee benefits viz., Salaries and Wages are recognized as an expense at the undiscounted amount in the Statement of Profit and Loss for the year in which the related service is rendered.
- (ii) Defined Contribution Plan viz., Contributions to Provident Fund and Superannuation Fund are recognized as an expense in the Statement of Profit and Loss for the year in which the employees have rendered services.
- (iii) The Company contributes monthly to Employees' Provident Fund & Employees' Pension Fund administered by the Employees' Provident Fund Organisation, Government of India, at 12% of employees' basic salary. The Company has no further obligations.
- (iv) The Company also contributes for superannuation a sum equivalent to 15% of the officer's eligible annual basic salary. Out of the said 15% contribution, a sum upto Rs.1.50 Lakhs per annum is remitted to The Ramaraju Surgical Cotton Mills Limited Officers' Superannuation Trust Fund administered by trustees and managed by LIC of India. The balance amount, if any, is paid as salary. There are no further obligations in respect of the above contribution plan.
- (v) The Company has its own Defined Benefit Plan viz., an approved Gratuity Fund. It is in the form of lump sum payments to vested employees on resignation, retirement, death while in employment or on termination of employment, for an amount equivalent to 15 days' basic salary for each completed year of service. Vesting occurs upon completion of five years of continuous service. The Company makes annual contributions to "The Ramaraju Surgical Cotton Mills Limited Employees' Gratuity Fund" administered

by trustees and managed by LIC of India, based on the Actuarial Valuation by an independent external actuary as at the Balance Sheet date using Projected Unit Credit method.

- (vi) The Company provides for expenses towards compensated absences provided to its employees. The expense is recognized at the present value of the amount payable determined based on an independent external actuarial valuation as at the Balance Sheet date, using Projected Unit Credit method.
- (vii) Re-measurement of net defined benefit asset / liability comprising of actuarial gains or losses arising from experience adjustments and changes in actuarial assumptions are charged / credited to 'Other Comprehensive Income' in the period in which they arise and immediately transferred to retained earnings. Other costs are accounted in the Statement of Profit and Loss.

J. Government Grants

- (i) Government grants are recognised at fair value on accrual basis where there is a reasonable assurance that the grant will be received and all the attached conditions are complied with.
- (ii) In case of revenue related grant, the income is recognised on a systematic basis over the period for which it is intended to compensate an expense and is disclosed under "Other operating revenue" or netted off against corresponding expenses wherever appropriate. Receivables of such grants are shown under "Other Financial Assets". Export benefits are accounted for in the year of exports based on eligibility and when there is no uncertainty in receiving the same. Receivables of such benefits are shown under "Other Financial Assets".
- (iii) In case of grant relates to an asset, it is recognised as income over the expected useful life of the related asset.
- (iv) Interest subsidy under Technology Up-gradation Fund Scheme (TUFS) is recognised on accrual basis and credited to the Interest and Finance cost.
- (v) Power Subsidy under Industrial Investment Promotion Policy of Andhra Pradesh is credited to the Power & Fuel cost.
- (vi) Other subsidies under Industrial Investment Promotion Policy of Andhra Pradesh are credited to Industrial Promotion Assistance under Note No. 29 "Other Income".

K. Foreign Currency Transactions

- (i) The financial statements are presented in Indian Rupees, which is also the Company's functional currency.
- (ii) All transactions in foreign currency are recorded on initial recognition at their functional currency exchange rates prevailing on that date.
- (iii) Monetary assets and liabilities in foreign currencies outstanding at the reporting date are translated to the functional currency at the exchange rates prevailing on the reporting date and the resultant gains or losses are recognised during the year in the Statement of Profit and Loss.
- (iv) Non-monetary items which are carried at historical cost denominated in foreign currency are reported using the exchange rates at the date of transaction.

L. Borrowing Costs

(i) Borrowing cost include interest computed using Effective Interest Rate method, amortisation of ancillary costs incurred and exchange differences arising from foreign currency borrowings to the extent they are regarded as an adjustment to the interest cost.

NOTES FORMING PART OF SEPARATE FINANCIAL STATEMENTS



(ii) Borrowing costs that are directly attributable to the acquisition, construction, production of a qualifying asset are capitalised as part of the cost of that asset which takes substantial period of time to get ready for its intended use. The Company determines the amount of borrowing cost eligible for capitalisation by applying capitalisation rate to the expenditure incurred on such cost. The capitalisation rate is determined based on the weighted average rate of borrowing cost applicable to the borrowings of the Company which are outstanding during the period, other than borrowings made specifically towards purchase of the qualifying asset. The amount of borrowing cost that the Company capitalises during the period does not exceed the amount of borrowing cost incurred during that period. All other borrowings cost are expensed in the period in which they occur.

M. Earnings Per Share

- (i) Earnings per share is calculated by dividing the Net profit after tax by the weighted average number of equity shares outstanding during the year.
- (ii) Where an item of income or expense which is otherwise required to be recognised in the Statement of Profit and Loss is debited or credited to Equity, the amount in respect thereof is suitably adjusted in Net profit for the purpose of computing Earnings per share.
- (iii) The Company do not have any potential equity shares.

N. Impairment of Non-Financial Assets

- (i) The carrying values of non-financial assets are reviewed for impairment at each Balance Sheet date, if there is any indication of impairment based on internal and external factors.
- (ii) Non-financial assets are treated as impaired when the carrying amount of such asset exceeds its recoverable value. After recognition of impairment loss, the depreciation / amortisation for the said assets is provided for remaining useful life based on the revised carrying amount, less its residual value if any, on straight line basis.
- (iii) An impairment loss is charged to the Statement of Profit and Loss in the year in which an asset is identified as impaired.
- (iv) An impairment loss is reversed when there is an indication that the impairment loss may no longer exist or may have decreased.

O. Provisions, Contingent Liabilities and Contingent Assets

- (i) Provisions involving substantial degree of estimation in measurement are recognised when there is a present obligation as a result of past events and it is probable that there will be an outflow of resources embodying economic benefits in respect of which a reliable estimate can be made.
- (ii) Provisions are discounted if the effect of the time value of money is material, using pre-tax rates that reflects the risks specific to the liability. When discounting is used, an increase in the provisions due to the passage of time is recognised as finance cost. These provisions are reviewed at each Balance Sheet date and adjusted to reflect the current best estimates.
- (iii) Insurance claims are accounted on the basis of claims admitted or expected to be admitted and to the extent that the amount recoverable can be measured reliably and it is reasonable to expect ultimate collection. Any subsequent change in the recoverability is provided for. Contingent Assets are neither recognised nor disclosed.



(iv) Contingent liability is a possible obligation that may arise from past events and its existence will be confirmed only by occurrence or non-occurrence of one or more uncertain future events not wholly within the control of the Company or it is not probable that an outflow of resources embodying economic benefits will be required to settle the obligation and the same are not recognised but disclosed in the financial statements.

P. Intangible Assets

- (i) The costs of computer software acquired and its subsequent improvements are capitalised. Internally generated software is not capitalized and the expenditure is recognized in the Statement of Profit and Loss in the year in which the expenditure is incurred.
- (ii) Intangible Assets are amortised over their estimated useful life on straight line method. The estimated useful lives of intangible assets are assessed by the internal technical team as given below:

Nature of Intangible Assets	Estimated useful life
Computer Software	6 years

- (iii) The intangible assets that are under development phase are carried at cost including related expenses and attributable interest, and are recognised as Intangible assets under development.
- (iv) The residual values, useful lives and methods of depreciation of intangible asset are reviewed at each reporting date and adjusted prospectively, if appropriate.

Q. Investment Properties

- (i) An investment in land or buildings both furnished and unfurnished, which are held for earning rentals or capital appreciation or both rather than for use in the production or supply of goods or services or for administrative purposes or sale in the ordinary course of business, are classified as investment properties.
- (ii) Investment properties are stated at cost, net of accumulated depreciation and impairment loss, if any except freehold land which is carried at cost.
- (iii) Depreciation on investment properties are calculated on straight-line method based on useful life of the significant components as detailed below:

Asset type	Useful life
Buildings under Investment properties	60 years

- (iv) Investment properties are eliminated from the financial statements on disposal or when no further benefit is expected from its use and disposal. Gains or losses arising from disposal, measured as the difference between the net disposal proceeds and the carrying amount of such investment properties, are recognised in the Statement of Profit and Loss.
- (v) The residual values, useful lives and methods of depreciation of investment properties are reviewed at each reporting date and adjusted prospectively, if appropriate.

R. Operating Segments

The Company has four operating / reportable segments viz. Textiles, Surgicals, Fabrics and power generation from Windmills.

The inter-segment transfers are recognized or the purpose of segment reporting as per the relevant accounting standard.

Costs are allocated to the respective segment based upon the actual incidence of respective cost. Unallocated items include general other income and expenses which are not allocated to any business segment.

S. Financial Instruments

- (i) A financial instrument is any contract that gives rise to a financial asset of one entity and a financial liability or equity instrument of another entity.
- (ii) Financial assets and liabilities are offset and the net amount is presented in the Balance Sheet when and only when the Company has a legal right to offset the recognised amounts and intends either to settle on a net basis or to realise the assets and settle the liabilities simultaneously.
- (iii) The Company initially determines the classification of financial assets and liabilities. After initial recognition, no re-classification is made for financial assets which are categorised as equity instruments at Fair Value through Other Comprehensive Income (FVTOCI) and financial assets / liabilities that are specifically designated as Fair Value through Profit or Loss (FVTPL). However, other financial assets are re-classifiable when there is a change in the business model of the Company. When the Company reclassifies the financial assets, such reclassifications are done prospectively from the first day of the immediately next reporting period. The Company does not restate any previously recognised gains, losses including impairment gains or losses or interest.

T. Financial Assets

- (i) Financial assets comprise of investments in equity, trade receivables, cash and cash equivalents and other financial assets.
- (ii) Depending on the business model (i.e) nature of transactions for managing those financial assets and its contractual cash flow characteristics, the financial assets are initially measured at fair value and subsequently measured and classified at:
 - a) Amortised cost; or
 - b) Fair Value through Other Comprehensive Income (FVTOCI); or
 - c) Fair Value through Profit or Loss (FVTPL)

Amortised cost represents carrying amount on initial recognition at fair value plus or minus transaction cost.

(iii) The Company has evaluated the facts and circumstances on date of transition to Ind AS for the purpose of classification and measurement of financial assets. Accordingly, financial assets are measured at FVTPL except for those financial assets whose contractual terms give rise to cash flows on specified dates that represents solely payments of principal and interest thereon, are measured as detailed below depending on the business model:

Classification	Business Model
Amortised cost	The objective of the Company is to hold and collect the contractual cash flows till maturity. In other words, the Company do not intend to sell the instrument before its contractual maturity to realise its fair value changes.
FVTOCI	The objective of the Company is to collect its contractual cash flows and selling financial assets.



NOTES FORMING PART OF SEPARATE FINANCIAL STATEMENTS

(iv) Investment in equity of associates are carried at cost (i.e) previous GAAP carrying amount as the date of transition to Ind AS. The Company has exercised an irrevocable option at time of initial recognition to measure the changes in fair value of other equity investments at FVTOCI. Accordingly, the Company classifies its financial assets for measurement as below:

Classification	Name of Financial Assets
Amortised cost	Trade receivables, Loans and advances to employees and related parties, deposits, IPA receivable, interest receivable, unbilled revenue and other advances recoverable in cash or kind.
FVTOCI	Equity investments in companies other than Associates as an option exercised at the time of initial recognition.
FVTPL	Forward exchange contracts.

- (v) Financial assets are derecognised (i.e) removed from the financial statements, when its contractual rights to the cash flows expire or upon transfer of the said assets. The Company also derecognises when it has an obligation to adjust the cash flows arising from the financial asset with third party and either upon transfer of:
 - a. significant risk and rewards of the financial asset, or
 - b. control of the financial asset

However, the Company continue to recognise the transferred financial asset and its associated liability to the extent of its continuing involvement, which are measured on the basis of retainment of its rights and obligations of financial asset. The Company has applied the de-recognition requirements prospectively.

- (vi) Upon derecognition of its financial asset or part thereof, the difference between the carrying amount measured at the date of recognition and the consideration received including any new asset obtained less any new liability assumed shall be recognised in the Statement of Profit and Loss.
- (vii) For impairment purposes, significant financial assets are tested on individual basis at each reporting date. Other financial assets are assessed collectively in groups that share similar credit risk characteristics. Accordingly, the impairment testing is done retrospectively on the following basis:

Name of Financial Asset	Impairment Testing Methodology
Trade Receivables	Expected Credit Loss (ECL) model is applied. The ECL over lifetime of the assets are estimated by using a provision matrix which is based on historical loss rates reflecting current conditions and forecasts of future economic conditions which are grouped on the basis of similar credit characteristics such as nature of industry, customer segment, past due status and other factors that are relevant to estimate the expected cash loss from these assets.
Other Financial Assets	When the credit risk has not increased significantly, 12 month ECL is used to provide for impairment loss. When there is significant change in credit risk since initial recognition, the impairment is measured based on probability of default over the life time. If, in a subsequent



Name of Financial Asset	Impairment Testing Methodology
	period, credit quality of the instrument improves such that there is no longer a significant increase in credit risk since initial recognition, then the entity reverts to recognising impairment loss allowance based on 12 month ECL.

U. Financial Liabilities

- (i) Financial liabilities comprise of Borrowings from Banks, Trade payables, Derivative financial instruments and other financial liabilities.
- (ii) The Company measures its financial liabilities as below:

Measurement Basis	Name of Financial Liabilities
Amortised Cost	Borrowings, Trade payables, Interest accrued, Unclaimed / Disputed dividends, Security deposits and other financial liabilities not for trading.
FVTPL	Foreign Exchange Forward Contracts being derivative contracts do not qualify for hedge accounting under Ind AS 109.

- (iii) Financial liabilities are derecognised when and only when it is extinguished (i.e) when the obligation specified in the contract is discharged or cancelled or expired.
- (iv) Upon de-recognition of its financial liabilities or part thereof, the difference between the carrying amount of a financial liability that has been extinguished or transferred to another party and the consideration paid including any non-cash assets transferred or liabilities assumed is recognised in the Statement of Profit and Loss.

V. Fair Value Measurement

- (i) Fair value is the price that would be received to sell an asset or paid to transfer a liability in an orderly transaction between market participants at the measurement date.
- (ii) The fair value of an asset or a liability is measured / disclosed using the assumptions that the market participants would use when pricing the asset or liability, assuming that the market participants act in the economic best interest.
- (iii) All assets and liabilities for which fair value is measured are disclosed in the financial statements are categorised within fair value hierarchy based on the lowest level input that is significant to the fair value measurement as a whole. The fair value hierarchy is described as below:
 - Level 1 : Unadjusted quoted prices in active markets for identical assets or liabilities
 - Level 2: Valuation techniques for which the lowest level inputs that are significant to the fair value measurement are directly or indirectly observable.
 - Level 3: Valuation techniques for which the lowest level inputs that are significant to the fair value measurement are unobservable.
- (iv) For assets and liabilities that are recognised in the Balance Sheet on a recurring basis,

the Company determines whether transfers have occurred between levels in the hierarchy by reassessing categorisation at the end of each reporting period (i.e) based on the lowest level input that is significant to the fair value measurement as a whole.

- (v) For the purpose of fair value disclosures, the company has determined the classes of assets and liabilities based on the nature, characteristics and risks of the assets or liabilities and the level of the fair value hierarchy as explained above.
- (vi) The basis for fair value determination for measurement and / or disclosure purposes is detailed below:

a) Investments in Equity

The fair value is determined by reference to their quoted prices at the reporting date. In the absence of the quoted price, the fair value of the equity is measured using generally accepted valuation techniques.

b) Forward Exchange Contracts

The fair value of forward exchange contracts is based on the quoted price if available; otherwise it is estimated by discounting the difference between contractual forward price and current forward price for the residual maturity of the contract using government bond rates.

W. Significant Estimates and Judgements

The preparation of the financial statements requires management to make judgements, estimates and assumptions that affect the reported amounts of revenues, expenses, assets and liabilities and the accompanying disclosures, and the disclosure of contingent liabilities. Actual results could vary from these estimates. The estimates and underlying assumptions are reviewed on an on-going basis. Revisions to accounting estimates are recognised in the period in which the estimate is revised if the revision effects only that period or in the period of the revision or future periods, if the revision affects both current and future years.

Accordingly, the management has applied the following estimates / assumptions / judgements in preparation and presentation of financial statements:

(i) Property, Plant and Equipment, Intangible Assets and Investment Properties

The residual values and estimated useful life of PPEs, Intangible Assets and Investment Properties are assessed by technical team duly reviewed by the management at each reporting date. Wherever the management believes that the assigned useful life and residual value are appropriate, such recommendations are accepted and adopted for computation of depreciation / amortisation. Also, management judgement is exercised for classifying the asset as investment properties or vice versa.

(ii) Current Taxes

Calculations of income taxes for the current period are done based on applicable tax laws and management's judgement by evaluating positions taken in tax returns and interpretations of relevant provisions of law.



(iii) Deferred Tax Asset (Including MAT Credit Entitlement)

Significant management judgement is exercised by reviewing the deferred tax assets at each reporting date to determine the amount of deferred tax assets that can be retained / recognised, based upon the likely timing and the level of future taxable profits together with future tax planning strategies.

(iv) Contingent Liabilities

Management judgement is exercised for estimating the possible outflow of resources, if any, in respect of contingencies / claims / litigations against the Company as it is not possible to predict the outcome of pending matters with accuracy.

(v) Impairment of Trade Receivables

The impairment for financial assets are done based on assumptions about risk of default and expected loss rates. The assumptions, selection of inputs for calculation of impairment are based on management judgement considering the past history, market conditions and forward looking estimates at the end of each reporting date.

(vi) Impairment of Non-Financial Assets (PPE/Intangible Assets/Investment Properties)

The impairment of non-financial assets is determined based on estimation of recoverable amount of such assets. The assumptions used in computing the recoverable amount are based on management judgement considering the timing of future cash flows, discount rates and the risks specific to the asset.

(vii) Defined Benefit Plans and Other Long Term Benefits

The cost of the defined benefit plan and other long term benefits, and the present value of such obligation are determined by the independent actuarial valuer. Management believes that the assumptions used by the actuary in determination of the discount rate, future salary increases, mortality rates and attrition rate are reasonable. Due to the complexities involved in the valuation and its long term nature, this obligation is highly sensitive to changes in these assumptions.

(viii) Fair Value Measurement of Financial Instruments

When the fair values of financial assets and financial liabilities could not be measured based on quoted prices in active markets, management uses valuation techniques including the Discounted Cash Flow (DCF) model, to determine its fair value. The inputs to these models are taken from observable markets where possible, but where this is not feasible, a degree of judgement is exercised in establishing fair values. Judgements include considerations of inputs such as liquidity risk, credit risk and volatility.

(ix) Interests in Other Entities

Significant management judgement is exercised in determining the interests in other entities. The management believes that wherever there is significant influence over certain companies belong to its group, such companies are treated as Associate Companies even though it holds less than 20% of the voting rights.



NOTE NO. 6

PROPERTY, PLANT AND EQUIPMENT

·											INS. III LUNIS
	Year		Gross Block	Block			Depreciation	siation		Net Block	llock
Particulars		As at the beginning of the year	Additions	Deductions	As at the end of the year	As at the beginning of the year	For the year (Note No. 34)	Deductions	As at the end of the year	As at the end of the year	As at beginning of the year
Tangible Assets				+	T		+				
Land	2016-17	548.45	•	0.00	548.44	•	•	•	•	548.44	548.45
	2015-16	548.45	•	•	548.45	•	•	•	•	548.45	548.45
Buildings	2016-17	4,310.28	1,550.42	•	5,860.70	1,425.11	149.28	•	1,574.39	4,286.31	2,885.17
	2015-16	4,279.42	30.86	•	4,310.28	1,256.28	168.83	•	1,425.11	2,885.17	3,023.14
Plant and Machinery	2016-17	23,651.79	4,261.19	48.15	27,864.83	11,471.12	1,048.34	26.50	12,492.96	15,371.87	12,180.67
	2015-16	23,533.49	256.38	138.08	23,651.79	10,564.03	1,011.38	124.84	11,471.12	12,180.67	12,969.46
Electrical Machinery	2016-17	2,137.34	307.08	•	2,444.42	1,295.13	208.07	•	1,503.20	941.22	842.21
	2015-16	2,117.53	19.81	•	2,137.34	1,008.97	281.43	•	1,295.13	842.21	1,108.56
Furniture & Office Equipments	2016-17	239.40	23.43	•	262.83	205.86	9.16	•	215.02	47.81	33.54
	2015-16	234.31	5.16	0.07	239.40	197.81	8.12	0.07	205.86	33.54	36.50
Vehicles	2016-17	194.62	53.94	19.61	228.95	103.32	18.69	17.75	104.26	124.69	91.30
	2015-16	153.21	41.97	0.56	194.62	90.70	13.00	0.38	103.32	91.30	62.51
Total - Tangible Assets	2016-17	31,081.88	6,196.06	67.76	37,210.17	14,500.54	1,433.54	44.25	15,889.83	21,320.34	16,581.33
	2015-16	30,866.41	354.18	138.71	31,081.88	13,117.79	1,482.76	125.29	14,500.54	16,581.33	17,748.62
Intangible Assets:											
Computer Software	2016-17	209.48	2.21	•	211.69	200.58	0.58	•	201.16	10.53	8.90
	2015-16	209.48			209.48	199.48	1.10		200.58	8.90	9.99

(a) The Company has opted to use previous GAAP carrying amount as deemed cost as at the date of transition to Ind AS (i.e. As on 1-4-2015). However, as per the FAQ issued by Accounting Standard Board of ICAI, the above information regarding gross block of assets, accumulated depreciation under Previous GAAP is an additional disclosure and the same is not considered for subsequent recognition and/or measurement purposes.

(b) No Borrowings cost have been capitalised for both current and previous year.

(c) All the fixed assets have been pledged by way of pari-passu first charge as security for long-term borrowings and second charge for short-term borrowings Note No. 19 & 23.



					(Rs . i	n Lakhs)
	3,	As at I-03-2017	3,	As at I-03-2016	0,	As at 1-04-2015
NOTE NO. 7		1-00-2017	0	1-00-2010	0	1-04-2010
INVESTMENT PROPERTY						
Building						
As at the beginning of the year		8.72		8.72		8.72
Less:						
Accumulated depreciation as at the beginning of the year	1.99		1.81		1.62	
Depreciation for the year	0.19		0.18		0.19	
Accumulated depreciation as at the end of the year		2.18		1.99		1.81
Total Investment Property		6.54		6.73		6.91
For investment property existing as on 1 st April 2015, i.e. the date of transition to Ind AS, the Company has used Indian GAAP carrying amount as deemed cost.						
Information regarding income and expenditure of Investment property						
Rental Income from Investment Properties						
Direct Operating Expenses		-		_		-
Profit arising from Investment Properties before Deprecition and indirect expenses		0.00		0.00		0.00
Less: Depreciation		0.19		0.18		0.19
Loss arising from Investment Properties before indirect expenses		0.19		0.18		0.19



NOTE NO. 8

(A) INVESTMENT IN ASSOCIATES					(Rs. in Lakhs)
			As at	As at	As at
Name of the Company	No. of Shares	Total face Value	31-03-2017 Cost	31-03-2016 Cost	01-04-2015 Cost
Investment in Equity Instruments	Sildles	Value	COST	0051	0031
1) Quoted					
The Ramco Cements Limited	36,24,000	36.24	19.86	19.86	19.86
Ramco Industries Limited	1,35,880	1.36	0.53	0.53	0.53
Rajapalayam Mills Limited	135,200	13.52	12.98	12.98	28.81
Ramco Systems Limited	12,739	1.27	12.15	12.15	12.15
Sub-Total (1)			45.52	45.52	61.35
2) Unquoted					
Sri Harini Textiles Limited	14,90,000	149.00	149.00	149.00	149.00
Sri Vishnu Shankar Mill Limited	11,200	1.12	1.68	1.68	1.68
Ontime Industrial Services Limited	26,300	2.63	2.63	2.63	2.63
Ramco Windfarms Limited	5,85,000	5.85	5.85	7.00	7.00
Sri Harini Media limited	60,00,500	60.01	60.01	60.01	60.01
Sub-Total (2)			219.17	220.32	220.32
Investment in Preference Shares	s, Non Trade				
Sri Harini Media limited -					
9% Non Convertible Redeemable Preference shares	84,00,000	840.00	840.00	840.00	840.00
Aggregate Value of Total Investme	nt		1,104.69	1,105.84	1,121.67
			.,	.,	.,
Aggregate Value of: Quoted Investments - Cost			45.52	45.52	61.35
Market \	/alue		25,781.44	15,171.45	12,122.80
Unquoted Investments - Cost			1,059.17	1,060.32	1,060.32
(B) OTHER INVESTMENT					
ARS Energy Pvt Limited	200	275.00	0.55	0.55	_

Notes: The Company has opted to use previous GAAP carrying amount as 'Deemed Cost', for investments in Subsidiary and Associates.

NOTE NO. 9

FINANCIAL ASSETS - (NON CURRENT)	LOANS AND ADVANCES			
Unsecured, considered good				
Loans and advances to related parties*		10.00	10.00	10.00
[Refer to Note no 42]				



			(Rs. in Lakhs)
	As at 31-03-2017	As at 31-03-2016	As at 01-04-2015
NOTE NO. 10 OTHER FINANCIAL ASSETS - (NON CURRENT) Unsecured, considered good			
Security Deposits with Electricity Board / Others	402.96	308.25	160.88
NOTE NO. 11 OTHER NON CURRENT-ASSETS Unsecured, considered good Advance to Others	6.95	4.84	4.84
NOTE NO. 12 INVENTORIES (Valued at lower of cost or Net realisable value) Finished Goods Raw Materials - Cotton & Cotton Waste Stores and Spares Work-in-Progress	3,059.65 5,688.41 218.99 <u>928.02</u> 9,895.07	2,547.91 2,893.78 207.41 <u>472.82</u> 6,121.92	1,460.54 3,068.62 185.81 <u>384.06</u> 5,099.03
Note: The total carrying amount of inventories as at repo	rting date has been	pledged as Security for	r Borrowings.
 NOTE NO. 13 TRADE RECEIVABLES Unsecured and considered good Trade Receivables Less than six Months a) Trade receivables are non-interest bearing and are geb) No trade receivable are due from directors or other off 	•	•	2,997.79 tly with any other
person. Nor any trade or other receivable are due from is a partner, a director or a member.c) The total carrying amount of trade receivables has been supported as the second second			hich any director
NOTE NO. 14 CASH AND CASH EQUIVALENTS			
Cash on Hand Balance with Banks	2.33	1.77	4.39
In Current Account	199.79	140.76	106.18
In Deposit Account for Margin Money	143.21	128.50	39.48
In Unclaimed Dividend Warrant Account	11.94	10.43	10.29
	357.27	281.46	160.34
For the purpose of the statement of cash flows, cash an	d cash equivalents c	omprise the following:	
Cash on Hand Balance with Banks	2.33	1.77	4.39
In Current Account	199.79	140.76	106.18
In Deposit Account for Margin Money	143.21	128.50	39.48
	345.33	271.03	150.05



			(Rs. in Lakhs)
	As at	As at	As at
	31-03-2017	31-03-2016	01-04-2015
NOTE NO. 15			
OTHER FINANCIAL ASSETS (CURRENT)			
Government Grants Receivable	116.12	442.76	407.64
Security Deposit	11.50	11.50	11.50
Insurance Claim receivable		5.45	1.85
	127.62	459.71	420.99
NOTE NO. 16			
OTHER CURRENT ASSETS			
Unsecured, considered good			
Advance to Suppliers / Others	522.58	2,955.27	173.17
Accrued Income	405.31	366.37	407.64
Prepaid Expenses	152.70	148.85	108.08
Other Current Assets	59.85	42.46	29.68
	1,140.44	3,512.95	718.57
NOTE NO. 17			
EQUITY SHARE CAPITAL			
Authorised			
30,00,000 Equity Shares of Rs.10/- each	300.00	300.00	300.00
(PY: 30,00,000 Equity Shares of Rs. 10/- each)			
Issued, Subscribed and Fully Paid-up		/	
19,73,280 Equity Shares of Rs.10/- each	197.33	197.33	197.33
(PY: 19,73,280 Equity Shares of Rs. 10/- each)			

a. Issued, Subscribed and Fully Paid-up Shares includes 18,08,280 Shares of Rs. 10/- each were allotted as fully paid Bonus Shares by Capitalisation of Reserves.

b. Reconciliation of the number of shares outstanding

Particulars	As at 31.0	As at 31.03.2017		.2016	As at 01.04	.2015
	No of Shares	Amount	No of Shares	Amount	No of Shares	Amount
Number of shares at the beginning	1,973,280	197.33	1,973,280	197.33	1,973,280	197.33
Number of Shares at the end	1,973,280	197.33	1,973,280	197.33	1,973,280	197.33

c. Rights / Restrictions attached to Equity Shares

The Company has one class of equity shares having a face value of Rs. 10/- each. Each Shareholder is eligible for one vote per share held. The Company declares and pays dividend in Indian Rupees. In the event of liquidation of the Company, the equity shareholders will be entitled to receive remaining assets of the Company, after distribution of all preferential amounts. The distribution will be in proportion to the number of equity shares held by the shareholders.

d. Details of Shareholders holding more than 5 percent in the Company

	As at 31.0	3.2017	As at 31.03	.2016	As at 01.04	1.2015
Particulars	No. of	% of	No. of	% of	No. of	% of
	Shares	holding	Shares	holding	Shares	holding
Smt. Nalina Ramalakshmi	676,190	34.27	676,190	34.27	675,490	34.23

e. Aggregate number of Equity Shares allotted as fully paid up by way of bonus shares during the last 5 years : 9,86,640

THE RAMARAJU SURGICAL COTTON MILLS LIMITED

			(Rs. in Lakhs)
	As at	As at	As at
	31-03-2017	31-03-2016	01-04-2015
NOTE NO. 18			
OTHER EQUITY			
Capital Reserve	17.63	17.63	17.63
General Reserve	6,842.25	6,442.25	5,558.78
Retained Earnings	157.63	130.32	183.38
	7,017.51	6,590.20	5,759.79

Capital Reserve

Represents the difference between the shares alloted to the Share Holders of Transferor Company and Net Worth acquired from Transferor Company as per scheme of Amalgamation.

General Reserve

The general reserve is used from time to time to transfer profits from retained profits. There is no policy of regular transfer.

Retained Earnings

Represents that portion of the net income of the Company that has been retained by the Company.

Distribution Made and Proposed

Cash Dividends on Equity Shares Declared and Paid:

Dividend @ Rs. 1.20 per share for 31-03-2015		23.68
Distribution Tax on Dividend		4.82
Interim Dividend @ Rs. 1.00 per share for 31-03-2016		19.73
Distribution Tax on Interim Dividend		4.02
Proposed Dividends on Equity shares:*		
Dividend @ Rs. 0.50 per share for 31-03-2017	9.87	_
Distribution Tax on Proposed Dividend	2.01	-
	11.88	52.25

* Proposed Dividend on equity shares are subject to approval at the annual general meeting and are not recognised as a liability (including DDT thereon) as at 31st March, 2017.



			(Rs. in Lakhs)
	As at 31-03-2017	As at 31-03-2016	As at 01-04-2015
NOTE NO. 19			
NON CURRENT BORROWINGS			
Secured			
Term Loan from Banks	8,036.09	10,485.42	7,281.07

a) Term Loan from Banks are secured by *pari-passu* first charge on fixed assets of the Company and *pari-passu* second charge on current assets of the Company.

- b) Out of above Term Loan from Canara Bank Rs.2,091.89 Lakhs (PY Rs.3,097.91 Lakhs) are backed by Corporate Guarantee of M/s Rajapalayam Mills Limited.
- c) The Term Loans from Banks are repayable in quarterly installments. The year wise repayment are as follows:

Year	Amount	Amount	Amount
2016-17	-	-	2,995.00
2017-18	-	3,297.62	1,932.00
2018-19	2,852.41	2,872.36	1,500.44
2019-20	1,924.77	2,057.67	708.54
2020-21	1,517.63	1,564.80	145.09
2021-22	1,335.48	692.97	-
2022-23	379.56	-	-
2023-24	26.24	-	-
	8,036.09	10,485.42	7,281.07
DTE NO. 20			
ROVISION (NON - CURRENT)			
ovision for Employee benefits	144.53	148.31	393.03
efer to Note No. (40)]			
DTE NO. 21			
FERRED INCOME			
overnment Grants	53.40	56.74	49.66

THE RAMARAJU SURGICAL COTTON MILLS LIMITED

(Rs. in Lakhs)

			(RS. III LAKIIS)
	As at 31-03-2017	As at 31-03-2016	As at 01-04-2015
NOTE NO. 22			
DEFERRED TAX LIABILITY (NET)			
Deferred Tax Liability			
Tax effect on difference between book depreciation and			
depreciation under the Income Tax Act, 1961	3,599.21	3,222.54	3,387.84
Deferred Tax Asset			
Tax effect on unabsorbed depreciation under			
Income Tax Act, 1961	(106.98)	(76.99)	(434.95)
Tax effect on Provision for Bonus and Leave Encashment	(122.37)	(99.04)	(98.65)
MAT Credit Entitlement	(1,926.30)	(1,776.10)	(1,634.05)
Net Deferred Tax Liability	1,443.56	1,270.41	1,220.19
Deferred Tax Asset / Liability calculated on the unabsorbed	depreciation is b	ased on the recent asse	essment orders &
estimated depreciation Loss calculated as per the provision	of the Income Ta	ax Act, 1961.	
Reconciliation of Deferred Tax Liabilities (net)			
Opening Balance as on 1 st April	1,270.41	1,220.19	1,125.88
Tax income/(Expense) during the period recognised in			
Profit and Loss	323.35	192.27	169.56
MAT Credit Entitlement recognised in Proift and Loss /			
adjusted against Current Tax	(150.20)	(142.05)	(75.25)
Closing Balance as on 31 st March	1,443.56	1,270.41	1,220.19
NOTE NO. 23			
CURRENT BORROWINGS			
Secured			
Loan Repayable on Demand from Banks*	10,548.63	4,845.54	5,903.22
Unsecured, considered good			
Loan Repayable on Demand from Banks	2,499.96	2,085.19	3,206.49
Loan from Other Parties	0.34	0.35	0.36
Loan from Related Parties	821.50	895.56	181.56
[Refer to Note No.42]			
	13,870.43	7,826.64	9,291.63

* Loan Repayable on Demand from Banks are secured by *pari-passu* first charge on the current assets of the Company and *pari-passu* second charge on the fixed assets of the Company.



			(Rs. in Lakhs)
	As at 31-03-2017	As at 31-03-2016	As at 01-04-2015
NOTE NO. 24			
TRADE PAYABLE			
Trade Payables	1677.47	696.11	544.29

Terms and conditions of the above Financial Liabilities:

Trade payables are non-interest bearing and are normally settled on 10 to 30 days.

There are no dues to micro and small enterprises as at 31-03-2017 (PY: Rs. NIL). This information as required to be disclosed under the Micro, Small and Medium Enterprises Development Act, 2006 has been determined to the extent such parties have been identified on the basis of information available with the Company.

NOTE NO. 25

OTHER CURRENT FINANCIAL LIABILITIES

Current Maturities of Long Term Loans	2,575.89	2,989.67	2,700.43
Unpaid Dividends	11.94	20.48	10.29
Ramaraju Memorial Fund	351.46	332.46	298.46
Liabilites for Other Finance	541.81	458.61	607.96
	3,481.10	3,801.22	3,617.14
NOTE NO. 26			
PROVISIONS, CURRENT			
Provision for Employee Benefits	308.33	284.41	53.35

THE RAMARAJU SURGICAL COTTON MILLS LIMITED

(Rs. in Lakhs) 2016-17 2015-16 NOTE NO. 27 **REVENUE FROM OPERATION** Sale of Products Yarn 17,942.99 18,889.80 Surgical Dressings 3,671.26 3,653.21 Fabrics 1,523.60 470.94 Waste Cotton 814.07 675.50 23,951.92 23,689.45 **Other Operating Revenues** Export Incentive 89.26 70.82 Job Work Charges Received 78.58 38.98 24.119.76 23.799.25 NOTE NO. 28 FINANCE INCOME Interest Receipts 160.45 157.87 Exchange Gain on Foreign Currency Transactions 138.96 65.60 299.41 223.47 NOTE NO. 29 OTHER INCOME Rent Receipts 3.70 13.98 **Dividend** Income 180.68 _ Carbon Credit Sale 0.29 _ 7.38 Government Grants 3.34 Miscellaneous Income 5.22 5.54 Profit on Sale of Property, Plant and Equipment 558.19 _ 766.06 12.26 NOTE NO. 30 COST OF MATERIALS CONSUMED **Raw Materials Consumed** Yarn Cotton & Cotton Waste 9,090.85 9,081.79 **Surgical Dressings** Cotton, Cotton Waste, Grey Fabrics etc., 1,297.59 1,395.04 Fabrics Yarn Consumed 1,577.63 573.75 11,966.07 11,050.58



		2016-17	(Rs.	in Lakhs) 2015-16
NOTE NO. 31				
CHANGES IN INVENTORIES OF FINISHED GOODS				
AND WORK- IN-PROGRESS				
Opening Stock				
Finished Goods	2,547.91		1,460.54	
Work-in-Progress	472.82	3,020.73	384.06	1,844.60
Closing Stock				
Finished Goods	3,059.65		2,547.91	
Work-in-Progress	928.02	3,987.67	472.82	3,020.73
Net (Increase) / Decrease in Stock		(966.94)		(1,176.13)
NOTE NO. 32				
EMPLOYEE BENEFITS				
Salaries, Wages and Bonus		2,345.82		2,137.16
Contribution to Provident and Other Funds		233.38		232.02
Staff and Labour Welfare Expenses		152.50		94.63
		2,731.70		2,463.81
NOTE NO. 33				
FINANCE COST				
Interest on Debts and Borrowings		1,653.68		1,689.01
Exchange Fluctuation (Net) applicable to Finance Costs		71.74		76.98
		1,725.42		1,765.99
NOTE NO. 34				
DEPRECIATION AND AMORTIZATION EXPENSES				
Depreciation of Property, Plant and Equipment		1,433.54		1,482.76
Amortization of Intangible Assets		0.58		1.10
Depreciation on Investment Properties		0.19		0.18
		1,434.31		1,484.04

THE RAMARAJU SURGICAL COTTON MILLS LIMITED

 2016-17
 2015-16

 2,593.61
 2,870.66

 661.65
 696.76

 179.86
 75.45

 80.19
 93.65

 547.33
 567.89

 473.72
 4,536.36
 459.90

5,831.85

5,946.68

Repairs to Plant and Machinery	547.33		567.89	
Repairs - General	473.72	4,536.36	459.90	4,764.31
Establishment Expenses				
Managing Director's Remuneration	197.62		144.19	
Rates and Taxes	86.13		61.51	
Postage and Telephone	17.69		19.95	
Printing and Stationery	10.61		10.13	
Travelling Expenses	76.93		46.97	
Vehicle Maintenance	59.80		57.18	
Insurance	61.19		48.62	
Directors Sitting Fees	8.33		8.59	
Rent	29.21		24.27	
Audit and Legal Expenses	16.91		19.05	
Miscellaneous Expenses	82.73		86.30	
Loss on Sale of Property, Plant and Equipment	10.64		-	
Corporate Social Responsibility Expenses	25.91	683.70	36.45	563.21
Selling and Distribution Expenses				
Sales Commission	295.56		331.54	
Export Expenses	53.24		27.56	
Other Selling Expenses	262.99		260.06	
		611.79		619.16

NOTE NO. 36

NOTE NO. 35 OTHER EXPENSES Manufacturing Expenses

Power and Fuel

Packing Materials

Job Work Charges Paid

Repairs to Buildings

AUDITORS REMUNERATION

As Auditor		
Audit Fee	1.20	1.20
Tax Audit Fee	0.30	0.30
Scrutinizer Fee	0.25	0.25
In other capacity:		
Taxation Matters	0.30	0.40
Other Services (Certification Fees)	0.50	0.70
	2.55	2.85



			(Rs. in Lakhs)
		2016-17	2015-16
NOTE NO. 37			
INCOME TAX			
Reconciliation Tax Expenses and Accounting Profit			
Accounting Profit before Income Tax		736.65	1307.01
At India's statutory Income Tax Rate of 21.3416 $\%$ (2016	: 21.3416%)	147.34	239.60
Adjustments as per Income Tax Act		2.86	(5.06)
Net effective income tax		150.20	234.54
Adjustment of Tax in respected previous Year			89.50
Net effective Income tax reported in Profit & Loss		150.20	324.04
MAT Credit			
Net effective Income Tax		150.20	324.04
MAT Credit Withdrawn for earlier years		-	181.99
MAT Credit recognised in Profit and Loss		150.20	142.05
Deferred Tax Recognised in the Statement of Profit an Tax effect on difference between book depreciation and depreciation under the Income Tax Act, 1961 Tax effect on unabsorbed depreciation under Income Tax Tax effect on Provision for Bonus and Leave Encashment	Act, 1961	376.67 (29.99) (23.33)	(156.55) 357.96 (0.39)
		323.35	201.02
	As at 31-03-2017	As at 31-03-2016	As at 01-04-2015
NOTE NO. 38 COMMITMENTS Estimated amount of contracts remaining to be			
executed on capital account and not provided for (net of capital advances)	6.08	6.08	6.08
NOTE NO. 39 CONTINGENT LIABILITIES			
Guarantees given by the bankers on behalf of company	159.70	282.60	157.50

i. Income Tax Assessment have been completed upto the Accounting Year ended 31st March, 2014 i.e. AY 2014-15.

- ii. Sales Tax Assessment has been completed upto the Accounting year 2015-16.
- iii. In respect of Electricity matters, Appeals / Writ petition are pending with TNERC / APTEL / High Court for various matters for which no provision has been made in the books of accounts to the extent of Rs.96.26 Lakhs (PY: Rs. 96.26 Lakhs). In view of the various case laws decided in favour of the Company and in the opinion of the management, there may not be any tax liability on this matter.



NOTE NO. 40

As per Ind AS 19, the disclosures pertaining to "Employee Benefits" are given below: **Defined Contribution Plan:**

		(Rs. in Lakhs)
	2016-17	2015-16
Employer's Contribution to Provident Fund	60.40	55.25
Employer's Contribution to Superannuation Trust Fund	11.44	7.93
Details of the post retirement gratuity plan (Funded) are as follows: Movements in the present value of define benefit obligation:		
Opening defined Benefit Obligation	485.05	440.55
Current Service Cost	37.28	32.74
Interest Cost	36.69	32.82
Actuarial (Gain) / Loss	(-) 12.60	18.41
Benefits Paid Closing Defined Benefit Obligation	(-) 29.32 517.10	(-) 39.47 485.05
Closing Defined Benefit Obligation	517.10	405.05
Movement in the Present Value of Plan Assets:		
Opening Fair Value of Plan Assets	439.29	384.76
Expected Return on Plan Assets	35.90	31.17
Actuarial Gain / (Loss)	1.42	(-) 6.42
Employer Contribution Benefits Paid	71.35 (-) 29.32	69.24
Closing Fair Value of Plan Assets	(-) 29.32 518.64	(-) 39.47 439.28
Closing rail value of rian Assets	510.04	409.20
The amount included in the Statement of Financial position arising from the entity's obligation in respect of its define benefit plans:		
Fair Value of Plan Assets	518.64	485.05
Present Value of Obligation	517.10	439.29
Present Value of Funded Defined Obligation	1.54	45.76
Cost of Define Benefit Plan:		
Current Service Cost	37.28	32.74
Interest Cost	0.79	1.65
Net Cost Recognized in the Income Statement	38.07	34.39
Expected Return on Plan Assets (To the extent it does not		
represent an adjustment to Interest Cost)	(-)1.42	6.42
Actuarial (Gain) / Loss	(-)12.60	18.41
Net Cost recognized in the Other Comprehensive Income	(-)14.02	24.83
Major Categories of Plan Assets:		
GOI Securities	_	_
Funds with LIC	516.16	437.22
Others	2.48	2.06
Total	518.64	439.28
Actuarial Assumptions:		
Discount Rate p.a	7.20%	7.80%
Rate of Escalation in Salary P.A.	5.00%	5.00%
		0.0070



Estimate of Expected Benefit payments

		(Rs. in Lakhs)
Particulars	31-03-2017	31-03-2016
Year 1	77.00	96.41
Year 2	84.50	98.04
Year 3	59.95	69.46
Year 4	54.28	61.29
Year 5	58.81	52.85
Next 5 Years	240.35	201.02
Quantitative Sensitivity Analysis for Significant Assumptions		
0.50% Increase in Discount Rate	38.52	36.41
0.50% Decrease in Discount Rate	41.04	38.19
0.50% Increase in Salary Growth Rate	41.13	38.30
0.50% Decrease in Salary Growth Rate	38.42	36.31
Details of Leave encashment plan (Unfunded) are as follows:		
Movement in the present value of define benefit Obligation:		
Opening defined Benefit Obligation	123.28	118.95
Current Service Cost	15.15	13.90
Interest Cost	9.40	8.87
Actuarial (Gain) / Loss	2.29	(-) 7.91
Benefits Paid	(-) 5.58	(-) 10.53
Closing Defined Benefit Obligation	144.54	123.28
Movement in the present value of plan assets:		
Opening Fair Value of Plan Assets	NIL	NIL
Expected Return on Plan Assets	NIL	NIL
Actuarial Gain / (Loss)	NIL	NIL
Employer Contribution	5.58	10.53
Benefits Paid	(-) 5.58	(-) 10.53
Closing Fair Value of Plan Assets	NIL	NIL
Actual Return of Plan Assets:		
Expected Return of Plan Assets	NIL	NIL
Actuarial Gain / (Loss) on Plan Assets	NIL	NIL
Actual Return on Plan Assets	NIL	NIL

THE RAMARAJU SURGICAL COTTON MILLS LIMITED

	31-03-2017	(Rs. in Lakhs) 31-03-2016
The amount included in the Statement of Financial position arising from the entity's obligation in respect of its define benefit plans:		
Fair Value of Plan Assets	NIL	NIL
Present Value of Obligation	144.53	123.28
Present Value of Funded Define Obligation	144.53	232.91
Cost of Define Benefit Plan:		
Current Service Cost	15.15	13.90
Interest Cost	9.40	8.87
Actuarial (Gain) / Loss	2.29	(-) 7.91
Net Cost Recognized in the Income Statement	26.84	14.86
Major Categories of Plant Assets:		
GOI Securities	NIL	NIL
Funds with LIC	NIL	NIL
Bank Balance	NIL	NIL
Total	NIL	NIL
Actuarial Assumptions:		
Discount Rate P.A.	7.80%	7.80%
Rate of Escalation in Salary P.A.	5.00%	5.00%
Estimate of Expected Benefit Payments		
Year 1	30.22	22.99
Year 2	20.20	28.87
Year 3	14.52	14.36
Year 4	12.40	13.36
Year 5	39.15	10.96
Next 5 Years	34.95	45.03
Quantitative Sensitivity Analysis for Significant Assumptions		
0.50% Increase in Discount Rate	17.45	14.84
0.50% Decrease in Discount Rate	18.46	15.48
0.50% Increase in Salary Growth Rate	18.47	15.48
0.50% Decrease in Salary Growth Rate	17.44	14.83
NOTE NO. 41 EARNINGS PER SHARE		
Net Profit After Tax (Rs. in Lakhs) (A)	427.32	899.17
Weighted Average Number of Equity Shares [in Lakhs] (B)	19.73	19.73
Nominal Value per Equity Share (in Rs)	10.00	10.00
Basic & Diluted Earnings per Share (A)/(B) in Rs.	21.66	45.57



NOTE NO. 42

RELATED PARTY TRANSACTIONS

Information on names of Related parties and nature of Relationship as required by Ind AS 24 on Related party disclosures for the year ended 31st March 2017:

a. Associates

Nome of the Component	Country of	% of Shareholding as at		as at
Name of the Company	Incorporation	31-03-2017	31-03-2016	01-04-2015
M/s. The Ramco Cements Limited	India	1.52	1.52	1.52
M/s. Ramco Industries Limited	India	0.16	0.16	0.16
M/s. Ramco Systems Limited	India	0.05	0.05	0.05
M/s. Rajpalayam Mills Limited	India	1.83	1.83	4.07
M/s. Sri Vishnu Shankar Mill Limited	India	0.75	0.75	0.75
M/s. Ontime Industrial Services Limited	India	9.35	9.35	9.35
M/s. Sri Harini Textiles Limited	India	49.67	49.67	49.67
M/s. Shri Harini Media Limited	India	4.74	7.83	16.44
M/s. Ramco Windfarms Limited	India	5.85	7.00	7.00

b. Key Managerial Personnel (including KMP under Companies Act, 2013)

Name of the Key Management Personnel	Designation
Shri P.R. Ramasubrahmaneya Rajha	Chairman
Smt. Nalina Ramalakshmi	Managing Director
Shri P.R. Venketrama Raja	Non-Executive Director
Shri N.R.K. Ramkumar Raja	Managing Director
Shri P.R. Ramasubramanian	Chief Financial Officer
Shri A. Emarajan	Company Secretary
Shri N.K. Shrikantan Raja	Non-Executive Director
Shri P.J. Alaga Raja	Independent Director
Shri S. Kanthimathinathan	Non-Executive Director
Justice Shri P.P.S. Janardhana Raja	Independent Director
Shri V. Santhana Raman	Independent Director
Shri P.J. Ramkumar Rajha	Independent Director



c. Relatives of Key Managerial Personnel

Name of the Relative of KMP	Relationship
Smt. Saradha Deepa	Daughter of Shri. P.R. Ramasubrahmaneya Rajha
Smt. R. Chittammal	Sister of Shri. P.R. Ramasubrahmaneya Rajha
Shri P.V. Abhinav Ramasubramaniam Raja	Son of Shri P.R. Venketrama Raja
Smt. P.V. Nirmala	Wife of Shri P.R. Venketrama Raja
Smt. B. Sri Sandhya Raju	Daughter of Shri P.R. Venketrama Raja
Shri N.K. Ramasamy Raja	Brother of Shri N.R.K. Ramkumar Raja
Shri N.K. Shrikantan Raja	Brother of Shri N.R.K. Ramkumar Raja
Shri N.R.K. Venkatesh Raja	Brother of Shri N.R.K. Ramkumar Raja
Smt. P.S. Ramani Devi	Sister of Shri N.R.K. Ramkumar Raja

- Companies over which KMP/Relatives of KMP exercise significant influence
 M/s. Thanjavur Spinning Mill Limited
 M/s. Sandhya Spinning Mill Limited
 - M/s. Rajapalayam Textile Limited
- e. Employee Benefit Funds where control exists The Ramaraju Surgical Cotton Mills Limited Officers' Superannuation Trust Fund The Ramaraju Surgical Cotton Mills Limited Employees' Gratuity Fund
- f. Other entities over which there is a significant influence PACR Sethuramammal Charity Trust

Disclosure in respect of Related Party Transactions (excluding Re-imbursements) during the year and outstanding balances including commitments as at the reporting date:

a. Transactions during the year at Arm's length basis or its equivalent

	(Rs	s. in Lakhs
Name of the Related party	Va	alue
	2016-17	2015-16
Good Supplied / Services rendered		
Associates		
M/s. Rajapalayam Mills Limited	200.58	9.71
M/s. Ramco Industries Limited	133.49	386.54
M/s. The Ramco Cements Limited	0.12	0.21
N/s. Sri Vishnu Shankar Mill Limited	400.30	512.38
M/s. Sri Harini Textiles Limited	2425.94	1414.46
Companies over which KMP / Relative of KMP exercise significan	nt Influence	
M/s. Sandhya Spinning Mill Limited	686.34	38.61
M/s. Thanjavur Spinning Mill Limited	37.33	81.11
M/s. Rajapalayam Textile Limited	-	0.31



	•	s. in Lakhs)
Name of the Related party	Va 2016-17	alue 2015-16
Sale of Fixed Assets	2010-17	2013-10
Associates		
M/s. Ramco Industries Limited	5.57	_
Sale of Investment		
M/s. Thanjavur Spinning Mill Limited	1.15	-
Cost of Goods & Services Purchased / Availed		
Associates		
M/s. The Ramco Cements Limited	95.63	139.05
M/s. Ramco Industries Limited	180.72	180.62
M/s. Ramco Systems Limited	13.89	12.35
M/s. Rajapalayam Mills Limited	149.88	1385.49
M/s. Sri Vishnu Shankar Mill Limited	818.76	593.67
M/s. Shri Harini Media Limited	14.15	5.90
M/s. Ramco Windfarms Limited	329.02	209.11
Companies over which KMP / Relative of KMP exercise significant Influence		
M/s. Sandhya Spinning Mill Limited	654.18	75.97
M/s. Thanjavur Spinning Mill Limited	449.33	460.12
M/s. Rajapalayam Textile Limited	154.07	-
Other entities over which there is a significant influence		
M/s. PACR Sethuramammal Charity Trust	7.15	6.37
Purchase of Fixed Assets		
Associates		
M/s. The Ramco Cements Limited	NIL	33.00
Companies over which KMP / Relative of KMP exercise significant Influence		
M/s.Thanjavur Spinning Mill Limited	NIL	71.12
Leasing Arrangements - Rent Paid		
Key Managerial Personnel		
Smt. Nalina Ramalakshmi	0.61	0.66
Dividend Paid		
Key Managerial Personnel		
Shri P.R. Ramasubrahmaneya Rajha	NIL	1.54
Smt. Nalina Ramalakshmi	NIL	14.87
Shri N.R.K. Ramkumar Raja	NIL	1.55
Shri P.R. Venketrama Raja	NIL	0.06
Associates		
M/s. Rajapalayam Mills Limited	NIL	0.10
M/s. Sri Vishnu Shankar Mill Limited	NIL	0.05



			s. in Lakhs)
	Name of the Related party	2016-17	alue 2015-16
	Relative of Key Management Personnel		
	Smt. R. Chittammal	NIL	0.88
	Smt. Saradha Deepa	NIL	0.11
	Shri N.K. Ramasamy Raja	NIL	0.13
	Shri N.K. Shrikantan Raja	NIL	0.13
	Shri N.R.K. Venkatesh Raja	NIL	0.22
	Smt. P.S. Ramani Devi	NIL	0.15
ii.	Dividend Received		
	Associates		
	M/s. The Ramco Cements Limited	NIL	163.08
	M/s. Ramco Industries Limited	NIL	1.09
	M/s. Rajapalayam Mills Limited	NIL	16.51
iii.	Interest Paid / (Received)		
	Key Managerial Personnel		
	Smt. Nalina Ramalakshmi	96.81	65.87
	Shri N.R.K. Ramkumar Raja	23.42	0.17
(.	Sitting Fees		
	Key Managerial Personnel		
	Shri P.R. Ramasubrahmaneya Rajha	0.85	0.90
	Smt. Nalina Ramalakshmi	0.45	-
	Shri N.R.K. Ramkumar Raja	0.60	-
	Shri P.R. Venketrama Raja	0.30	0.45
	Shri N.K. Shrikantan Raja	1.15	1.20
	Shri P.J. Alaga Raja	1.00	1.05
	Justice Shri P.P.S. Janardhana Raja	0.65	0.65
	Shri V. Santhana Raman	0.65	0.65
	Shri P.J. Ramkumar Rajha	0.70	0.65
•	Remuneration to Key Management Personnel (Other than Sitting Key Managerial Personnel	Fees)	
	Smt. Nalina Ramalakshmi, Managing Director	135.90	135.40
	Shri N.R.K. Ramkumar Raja, Managing Director	61.72	8.79
	Shri P.R. Ramasubramanian, Chief Financial Officer	15.67	14.31
	Shri A. Emarajan, Company Secretary	6.11	4.68
i.	Contribution to Superannuation Fund / Gratuity Fund		
	Other entities over which there is a significant influence		
	The Ramaraju Surgical Cotton Mills Limited Officers'		
	Superannuation Trust Fund	11.44	7.93
	The Ramaraju Surgical Cotton Mills Limited Employees' Gratuity Fund	_	59.22



b.

NOTES FORMING PART OF SEPARATE FINANCIAL STATEMENTS

			(F	Rs. in Lakhs)
	Name of the Related party		١	Value
			2016-17	2015-16
xii.	Maximum amount of Ioans and advance / (borrowings outstanding during the year Key Managerial Personnel Smt. Nalina Ramalakshmi Shri N.R.K. Ramkumar Raja)	(571.50) (250.00)	(836.56) (59.00)
xiii.	Usage charges paid for Power Consumed by virtue of Joint Ownership of Shares with APGPCL Associates M/s.The Ramco Cements Limited	F	1.84	1.96
Out	standing balance including commitments			
	Name of the Related party	31-03-2017	31-03-2016	01-04-2015
i.	Loans and Advances Companies over which KMP / Relative of KMP exercise significant Influence M/s. Sri Harini Textiles Limited	10.00	10.00	10.00
ii.	Borrowings Key Managerial Personnel Smt. Nalina Ramalakshmi Shri N.R.K. Ramkumar Raja	(571.50) (250.00)	(836.56) (59.00)	(181.56) NIL
iii.	Security Deposit paid by virtue of Joint Ownership of shares with APGPCL Associates M/s. The Ramco Cements Limited	11.50	11.50	11.50
v.	Corporate Guarantee availed from Related parties Associates M/s. Rajapalayam Mills Limited	8,860	11,457	11,457
	These Guarantee have been received as an additional security			, 101

c. Disclosure of Key Management Personnel compensation in total and for each of the following categories:

Particulars	31-03-2017	31-03-2016
Short - Term Benefits (1)	212.32	157.52
Defined Contribution Plan (2)	7.08	5.66
Defined Benefit Plan / Other Long-Term Benefits (3)	-	_
Total	219.40	163.18
It includes hence, sitting fees, and value of perguisites		

1. It includes bonus, sitting fees, and value of perquisites.

- 2. It includes contribution to Provident fund and Superannuation fund
- 3. As the liability for gratuity and compensated absences are provided on actuarial basis for the Company as a whole, amounts accrued pertaining to key managerial personnel are not included above.



43. Segment Information for the year ended 31 st March, 2017	the year en	ded 31 st Ma	rch, 2017						R)	(Rs. in lakhs)
Darticulare	Textil	tiles	Surg	Surgicals	Fab	Fabrics	Windmil	Windmill Power	To	Total
	31-03-2017	31-03-2016	31-03-2017	31-03-2016	31-03-2017	31-03-2016	31-03-2017	31-03-2016	31-03-2017	31-03-2016
REVENUE External Sales (Net) Inter Segment Sale	18,821.69 1.218.67	19,601.55 340.12	3,481.06 	3,455.36 _	1,593.65 485.53	502.53 510.74	- 1.034.39	- 628.05	23,896.40 2.738.59	23,559.44 1.478.91
Total Sales Other Income	20,040.36 145.47	19,941.67 644.96	3,481.06 4.95	3,455.36 5.60	2,079.18 0.79	1,013.27 0.43	1,034.39	628.05		25,038.35 650.99
Total Revenue	20,185.83	20,586.63	3,486.01	3,460.96	2,079.97	1,013.70	1,034.39	628.05	26,786.20	25,689.34
RESULT Segment Profit	893.21	1,697.93	581.75	568.79	35.08	93.97	791.58	373.76	2,301.62	2,734.45
Unallocated Income Unallocated Expenses									1 1	180.68
Operating Profit Interest Expenses									2,301.62 1.725.42	2,915.13 1.765.99
Interest Income									160.45	157.87
Provision for Taxation									150.20	234 54
Deferred Tax									323.35	201.02
MAT Credit Entitilement									(150.20)	(142.05)
Income Tax related to Earlier Years									I	89.50
Profit from Ordinary Activities									413.30	924.00
Other Comprehensive Income									14.02	(24.83)
Total Comprehensive Income									427.32	899.17
OTHER INFORMATION										
Segment Assets Unallocated Assets	23,927.13	21,552.34	1,796.10	1,783.56	7,397.03	4,912.56	2,088.01	2,226.67	35,208.27 1,105.24	30,475.13 1,106.39
Total Assets	23,927.13	21,552.34	1,796.10	1,783.56	7,397.03	4,912.56	2,088.01	2,226.67	36,313.51	31,581.52
Segment Liabilities Unallocated Liabilities	22,849.32	18,781.70	1,933.95	1,932.24	4,315.40	3,480.67	Ι	599.38	29,098.67 -	24,793.99 -
Total Liabilities	22,849.32	18,781.70	1,933.95	1,932.24	4,315.40	3,480.67	I	599.38	29,098.67	24,793.99
Capital Expenditure	314.26	91.57	174.18	242.64	5,709.83	15.27	I	4.70	6,198.27	354.18
Unallocated Capital Expenditure	1.056.69	1.230.79	57.82	84.27	176.39	27.38	143.41	141.60	- 1.434.31	1.484.04
Unallocated Depreciation										
Expenditure Non-Cash Expenses other									I	I
than Depreciation									I	I

89



NOTE NO. 44

DISCLOSURE OF FAIR VALUE MEASUREMENTS

The fair values of financial assets and liabilities are determined at the amount at which the instrument could be exchanged in a current transaction between willing parties, other than in a forced or liquidation sale. Fair value of cash and short-term deposits, trade and other short term receivables, trade payables, other current liabilities, short term loans from banks and other financial instruments approximate their carrying amounts largely due to their short term maturities of these instruments.

Financial Instruments by category

(Rs. in Lakhs)

Particulars	Amortised Cost	FVTPL	FVTOCI	Carrying Amount	Fair Value
As at 31-03-2017					
Financial Assets					
Investments in Associates	1,104.69	_	_	1,104.69	1,104.69
Other Investments	0.55	-	-	0.55	0.55
Loans	10.00	-	-	10.00	10.00
Trade Receivables	1,923.67	-	-	1,923.67	1,923.67
Cash and Cash Equivalents	357.27	-	-	357.27	357.27
Other Financial Assets	127.62	-	-	127.62	127.62
Financial Liabilities					
Borrowings	8,036.09	_	_	8,036.09	8,036.09
Trade Payables	1,677.47	-	-	1,677.47	1,677.47
Other Financial Liabilities	3,481.10	-	-	3,481.10	3,481.10
As at 31-03-2016					
Financial Assets					
Investments in Associates	1,105.84	_	-	1,105.84	1,105.84
Other Investments	0.55	_	_	0.55	0.55
Loans	10.00	_	_	10.00	10.00
Trade Receivables	1,647.87	-	-	1,647.87	1,647.87
Cash and Cash Equivalents	281.46	-	-	281.46	281.46
Other Financial Assets	459.71	_	-	459.71	459.71
Financial Liabilities					
Borrowings	10,485.42	-	-	10,485.42	10,485.42
Trade Payables	696.11	_	_	696.11	696.11
Other Financial Liabilities	3,801.22	-	-	3,801.22	3,801.22
As at 01-04-2015					
Financial Assets					
Investments in Associates	1,121.67	-	-	1,121.67	1,121.67
Loans	10.00	_	-	10.00	10.00
Trade Receivables	2,997.79	_	-	2,997.79	2,997.79
Cash and Cash Equivalents	160.34	_	_	160.34	160.34
Other Financial Assets	420.99	-	-	420.99	420.99
Financial Liabilities					
Borrowings	7,281.07	_	_	7,281.07	7,281.07
Trade Payables	544.29	-	_	544.29	544.29
Other Financial Liabilities	3,617.14	_	_	3,617.14	3,617.14

NOTE NO. 45

FINANCIAL RISK MANAGEMENT

The Board of Directors (BOD) has overall responsibility for the establishment and oversight of the Company's risk management framework and thus established a risk management policy to identify and analyse the risk faced by the Company. Risk Management systems are reviewed by the BOD periodically to reflect changes in market conditions and the Company's activities. The Company through its training and management standards and procedures develop a disciplined and constructive control environment in which all employees understand their roles and obligations. The Audit Committee oversees how management monitors compliance with the Company's risk management policies and procedures, and reviews the risk management framework. The Audit committee is assisted in the oversight role by Internal Audit. Internal Audit undertakes reviews of the risk management controls and procedures, the results of which are reported to the Audit Committee.

Categories of Risk	Nature of Risk
Credit Risk	Receivables
	Financial Instruments and Cash deposits
Liquidity Risk	Fund Management
Market Risk	Foreign Currency Risk
	Cash flow and fair value interest rate risk

The Company has the following financial risks:

The Board of Directors regularly reviews these risks and approves the risk management policies, which covers the management of these risks:

Credit Risk

Credit Risk is the risk of financial loss to the Company if the customer or counterparty to the financial instruments fails to meet its contractual obligations and arises principally from the Company's receivables, treasury operations and other operations that are in the nature of lease.

Receivables

The Company's exposure to credit risk is influenced mainly by the individual characteristic of each customer. The Company extends credit to its customers in the normal course of business by considering the factors such as financial reliability of customers. The Company evaluates the concentration of the risk with respect to trade receivables as low, as its customers are located in several jurisdictions and operate in largely independent markets. In case of Corporate / Export Customer, credit risks are mitigated by way of enforceable securities. However, unsecured credits are extended based on creditworthiness of the customers on case to case basis.

Trade receivables are written off when there is no reasonable expectation of recovery, such as a debtor declaring bankruptcy or failing to engage in a repayment plan with the company and where there is a probability of default, the Company creates a provision based on Expected Credit Loss for trade receivables under simplified approach as below:

As at 31-03-2017	Due less than 45 days	46 to 90 days	More than 90 days	Total
Gross Carrying Amount	1,763.56	73.88	86.23	1,923.67
Expected Loss Rate	0%	0%	0%	0%
Expected Credit Losses	0%	0%	0%	0%
Carrying Amount of Trade Receivables Net of Impairment	1,763.56	73.88	86.23	1,923.67



				,
As at 31-03-2016	Due less than 45 days	46 to 90 days	More than 90 days	Total
Gross Carrying Amount	1,062.84	492.14	92.89	1,647.87
Expected Loss Rate	0%	0%	0%	0%
Expected Credit Losses	0%	0%	0%	0%
Carrying Amount of Trade Receivables Net of Impairment	1,062.84	492.14	92.89	1,647.87

(Rs. in Lakhs)

As at 01-04-2015	Due less than 45 days	46 to 90 days	More than 90 days	Total
Gross Carrying Amount	2,200.46	525.01	272.42	2,997.89
Expected Loss Rate	0%	0%	0%	0%
Expected Credit Losses	0%	0%	0%	0%
Carrying Amount of Trade Receivables Net of Impairment	2,200.46	525.01	272.42	2,997.89

Financial Instruments and Cash Deposits

Investments of surplus funds are made only with the approved counterparties. The Company is presently exposed to counter party risk relating to short term and medium term deposits placed with Banks. The Company places its cash equivalents based on the creditworthiness of the financial institutions.

Liquidity Risk

Liquidity Risks are those risk that the Company will not be able to settle or meet its obligations on time or at reasonable price. In the management of liquidity risk, the Company monitors and maintains a level of cash and cash equivalents deemed adequate by the management to finance the company's operations and to mitigate the effects of fluctuations in cash flows. Due to the dynamic nature of the underlying business, the Company aims at maintaining flexibility in funding by keeping both committed and uncommitted credit lines available. The Company has laid well defined policies and procedures facilitated by robust information system for timely and qualitative decision making by the management including its day to day operations.

Financial Arrangements

The Company has access to the following undrawn borrowing facilities:

Particulars	31-03-2017	31-03-2016	01-04-2015
Expiring within one year			
Working Capital and other facilities	12,998.59	6,930.73	9,109.71
Term Loans	2,575.89	2,989.67	2,700.43
Expiring beyond year			
Term Loans	8,036.09	10,485.42	7,281.07

THE RAMARAJU SURGICAL COTTON MILLS LIMITED

(Rs. in Lakhs)

Maturities of Financial Liabilities

Nature of Financial Liability	< 1 Year	1 - 5 Years	>5 years	Total			
As at 31-3-2017							
Borrowings from Banks	2,575.89	8,036.09	_	10,611.98			
Trade Payables	1,677.47	_	_	1,677.47			
Other Financial Liabilities (Including Interest)	905.21	_	_	905.21			
As at 31-3-2016							
Borrowings from Banks	2,989.67	10,485.42	_	13,475.09			
Trade Payables	696.11	_	_	696.11			
Other Financial Liabilities (Including Interest)	811.55	_	_	811.55			
As at 01-04-2015							
Borrowings from Banks	2,700.43	7,281.07	_	9,981.50			
Trade Payables	544.29	_	_	544.29			
Other Financial Liabilities (Including Interest)	916.71			916.71			

Foreign Currency Risk

The Company's exposure in USD and other foreign currency denominated transactions in connection with import of cotton, capital goods & spares, besides exports of finished goods and borrowings in foreign currency, gives rise to exchange rate fluctuation risk. The Company has following policies to mitigate this risk:

Decisions regarding borrowing in Foreign Currency and hedging thereof, (both interest and exchange rate risk) and the quantum of coverage is driven by the necessity to keep the cost comparable. Foreign Currency loans, imports and exports transactions are hedged by way of forward contract after taking into consideration the anticipated Foreign exchange inflows / outflows, timing of cash flows, tenure of the forward contract and prevailing Foreign exchange market conditions.

Cash flow and fair value interest rate risk

Interest rate risk arises from long term borrowings with variable rates which exposed the company to cash flow interest rate risk. The Company's fixed rate borrowing are carried at amortized cost and therefore are not subject to interest rate risk as defined in Ind AS 107 since neither the carrying amount nor the future cash flows will fluctuate because of the change in market interest rates. The Company is exposed to the evolution of interest rates and credit markets for its future refinancing, which may result in a lower or higher cost of financing, which is mainly addressed through the management of the fixed / floating ratio of financial liabilities. The Company constantly monitors credit markets to strategize a well-balanced maturity profile in order to reduce both the risk of refinancing and large fluctuations of its financing cost. The Company believes that it can source funds for both short term and long term at a competitive rate considering its strong fundamentals on its financial position.

NOTE NO. 46

CAPITAL MANAGEMENT

For the purpose of the Company's Capital Management, capital includes issued equity share capital and all other equity reserves attributable to the equity holders of the Company. The primary objective of the Company's capital management is to maximize the Shareholders' wealth.

The Company manages its capital structure and makes adjustments in the light of changes in economic conditions and the requirements of the financial covenants. The Company monitors capital using a gearing ratio, which is net debt divided by total capital plus Debt.



			(Rs. in Lakhs)
Particulars	31-03-2017	31-03-2016	01-04-2015
Long Term Borrowings	8,036.09	10,485.42	7,281.07
Current Maturities of Long Term Borrowings	2,575.89	2,989.67	2,700.43
Short Term Borrowings	13,048.59	6,930.73	9,109.71
Less: Cash and Cash Equivalents	357.27	281.46	160.34
Net Debt (A)	23,303.30	20,124.36	18,930.87
Equity Share Capital	197.33	197.33	197.33
Other Equity	7,017.51	6,590.20	5,759.79
Total Equity (B)	7,214.84	6,787.53	5,957.12
Total Capital Employed (C) = (A) + (B)	30,518.14	26,911.89	24,887.99
Capital Gearing Ratio (A) / (C)	76%	75%	76%

In order to achieve this overall objective, the Company's capital management, amongst other things, aims to ensure that it meets financial covenants attached to the interest-bearing loans and borrowings that define capital structure requirements. There have been no breaches in the financial covenants of any interest-bearing loans / borrowing. The Company has been consistently focusing on reduction in long term borrowings. There are no significant changes in the objectives, policies or processes for managing capital during the year ended 31-03-2017 and 31-03-2016.

NOTE NO. 47

Disclosures as Required by Ind AS 101 First Time Adoption of Indian Accounting Standards Reconciliation of Balance Sheet as at the date of transition (01-04-2015)

Particulars	Ref. No.	Previous GAAP	Transition Adjustments	Ind AS
ASSETS				
Non-Current Assets				
Property, Plant and Equipment	A	17,748.62	_	17,748.62
Capital Work-in-Progress		6.88	_	6.88
Intangible Assets		9.99	_	9.99
Investment Property	В	6.91	-	6.91
Investments in Associates	C	1,121.67	-	1,121.67
Financial Assets				
Loans	D	10.00	-	10.00
Other Financial Assets		160.88	-	160.88
Other Non-Current Assets		4.84	-	4.84
		19,069.79	_	19,069.79
Current Assets				
Inventories		5,099.03	-	5,099.03
Financial Assets				
Trade Receivables		3,012.51	(14.72)	2,997.79
Cash and Cash Equivalents		160.34	-	160.34
Other Current Asset		718.65	(0.08)	718.57
Other Financial Assets		420.99	_	420.99
Current Tax Asset		60.55	_	60.55
		9,472.07	(14.80)	9,457.27
Total Assets		28,541.86	(14.80)	28,527.06



				(Rs. in Lakhs)
Particulars	Ref. No.	Previous GAAP	Transition Adjustments	Ind AS
EQUITY & LIABILITIES				
Equity				
Equity Share Capital		197.33	_	197.33
Other Equity		5,790.99	(31.20)	5,759.79
		5,988.32	(31.20)	5,957.12
Non-Current Liabilities				
Financial Liabilities				
Borrowings	G	7,285.84	(4.77)	7,281.07
Provisions		393.03	_	393.03
Deferred Income		-	49.66	49.66
Deferred Tax Liabilities (net)	E, F	1,220.19		1,220.19
		8,899.06	44.89	8,943.95
Current Liabilities				
Financial Liabilities				
Borrowings		9,291.63	-	9,291.63
Trade Payables		544.29	_	544.29
Other Financial Liabilities		3,617.14	-	3,617.14
Provisions	H	81.84	(28.49)	53.35
Liabilities for Current Tax		119.58	_	119.58
		13,654.48	(28.49)	13,625.99
Total Equity and Liabilities		28,541.86	(14.80)	28,527.06

Reconciliation of Balance Sheet as at 31-03-2016

Particulars	Ref. No.	Previous GAAP	Transition Adjustments	Ind AS
ASSETS				
Non-Current Assets				
Property, Plant and Equipment	A	16,581.33	_	16,581.33
Capital Work in Progress		1,470.62	_	1,470.62
Intangible Assets		8.90	_	8.90
Investment Property	В	6.73	-	6.73
Investments in Associates	C	1,105.84	_	1,105.84
Financial Assets				
Other Investments		0.55	_	0.55
Loans	D	10.00	-	10.00
Other Financial Assets		308.25	-	308.25
Other Non-Current Assets		4.84		4.84
		19,497.06	-	19,497.06
Current Assets				
Inventories		6,121.92	-	6,121.92
Financial Assets				
Trade Receivables		1,640.56	7.31	1,647.87
Cash and Cash Equivalents		281.46	-	281.46
Other Current Assets		3,512.83	0.12	3,512.95
Other Financial Assets		459.71	-	459.71
Current Tax Asset		60.55		60.55
		12,077.03	7.43	12,084.46
Total Assets		31,574.09	7.43	31,581.52



				(Rs. in Lakhs)
Particulars	Ref. No.	Previous GAAP	Transition Adjustments	Ind AS
EQUITY & LIABILITIES				
Equity				
Equity Share Capital		197.33	-	197.33
Other Equity		6,647.34	(57.14)	6,590.20
		6,844.67	(57.14)	6,787.53
Non-Current Liabilities				
Financial Liabilities				
Borrowings	G	10,492.45	(7.03)	10,485.42
Provisions		148.31	-	148.31
Deferred Income		_	56.74	56.74
Deferred Tax Liabilities (net)	E, F	1,270.41	-	1,270.41
		11,911.17	49.71	11,960.88
Current Liabilities				
Financial Liabilities				
Borrowings		7,826.64	_	7,826.64
Trade Payables		696.11	_	696.11
Other Financial Liabilities		3,801.22	_	3,801.22
Provisions	Н	284.41		284.41
Liabilities for Current Tax		224.73	_	224.73
		12,833.11	0.00	12,833.11
Total Equity and Liabilities		31,588.95	(7.43)	31,581.52

Reconciliation of Statement of Profit and Loss for the year ended 31-03-2016

Particulars	Ref. No.	Previous GAAP	Transition Adjustments	Ind AS
REVENUE				
Revenue from Operations		23,905.54	(106.29)	23,799.25
Finance Income		109.79	113.68	223.47
Other Income	D, E	772.24	(6.18)	766.06
Total Revenue		24,787.57	1.21	24,788.78
EXPENSES				
Cost of Materials Consumed		11,050.58	_	11,050.58
Trade Purchases		1,707.00	_	1,707.00
Changes in Inventories of Finished Goods and WIP		(1,176.13)	_	(1,176.13)
Excise Duty		239.80	_	239.80
Employee Benefits Expense	K	2,488.64	(24.83)	2,463.81
Finance Costs	н	1,768.26	(2.27)	1,765.99
Depreciation and Amortization Expense	A	1,484.04	_	1,484.04
Other Expenses	D	5,945.74	0.94	5,946.68
Total Expenses		23,507.94	(26.16)	23,481.77
Profit Before Tax		1,279.64	(27.37)	1,307.01



(Re in Lakhe)

				(RS. IN Lakns)
Particulars	Ref. No.	Previous GAAP	Transition Adjustments	Ind AS
Tax Expenses				
Current Tax - MAT		239.60	-	239.60
Income Tax related to earlier years	J	89.50	-	89.50
Deferred Tax		201.02	-	201.02
MAT Credit Recognition		(142.05)	-	(142.05)
Total Tax Expenses		388.07	-	388.07
Profit after Tax		896.63	-	918.94
OTHER COMPREHENSIVE INCOME Items that will not be reclassified to Profit or Loss				
Acturial Gain / (Loss) on defined benefit obligation (net)	Κ	_	(24.83)	(24.83)
Unrealised Gain / (Loss) on equity Investments (net)	L	_	_	_
Income Tax (Expenses) / Savings	J	_	5.06	5.06
Total Other Comprehensive Income for the year		_	-	-
Total Comprehensive Income for the year		896.63	-	899.17

Notes

In preparing these financial statements, the Company's Opening Balance Sheet was prepared as at 01-04-2015, which is the Company's date of transition to Ind AS. The following note explains the nature of adjustments made by the Company read with Note No. 3 in restating its previous GAAP Financial Statements including its Balance Sheet as at 01-04-2015 and the financial statements as at and for the year ended 31-03-2016. The previous GAAP figures have been reclassified to conform to Ind AS presentation requirements for the purpose of this disclosure.

A. Property, Plant & Equipment

Under previous GAAP, the carrying value of significant components of Property, Plant and Equipment which have completed their useful life, have been charged off against opening balance of General Reserves for the financial year 2015-16 as permitted by Schedule II to the Companies Act, 2013. However, under Ind AS, this has been taken through profit and loss for the year ended 31-03-2016 as it not a GAAP difference.

B. Investment Properties

Under previous GAAP as well as Ind AS, Investment Properties are required to be stated at cost net of accumulated depreciation and impairment loss, if any. Under previous GAAP, it was grouped under non-current investments whereas under Ind AS, the same is required to be disclosed as a separate line item in the Balance Sheet. Accordingly, investment properties are reclassified.

C. Investments

Under previous GAAP, long term equity instruments were measured at cost less provision for permanent diminution. Under Ind AS, in respect of investments in companies other than Associates, the Company is required to designate such investments necessarily at fair value. Therefore, the Company has designated such investments as FVTOCI Investments. At the date of transition to Ind AS, the excess / deficit of fair value of equity instruments over the previous GAAP carrying amount is recognised as fair value gain / loss, in the Other Comprehensive Income and transferred to FVTOCI Reserve, net of tax for the year ended 31-03-2016.

D. Recognition & Measurement of Loans & Advances at Amortized Cost

Loans and advances comprise of loans given to employees at concessional interest rates and the said loans are recovered in agreed installments. Under previous GAAP, this has been measured at Transaction value. However, under Ind AS, when the said loans and advances carry interest below the market rate is required to be measured

THE RAMARAJU SURGICAL COTTON MILLS LIMITED

NOTES FORMING PART OF SEPARATE FINANCIAL STATEMENTS

at fair value on initial recognition. The fair value is determined at the present value of EMI, discounted using the market interest rates for similar instruments. The difference between historical value and fair value of such loans and advances are classified under prepaid expenses.

Subsequent to initial recognition, the loans and advances are measured at amortized cost using the effective interest rate method with the carrying amount increased over the period upto the recovery of the loans and advances. The amount of increase in the carrying amount of loans and advances is recognized as 'Interest Income' and prepaid expenses are amortized over the tenure of loans and advances as 'Employee cost' or 'Other Expenses', as it may be appropriate.

E. Presentation of MAT Credit Entitlement as 'Deferred Tax Assets'

Under previous GAAP, MAT credit entitlement was presented under the head 'Loans and advances' since there being a convincing evidence of realization of the asset. As per Ind AS 12 on Income Taxes, Deferred Tax Assets include the amounts of income taxes recoverable in future periods in respect of the carry forward of unused tax credits. Accordingly, MAT Credit Entitlement classified as Loans and Advances under previous GAAP, are netted against Deferred Tax Liability under Ind AS.

F. Dividend

Under previous GAAP, dividends proposed by the Board of Directors are recognized as proposed dividend in the financial statements even though it is approved by the shareholders in the AGM only after the Balance Sheet date. However, under Ind AS, dividend has to be recognized upon approval by the shareholders in the Annual General Meeting. Accordingly, Proposed Dividend (including Dividend Distribution Tax recognized as liability in the financial year 2014-15 as per previous GAAP has been reversed with corresponding credit to Equity as at the date of transition i.e. 01-04-2015 and recognized in the Equity during the year ended 31-03-2016 as declared and paid.

G. Transaction Cost on Borrowings

Under previous GAAP, transaction costs (loan processing fees) incurred in connection with borrowings is charged to profit or loss up front. Under Ind AS, transaction cost is to be included in the initial recognition and charged to profit or loss using the effective interest method. Accordingly, transaction cost on borrowings is reversed to Equity, for the loans outstanding as at 01-04-2015 and additional interest expense is recognized in the Opening Equity for the period upto 01-04-2015, using Effective Interest Rate (EIR) method. For the year ended 31-03-2016, the Company has reversed the transaction cost pertaining to the Borrowings availed during the year 2015-16 and the additional Interest impact computed using EIR method is recognized as Finance cost.

H. Recognition and Measurement of Forward Contracts on Mark To Market (MTM)

Under previous GAAP, in respect of forward contracts, the difference between the forward rate and the exchange rate at the inception of the forward exchange contract is recognized as income/expenses over the tenure of such contract. Under Ind AS, the fair value of forward foreign exchange contracts has to be recognized. The Company does not have any hedge accounting.

I. Deferred Tax

Deferred tax is accounted using income statement approach by computing the differences between taxable profits and accounting profits for the period under previous GAAP. As per Ind AS 12, the deferred tax is to be computed



using the balance sheet approach, which is based on temporary differences between the carrying amount of an asset or liability in the balance sheet and its tax base. Deferred tax adjustments are recognized either in retained earnings or a separate component of equity.

J. Defined Benefit Plan

Under previous GAAP, actuarial gains and losses are charged to profit or loss. Under Ind AS re-measurements of net defined benefit asset/liability comprising of actuarial gains or losses are arising from experience adjustments and changes in actuarial assumption are charged/credited to other comprehensive income. There is no impact on the total equity as at 31-03-2016. However for the period upto the date of transition, the Company has transferred all re-measurement costs recognized in the past periods within accumulated profits or loss (a component of equity), in accordance with provisions of Para 122 of Ind AS 19.

K. Other Comprehensive Income (OCI)

This is a new classification under Ind AS. Any income or expense that are not required to be recognized in profit or loss are shown under a new category namely OCI in the Statement of Profit and Loss Expenses of such items are re-measurements of defined benefit plans, gains and losses from investments in equity instruments designated at fair value through other comprehensive income, gains and losses on financial assets measured at fair value through other comprehensive income, gain or loss on financial instruments that qualify for hedge accounting, changes in revaluation surplus and gains and losses arising from translating the financial statements of a foreign operation.

NOTE NO. 48

Details of Specified Bank Notes ('SBN') held and transacted during the period 08-11-2016 to 30-12-2016

As per the amendments notified on 30-03-2017 to Ind AS Schedule III, Clause K of Note 6 to General Instructions for Preparation of Balance Sheet, the details of Specified Bank Notes ('SBN') held and transacted during the period 08-11-2016 to 30-12-2016 is given in the below table: (Rs. in Lakhs)

Particulars	SBNs	Other Denomination Notes	Total
Closing Cash in hand as at 08-11-2016	2.20	2.61	4.81
Add: Permitted Receipts	-	57.14	57.14
Less: Permitted Payments	1.62	52.20	53.82
Less: Amount Deposited in Banks	0.58	0.43	1.01
Closing Cash in hand as at 30-12-2016	_	7.12	7.12

As per our report annexed For M.S. JAGANNATHAN & N. KRISHNASWAMI Chartered Accountants Firm Registration No. 001208S

K. SRINIVASAN Partner Membership No. 021510 Rajapalaiyam

25th May, 2017

N.R.K. RAMKUMAR RAJA MANAGING DIRECTOR N.K. SHRIKANTAN RAJA DIRECTOR

P.R. RAMASUBRAMANIAN CHIEF FINANCIAL OFFICER

A. EMARAJAN COMPANY SECRETARY



INDEPENDENT AUDITOR'S REPORT

To the Members of M/s. The Ramaraju Surgical Cotton Mills Limited

Report on the Consolidated Financial Statements

We have audited the accompanying Consolidated Ind AS financial statements of The Ramaraju Surgical Cotton Mills Limited (hereinafter referred to as "the Parent Company") and its associates, comprising the Consolidated Balance Sheet as at 31st March, 2017, the Consolidated Statement of Profit and Loss (including Other Comprehensive Income), the Consolidated Cash Flow Statement, Consolidated Statement of Changes in Equity, for the year then ended, and a summary of the significant accounting policies and other explanatory information (hereinafter referred to as "the Consolidated Financial Statements").

Management's Responsibility for the Consolidated Financial Statements

i. The Parent Company's Board of Directors is responsible for the preparation of these Consolidated Financial Statements in terms of the requirements of the Companies Act, 2013 (hereinafter referred to as "the Act") that give a true and fair view of the consolidated financial position, consolidated financial performance (including other comprehensive income), consolidated financial position, consolidated cash flows and consolidated statement of changes in equity in accordance with the accounting principles generally accepted in India including the Indian Accounting Standards specified under Section 133 of the Act.

The respective Board of Directors of the Parent Company and its associates are responsible for maintenance of adequate accounting records in accordance with the provisions of the Act for safeguarding the assets and for preventing and detecting frauds and other irregularities; the selection and application of appropriate accounting policies; making judgments and estimates that are reasonable and prudent; and the design, implementation and maintenance of adequate internal financial controls, that were operating effectively for ensuing the accuracy and completeness of the accounting records, relevant to the preparation and presentation of the Consolidated Financial Statements that give a true and fair view and are free from material misstatement, whether due to fraud or error, which have been used for the purpose of preparation of the consolidated financial statements by the Directors of the Parent Company as aforesaid.

ii. In reaching conclusions commented upon above, we have relied on our audit of the Parent Company and Management Certification in the case of associates which are unaudited.

Auditor's Responsibility

Our responsibility is to express an opinion on the Consolidated Financial Statements based on our audit. While conducting the audit, we have taken into account the provisions of the Act, the Accounting and Auditing Standards and matters which are required to be included in the audit report under the provisions of the Act and the Rules made thereunder.

We conducted our audit of the Consolidated Financial Statements in accordance with the Standards on Auditing specified under Section 143(10) of the Act. Those standards require that we comply with ethical requirements and plan and perform the audit to obtain reasonable assurance about whether the Consolidated Financial Statements are free from material misstatement.

An audit involves performing procedures to obtain audit evidence about the amounts and the disclosures in the Consolidated Financial Statements. The procedures selected depend on the auditor's judgment, including the assessment of the risks of material misstatement of the Consolidated Financial Statements, whether due to fraud or error. In making those risk assessments, the auditor considers internal financial controls relevant to the Parent Company's preparation of the Consolidated Financial Statements that give a true and fair view in order to design audit procedures that are appropriate in the circumstances. An audit also includes evaluating the appropriateness of the accounting policies used and the reasonableness of the accounting estimates made by the Parent Company's Board of Directors, as well as evaluating the overall presentation of the Consolidated Financial Statements.

We believe that the audit evidence obtained by us is sufficient and appropriate to provide a basis for our audit opinion on the Consolidated Financial Statements.

Opinion

In our opinion and to the best of our information and according to the explanations given to us and based on the consideration of the management representations on separate financial statements and on the other financial information of the associates, the aforesaid Consolidated Financial Statements give the information required by the Act in the manner so required and give a true and fair view in conformity with the accounting principles generally accepted in India including the Indian Accounting Standards, of the consolidated state of affairs (financial position) of the Parent Company and its associates as at 31st March, 2017 and their Consolidated Profit (financial performance including Other Comprehensive Income), their Consolidated Cash Flows and Consolidated Statement of Changes in Equity for the year ended on 31st March, 2017.

Other Matters

The Consolidated Financial Statements also include the Parent Company's share of net profit of Rs. 1,245.43 Lakhs and share of Other Comprehensive Loss of associates amounting to Rs. (0.97) Lakhs for the year ended 31st March, 2017 which was considered in the consolidated financial statements in respect of Nine Associates whose financial statements / financial information have not been audited by us. These financial statements / financial information are unaudited and have been furnished to us by the Management and our opinion on the consolidated financial statements, in so far as it relates to the amounts and disclosures included in respect of these

associates, and our report in terms of sub section (3) of Section 143 of the Act in so far as it relates to the aforesaid associates is based solely on such unaudited financial statements / financial information. In our opinion and according to the information and explanations give to us by the Management, these financial statements / financial information are not material to the Parent Company.

Our opinion above on the consolidated financial statements and our report on other Legal and Regulatory Requirements below is not modified in respect of the above matters with respect to our reliance on the financial statements / financial information certified by the Management.

Report on Other Legal and Regulatory Requirements

As required by Section 143(3) of the Act based on our audit and on the consideration of separate financial statements / financial information on the associates furnished by the Management as noted in the 'other matter' paragraph, we report, to the extent applicable, that:

- We have sought and obtained all the information and explanations which to the best of our knowledge and belief were necessary for the purposes of our audit of the aforesaid Consolidated Financial Statements.
- 2. In our opinion, proper books of accounts as required by law relating to preparation of the aforesaid Consolidated Financial Statements have been kept so far as it appears from our examination of those books and the financial statements furnished by the management in respect of associates.
- 3. The Consolidated Balance Sheet, the Consolidated Statement of Profit and Loss, the Consolidated Statement of Changes in Equity and the Consolidated Cash Flow Statement dealt with by this Report are in agreement with the relevant books of account maintained for the purpose of preparation of the Consolidated Financial Statements.
- 4. In our opinion, the aforesaid Consolidated Financial Statements comply with the Indian Accounting Standards specified under Section 133 of the Act.
- 5. On the basis of the written representations received from the Directors of the Parent Company as on 31st March, 2017 taken on record by the Board of Directors of the Parent Company and Management Certification in the case of the unaudited associate companies, none of the Directors of the Group and its associate companies is disqualified as on 31st March, 2017 from being appointed as a Director in terms of Section 164 (2) of the Act.
- 6. We have enclosed our separate report in "Annexure A" with respect to the adequacy of the internal financial controls over financial reporting of the entities in the Parent Company and

CONSOLIDATED AUDITOR'S' REPORT TO SHAREHOLDERS

associate companies and the operating effectiveness of such controls. We have relied on the management certification in respect of the unaudited associates with respect to the adequacy of internal financial controls over financial reporting. Our report expresses an unmodified opinion on the adequacy and operating effectiveness of the internal financial controls over financial reporting of entities in the Parent Company and the associate companies.

- 7. With respect to the other matters to be included in the Auditor's Report in accordance with Rule 11 of the Companies (Audit and Auditor's) Rules, 2014, in our opinion and to the best of our information and according to the explanations given to us and based on the consideration of separate financial statements / financial information on the associates furnished by the Management as noted in the 'other matter' paragraph:
 - i. The details of the pending litigations and its impact on the Financial Statements have been disclosed in the Separate Financial Statements of the Parent Company and by the associates.
 - ii. The Parent company and associate companies did not have any long-term contracts including derivative contracts for which there were any material foreseeable losses.
 - iii. There was no requirement for transfer of unclaimed dividend amounts to Investor Education and Protection Fund since the Parent Company has not declared any dividend during the year 2008-09. There has been no delay in transferring amounts, required to be transferred to the Investor Education and Protection Fund, which was applicable to its some of the Associates.
 - iv. The Companies comprising the Parent Company and associate companies have provided requisite disclosures in its Financial Statements as to holdings as well as dealings in Specified Bank Notes during the period from 8th November, 2016 to 30th December, 2016 and these are in accordance with the books of accounts maintained by the Holding Company.
 - v. In reaching conclusions commented upon in items i) to iv) above, we have relied on our audit of the Parent Company and the Management Certification in the case of associates which are unaudited.

For M.S. JAGANNATHAN & N. KRISHNASWAMI Chartered Accountants Firm Registration No. 001208S

> K. SRINIVASAN Partner Membership No. 021510



"ANNEXURE A" TO THE INDEPENDENT AUDITOR'S REPORT OF EVEN DATE ON THE CONSOLIDATED FINANCIAL STATEMENTS DRAWN IN ACCORDANCE WITH INDIAN ACCOUNTING STANDARDS OF THE RAMARAJU SURGICAL COTTON MILLS LIMITED

Report on the Internal Financial Controls under Clause (i) of Sub-Section 3 of Section 143 of the Companies Act, 2013 ("the Act")

We have audited the internal financial controls over financial reporting of The Ramaraju Surgical Cotton Mills Limited, and its associates ("the Group") as of 31st March, 2017 in conjunction with our audit of the Consolidated Financial Statements of the Parent Company for the year ended on 31st March, 2017.

Management's Responsibility for Internal Financial Controls

The respective Board of Directors of the Parent Company and its associate companies are responsible for establishing and maintaining internal financial controls based on internal control over financial reporting criteria established by the respective companies considering the essential components of internal control stated in the Guidance Note on Audit of Internal Financial controls over Financial Reporting issued by the Institute of Chartered Accountants of India ('ICAI'). These responsibilities include the design, implementation and maintenance of adequate internal financial controls that were operating effectively for ensuring the orderly and efficient conduct of its business, including adherence to company's policies, the safeguarding of its assets, the prevention and detection of frauds and errors, the accuracy and completeness of the accounting records, and the timely preparation of reliable financial information, as required under the Companies Act, 2013.

Auditors' Responsibility

Our responsibility is to express an opinion on Group's internal financial controls over financial reporting based on our audit. We conducted our audit in accordance with the Guidance Note on Audit of Internal Financial Controls Over Financial Reporting ("the Guidance Note") issued by ICAI and the Standards on Auditing, prescribed under Section 143(10) of the Companies Act, 2013, to the extent applicable to an audit of internal financial controls. Those Standards and the Guidance Note require that we comply with ethical requirements and plan and perform the audit to obtain reasonable assurance about whether adequate internal financial controls over financial reporting was established and maintained and if such controls operated effectively in all material respects.

Our audit involves performing procedures to obtain audit evidence about the adequacy of the internal financial controls system over financial reporting and their operating effectiveness. Our audit of internal financial controls over financial reporting included obtaining an understanding of internal financial controls over financial reporting, assessing the risk that a material weakness exists, and testing and evaluating the design and operating effectiveness of internal control based on the assessed risk. The procedures selected depend on the auditor's judgment, including the assessment of the risks of material misstatement of the financial statements, whether due to fraud or error.

We believe that the audit evidence we have obtained is sufficient and appropriate to provide a basis for our audit opinion on the Group's internal financial controls system over financial reporting.

Other Matters

We have relied on our audit of the Parent Company and the Management Certification in the case of associates which are unaudited.

CONSOLIDATED AUDITOR'S' REPORT TO SHAREHOLDERS

THE RAMARAJU SURGICAL COTTON MILLS LIMITED

Meaning of Internal Financial Controls over Financial Reporting

A Company's internal financial control over financial reporting is a process designed to provide reasonable assurance regarding the reliability of financial reporting and the preparation of financial statements for external purposes in accordance with generally accepted accounting principles. A company's internal financial control over financial reporting includes those policies and procedures that (1) pertain to the maintenance of records that, in reasonable detail, accurately and fairly reflect the transactions and dispositions of the assets of the Company; (2) provide reasonable assurance that transactions are recorded as necessary to permit preparation of Financial Statements in accordance with generally accepted accounting principles, and that receipts and expenditures of the Company are being made only in accordance with authorizations of Management and Directors of the Company; and (3) provide reasonable assurance regarding prevention or timely detection of unauthorized acquisition, use, or disposition of the Company's assets that could have a material effect on the Financial Statements.

Inherent Limitations of Internal Financial Controls over Financial Reporting

Because of the inherent limitations of internal financial controls over financial reporting, including the possibility of collusion or improper management override of controls, material misstatements due to error or fraud may occur and not be detected. Also, projections of any evaluation of the internal financial controls over financial reporting to future periods are subject to the risk that the internal financial control over financial reporting may become inadequate because of changes in conditions, or that the degree of compliance with the policies or procedures may deteriorate.

Opinion

In our opinion, to the best of our information and according to the explanations given to us, the Parent Company, and its associates company have, in all material respects, an adequate internal financial controls system over financial reporting and such internal financial controls over financial reporting were operating effectively as at 31st March, 2017, based on the internal control over financial reporting criteria established by the Group considering the essential components of internal control stated in the Guidance Note on Audit of Internal Financial Controls Over Financial Reporting issued by the Institute of Chartered Accountants of India.

For M.S. JAGANNATHAN & N. KRISHNASWAMI Chartered Accountants Firm Registration No. 001208S

> K. SRINIVASAN Partner Membership No. 021510

Rajapalaiyam, 25th May, 2017.



CONSOLIDATED BALANCE SHEET AS AT 31st MARCH 2017

		Note	As		As		As	
		No.	31-03-	2017	31-03-	2016	01-04-	2015
	SETS							
(1)		c	24 220 24		10 501 00		17 740 60	
	Property, Plant & Equipments Capital Work-in-Progress	6	21,320.34 6.88		16,581.33 1,470.62		17,748.62 6.88	
	Intangible Assets	6	10.53		8.90		9.99	
	Investment Property	7	6.54		6.73		6.91	
	Investment in Associates	8	15,088.92		13,845.61		12,999.33	
	Financial Assets	0	10,000.02		10,010.01		12,000.00	
	Other Investments	8	0.55		0.55		_	
	Loans	9	10.00		10.00		10.00	
	Other Financial Assets	10	402.96		308.25		160.88	
	Other Non-Current Assets	11	6.95		4.84		4.84	
				36,853.67		32,236.83		30,947.45
(2)	Current Assets							
	Inventories	12	9895.07		6,121.92		5,099.03	
	Financial Assets							
	Trade Receivables	13	1,923.67		1,647.87		2,997.79	
	Cash and Cash Equivalents	14	357.27		281.46		160.34	
	Other Financial Assets	15	127.62		459.71		420.99	
	Other Current Assets	16	1,140.44		3,512.95		718.57	
	Current Tax Assets				60.55		60.55	o 457 of
				13,447.07		12,084.46		9,457.27
	TAL ASSETS			50,297.74		44,321.29		40,404.72
	UITY AND LIABILITIES Equity							
	Equity Share Capital	17	197.33		197.33		197.33	
	Other Equity	18			40.000.00		47 007 45	
	Total Equity		21,001.75	21,199,08	19,329.98	19,527.31	17,637.45	17.834.78
(0)				,		,		,
(2)	Liabilities							
	Non-Current Liabilities							
	Financial Liabilities	10	0.026.00		10 405 40		7 004 07	
	Borrowings	19	8,036.09		10,485.42		7,281.07	
	Provisions	20	144.53		148.31		393.03	
	Deferred Income	21	53.40		56.74		49.66	
	Deferred Tax Liabilities (Net)	22	1,443.56	9,677.58	1,270.41	11,960.88	1,220.19	8,943.95
(3)	Current Liabilities			0,011.00		11,000.00		0,010.00
	Financial Liabilities							
	Borrowings	23	13,870.43		7,826.64		9,291.63	
	Trade Payable	24	1,677.46		696.10		544.29	
	Other Financial Liabilities	25	3,481.10		3,801.22		3,617.14	
	Provisions	26	308.33		284.41		53.35	
	Liabilities for Current Tax		83.76		224.73		119.58	
				19,421.08		12,833.10		13,625.99
	TOTAL EQUITY AND LIABILITIES			50,297.74		44,321.29		40,404.72
Sia	nificant Accounting Policies	5		<u></u>				
	e accompanying notes to the Financial		ts					
	our report annexed							
•	5. JAGANNATHAN & N. KRISHNASWAMI							
	ed Accountants		N.R.K. R	amkumar f	RA.JA	N.K. SH	RIKANTAN	RAJA
	egistration No. 001208S			NG DIRECT		DIREC		10.071
	IVASAN							
artner								
	rship No. 021510							
	aiyam			IASUBRAMA NANCIAL O			ARAJAN	
aianal								

CONSOLIDATED STATEMENT OF PROFIT AND LOSS FOR THE YEAR ENDED 31ST MARCH 2017



		Note No.	For the yea 31-	r ended 03-2017	(Rs. in Lakhs) For the year ended 31-03-2016
	REVENUE				
1	Revenue from Operations	27	24	1,119.76	23,799.25
	Finance Income	28	-	299.41	223.47
ill	Other Income	29		12.26	585.38
IV	Total Revenue (I+II+III)	20	24	4,431.43	24,608.10
	EXPENSES			<u>,</u>	
	Cost of Materials Consumed	30	11	,966.07	11,050.58
	Trade Purchase			749.01	1,707.00
	Changes in Inventories of Finished Goods and Work-in-Pr	ogress 31		(966.94)	(1176.13)
	Excise Duty	0		223.36	239.80
	Employee Benefit Expenses	32	2	2,731.70	2,463.81
	Finance Costs	33		,725.42	1,765.99
	Depreciation	34		,434.31	1,484.04
	Others Expenses	35		5,831.85	5,946.68
v	Total Expenses			3,694.78	23,481.77
VI	Profit Before Tax (IV-V)			736.65	1,126.33
VII	Income Tax Expenses / (Savings)				
	Current Tax - MAT			147.34	239.60
	Income Tax related to Earlier Years				89.50
	Deferred Tax			323.35	201.02
	MAT Credit Entitlement for the Earlier Years Withdrawn			-	92.49
	MAT Credit Entitlement			(150.20)	(234.54)
				320.49	388.07
VIII	Profit After Tax (VI-VII)			416.16	738.26
IX	Share of Net Profit After Tax (PAT) of Associates				
	accounted for using the Equity Method		1	,245.43	1,050.91
Х	Profit for the period (VIII+IX)		1	1,661.59	1,789.17
XI	Other Comprehensive Income				
	Item that will not be reclassified subsequently to Pro-	ofit and Loss			
			•	44.00	(04.02)
	Actuarial Gain / (Loss) on Defined Benefit Obligation (n	iet)		14.02	(24.83)
	Income Tax (Expenses) / Savings			(2.86)	5.06
	Other Comprehensive Income / (Loss) for the year, r	net of tax		11.16	(19.77)
	Share of OCL of Associates accounted for using the ed	quity method		(0.97)	(8.13)
	Total Other Comprehensive Income / (Loss) for the	year, net of ta	x	10.19	(27.90)
XII	Total Comprehensive Income for the year, net of tax	-		1,671.78	1,761.27
XIII	Earnings per Equity Share of Rs. 10/- each	()		84.72	89.26
ЛШ				04.72	09.20
	(Basic & Diluted) (in Rupees) [Refer to Note No.42]				
	Significant Accounting Policies	5			
	See accompanying notes to the Financial Statements				
As no	er our report annexed				
	I.S. JAGANNATHAN & N. KRISHNASWAMI				
		R.K. RAMKUMA	AR RAJA	N.K.	SHRIKANTAN RAJA
Ullari		ANAGING DIRE		DIRE	CTOR
	•				
Firm	RINIVASAN				
Firm K. SF Partn	er				
Firm K. SF Partn Meml	er bership No. 021510	r. Ramasubra	AMANIAN	A. EN	/ARAJAN



		(Rs	. in Lakhs)
		2016-17	2015-16
A. Cash Flow from Operating Activities			
Profit Before Tax		736.65	1,126.33
Adjustments for :			
Depreciation & Amortization Expenses		1,434.31	1,484.04
Interest Paid		1,725.42	1,765.99
Interest Received		(160.45)	(157.87)
Profit / Loss on Sale of Assets		10.64	(558.19)
Operating Profit before Working capital Changes		3,746.57	3,660.30
Adjustments for :			
Gratuity and Government Grants		10.68	(17.75)
Trade Receivables		(275.80)	1,349.92
Loans and Advances		2,607.78	(2,980.61)
Inventories		(3,773.15)	(1,022.89)
Trade Payables & Current Liabilities		529.67	(181.65)
Cash generated from Operations		2,845.75	807.32
Income Tax Refund Received		60.55	-
Income Tax Paid		(140.98)	(123.80)
Net Cash generated from Operating Activities	Α	2,765.32	683.52
D. Cook Flow from Investing Activities			
B. Cash Flow from Investing Activities	`	(1 721 51)	(1 017 02)
Purchase of Fixed Assets (including Capital Work-in-Progress))	(4,734.54)	(1,817.92)
Investment in Shares		-	(0.55)
Sale of Investment		1.15	572.55
Proceeds from Sale of Assets / Investment Property		12.88	14.89
Interest Received		160.45	157.87
Dividend Received			180.68
Net Cash from / (used) in Investing Activities	В	(4,560.06)	(892.48)

CONSOLIDATED CASH FLOW STATEMENT FOR THE YEAR ENDED 31ST MARCH, 2017

Rajapalaiyam 25th May, 2017



			(R	s. in Lakhs)
			31/03/2017	31/03/2016
C. Cash Flow from Financing Activities				
Proceeds from Long Term Borrowings			937.83	6,168.59
Repayment of Long Term Loan			(3,803.03)	(2,659.92)
Proceeds / (Repayment) of Short Term Bo	prrowings (Net)		6,459.66	(1,464.99)
Payment of Dividend and Tax thereon			-	52.25
Interest Paid			(1,725.42)	(1,765.99)
Net cash used in Financing Activities		С	1,869.04	329.94
Net Increase in Cash and Cash Equivale	nt	(A+B+C)	74.30	120.98
Opening balance of Cash and Cash Equ [Refer to Note No. 14]	uivalents	D	271.03	150.05
Closing balance of Cash and Cash Equiv [Refer to Note No. 14]	valents	E	345.33	271.03
Net Increase in Cash and Cash Equivale	nt	(E-D)	74.30	120.98
Earmarked balances with Banks (*)		F	11.94	10.43
Closing Cash and Bank Balances [Refer to Note No. 14]		(E+F)	357.27	281.46
See accompanying notes to the Financial	Statements			
As per our report annexed				
For M.S. JAGANNATHAN & N. KRISHNASWAMI Chartered Accountants Firm Registration No. 001208S	n.r.k. ramkumar Managing Direc		N.K. SHRIKAN DIRECTOR	ITAN RAJA
K. SRINIVASAN Partner				
Membership No. 021510	P.R. RAMASUBRAN	IANIAN	A. EMARAJAN	١

A. EMARAJAN CHIEF FINANCIAL OFFICER COMPANY SECRETARY



CONSOLIDATED STATEMENT OF CHANGES IN EQUITY

Α.	Equity Share Capital	(Rs. in Lakhs)
	Balance as at 01-04-2015	197.33
	Changes in Equity Share Capital during the year 2015-16	-
	Balance as at 31-03-2016	197.33
	Changes in Equity Share Capital during the year 2016-17	-
	Balance as at 31-03-2017	197.33

B. Other Equity

	Res	erves and Surplu	s	Items of OCI	
Particulars	Capital Reserve	General Reserve	Retained Earnings	Re-measurements of Defined Benefit Obligations	Total Other Equity
Other Equity as at 1 st April, 2015	11,895.30	5,558.78	183.38	-	17,637.46
Add: Profit for the financial year 2015-16	_	_	1,789.17	-	1,789.17
Add: Other Comprehensive Income	-	-	-	(27.90)	(27.90)
Total Comprehensive Income	-	-	1,972.55	(27.90)	19,398.73
Less : Residual value of components / Assets whose remaining useful life is nil, net of Deferred Tax	_	(16.53)	_	_	(16.53)
Less: Cash Dividend	-	-	(43.40)	_	(43.40)
Less: Dividend Distribution Tax on Cash Dividend	_	_	(8.83)	_	(8.83)
Less: Transfer to Retained Earnings	-	-	_	27.90	27.90
Add: Transfer from OCI	-	_	(27.90)	-	(27.90)
Less: Transfer to General Reserve	-	-	(900.00)	_	(900.00)
Add: Transfer from Retained Earnings	-	900.00	-	-	900.00
Other Equity as at 31 st March, 2016	11,895.30	6,442.25	992.42	-	19,329.97
Add: Profit for the financial year 2016-17	-	-	1,661.59	-	1,661.59
Add: Other Comprehensive Income	-	-	-	10.19	10.19
Total Comprehensive Income	-	-	2,654.01	10.19	21,001.75
Less: Transfer to Retained Earnings	_	_	-	(10.19)	(10.19)
Add: Transfer from OCI	-	_	10.19	-	10.19
Less: Transfer to General Reserve	_	_	(400.00)	-	(400.00)
Add: Transfer from Retained Earnings	-	400.00		_	400.00
Other Equity as at 31 st March, 2017	11,895.30	6,842.25	2,264.20	_	21,001.75

1. Corporate Information:

The Ramaraju Surgical Cotton Mills Limited (the Parent) is a Public Limited Company domiciled and headquartered in India and incorporated under the provisions of Companies Act. The Registered office of the Company is located at The Ramaraju Surgical Cotton Mills Premises, P.A.C. Ramasamy Raja Salai, Rajapalayam - 626 117, Tamil Nadu, India.

The Company is principally engaged in manufacture of Surgical Dressings, Yarn and Grey Fabrics. The Company is also engaged in generation of electricity from its windmills for its captive consumption.

The Consolidated Financial Statements of the Company for the year ended 31-03-2017 were approved and adopted by Board of Directors of the Company at their meeting held on 25-05-2017.

2. Basis of Preparation of Consolidated Financial Statements (CFS)

- (i) The financial statements for the period upto 31-03-2016 were prepared in accordance with Accounting Standards notified under section 133 of the Companies Act, 2013 read together with Rule 7 of the Companies (Accounts) Rules, 2014 (Previous GAAP). Pursuant to the mandatory requirement for adoption of Ind AS as notified by Ministry of Corporate Affairs (MCA), the Company has prepared its financial statements for the year ended 31-03-2017 in accordance with Indian Accounting Standards (Ind AS) notified under the Companies (Indian Accounting Standards) Rules 2015 as amended from time to time.
- (ii) The significant accounting policies used in preparing the financial statements are set out in Note No. 5.
- (iii) An asset is classified as current when it is expected to be realised or intended to be sold or consumed in the normal operating cycle or held primarily for the purpose of trading or expected to be realised within 12 months after the reporting period or cash or cash equivalents unless restricted from being exchanged or used to settle a liability 12 months after the reporting period. All other assets are classified as non-current.
- (iv) A liability is classified as current when it is expected to be settled in normal operating cycle or held primarily for the purpose of trading or due for settlement within 12 months after the reporting period or there is no unconditional right to defer the settlement of the liability for at least 12 months after the reporting period. All other liabilities are classified as non-current.
- (v) The Company has considered its operating cycle as 12 months for the purpose of Current or Non-current classification of assets and liabilities.
- (vi) The consolidated financial statements are presented in Indian Rupees rounded to the nearest Lakhs with two decimals. The amount below the round off norm adopted by the Company is denoted as Rs.0.00 Lakhs.
- (vii) Pursuant to General Circular No.39/2014 dated 14-10-2014 issued by the Ministry of Corporate Affairs that the disclosures made already under the Separate financial statements are not merely repeated and thus the disclosures that are relevant arising out of consolidation have only been presented.



(viii) The CFS comprises the financial statements of The Ramaraju Surgical Cotton Mills Limited and its Associate Companies. The list of Companies which are included in consolidation and the Company's holding and voting rights therein are as under:

Name of the Company	% of Holding 8	Voting Rights
	2016-17	2015-16
M/s The Ramco Cements Limited	1.52	1.52
M/s Ramco Industries Limited	0.16	0.16
M/s Ramco Systems Limited	0.05	0.05
M/s Rajapalayam Mills Limited	1.83	1.83
M/s Sri Vishnu Shankar Mill Limited	0.75	0.75
M/s Ontime Industrial Services Limited	9.35	9.35
M/s Ramco Wind Farm Limited	5.85	7.00
M/s Sri Harini Media Limited	4.74	7.83
M/s Shri Harini Textiles Limited	49.67	49.67

(ix) The Financial Statements of above Associates Companies have not been audited for the year ended March 31, 2017 and have been consolidated on the basis of the accounts as certified by their respective Management.

3. Principles of Consolidation

- a) Associates are the entities over which the Company has significant influence. Investments in Associates are accounted for using equity method of accounting.
- b) While preparing these consolidated financial statements, the Company has first prepared its opening Balance Sheet as at 01-04-2015, the date of transition to Ind AS. Ind AS 101 provides the option to apply Ind AS 103 prospectively from the transition date. This provides relief from full retrospective application that would require restatement of all business combinations prior to transition date. This exemption is also available for investments in Associates. The Company has elected to apply the equity method of accounting for investments made in Associates prospectively from the transition date i.e. 01-04-2015. In accordance with Ind AS 101, the deemed cost of Goodwill / Capital Reserve has been computed as the difference at the date of transition to Ind AS (01-04-2015) between:
 - I. The Company's share of fair value of net assets of Associates; and
 - II. The Company's cost in the separate financial statements of its investment in the Associates.
- c) Under equity method of accounting, the investments are initially recognized at the fair value of net asset of Associate Company and adjusted thereafter to recognize the Company's share of post-acquisition profits or losses of the Associate in the profit and loss and the Company's share of other comprehensive income of the Associate in other comprehensive income of the Company.
- d) Dividend received or receivable from Associates are recognized as a reduction in the carrying amount of the Investment.
- e) Unrealised gains on transactions between the group and its associates and joint ventures are eliminated to the extent of the group's interest in these entities. Unrealised losses are



also eliminated unless the transaction provides evidence of an impairment of the asset transferred. Accounting policies of equity accounted investees have been changed where necessary to ensure consistency with the policies adopted by the group.

- f) The carrying amount of equity accounted investments are tested for impairment in accordance with the policy described in Note (N) below.
- g) The CFS has been prepared using uniform accounting policies for like transactions and other events in similar circumstances and is presented, to the extent possible, in the same manner as the Company's Separate financial statements.

4. First time adoption of Ind AS

The financial statements for the year ended 31-03-2017 are the first financial statements prepared in accordance with Ind AS. Since the Company has not presented consolidated financial statements under previous GAAP, the reconciliation and description of the effect of transition from previous GAAP to Ind AS on Equity, Statement of Profit and Loss and Cash Flow are not applicable. The Balance Sheet as on the date of transition has been prepared in accordance with Ind AS 101 - First time adoption of Indian Accounting Standards (Ind AS). All applicable Ind AS were applied consistently and retrospectively in preparation of the first Ind AS Financial Statements with certain mandatory exceptions and voluntary exemptions for the specific cases as provided under Ind AS 101.

Estimates

The estimates in accordance with Ind AS at the date of transition to Ind AS shall be consistent with estimates made for the same date in accordance with previous GAAP unless there is objective evidence that those estimates were in error.

The Company has not made any changes to estimates made in accordance with previous GAAP.

a) The mandatory exceptions for retrospective application as provided under Ind AS 101 that are applicable to the Company are as below:

Mandatory Exceptions under Ind AS 101	Applicability / Compliance
Derecognition of previously recognised financial as	ssets / financial liabilities
An entity shall apply the derecognition requirements in Ind AS 109 prospectively for transactions occurring on or after the date of transition to Ind AS.	
Hedge accounting	
At the date of transition to Ind AS, an entity shall measure all derivatives at fair value and eliminate all deferred losses and gains arising on derivatives that were reported in accordance with previous GAAP as if they were assets or liabilities.	hedging relationship that meets the qualifying criteria for Hedge
An entity shall not reflect in its opening Ind AS Balance Sheet a hedging relationship that does not qualify for hedge accounting in accordance with Ind AS 109.	



Mandatory Exceptions under Ind AS 101	Applicability / Compliance
Classification and measurement of financial assets	
Classification and measurement of financial assets shall be made on the basis of the facts and circumstances that exist at the date of transition to Ind AS.	The Company has evaluated the facts and circumstances existing on the date of transition to Ind AS for the purpose of classification and measurement of financial assets and accordingly has classified and measured financial assets on the date of transition.
Impairment of Financial Assets	
Impairment requirements under Ind AS 109 should be applied retrospectively based on the reasonable and supportable information that is available on transition date without undue cost or effort.	The Company has applied impairment requirements retrospectively.
Government Loans	
A first-time adopter shall classify all Government loans received as a financial liability or any equity instrument in accordance with Ind AS 32, Financial Instruments Presentation. If a first-time adopter did not, under its previous GAAP, recognise and measure a government loan at a below market rate of interest on a basis of consistent with Ind AS requirements, it shall use its previous GAAP carrying amount of the loan at the date of transition to Ind AS as the carrying amount of the loan in the opening Ind AS Balance sheet. An entity shall apply Ind AS 109 to the measurement of such loans after the date of transition to Ind AS. An entity shall apply the requirements of Ind AS 109 and Ind AS 20 Accounting for Government Grants and Disclosure of Government loans existing at the date of transition to Ind AS and shall not recognise the corresponding benefit of the Government loan at a below market rate of interest as a Government grant.	The Company has opted to apply the fair value measurements for the loans availed at a concessional rate prospectively and accordingly, the Company has used its previous GAAP carrying amount of the loan at the date of transition to Ind AS as the carrying amount of the loan in the opening Ind AS Balance Sheet.



b) The voluntary exemptions for retrospective application as provided under Ind AS 101 that are applicable to the Company are as below:

Voluntary Exemption under Ind AS 101	Applicability / Option exercised
Deemed Cost	
An entity may elect to measure an item of property, plant and equipment and intangible asset at the date of transition to Ind AS at its fair value and use that fair value as deemed cost at that date or may measure the items of property, plant and equipment, intangibles by applying Ind AS retrospectively or use the carrying amount under Previous GAAP on the date of transition as deemed cost.	with the carrying amount for all of its property, plant and equipment and intangible assets measured as per Previous GAAP and use that as its deemed cost as at the date of
Investments in Subsidiary and Associates	
An entity is required to account for its investments in subsidiaries, joint ventures and associates either (a) at cost; or (b) in accordance with Ind AS 109. Such cost shall be cost as per Ind AS 27 or deemed cost. The deemed cost of such an investment shall be its fair value on the date of transition to Ind AS or Previous GAAP carrying amount at that date.	its investment in subsidiaries / associates as per the previous GAAP carrying amount as at the date of transition to Ind AS.
Designation of previously recognised financial inst	truments
An antitu many design at an investment in an anyity	

An entity may designate an investment in an equity instrument as at fair value through other comprehensive income (FVTOCI) in accordance with Ind AS 109 on the basis of facts and circumstances that exist at the date of transition to Ind AS.

5. Basis of Measurement

The financial statements have been prepared on accrual basis under historical cost convention except for certain financial instruments (Refer Note 5.S - Accounting Policy for Financial Instruments) and defined benefit plan assets which are measured at fair value.

A. Inventories

- (i) Raw-materials, Stores & Spares, Fuel, Packing materials etc., are valued at cost, including the cost incurred in bringing the inventories to their present location and condition after providing for obsolescence and other losses or net realisable value whichever is lower. However, these items are considered to be realisable at cost, if the finished products, in which they will be used, are expected to be sold at or above cost.
- (ii) Process stock is valued at cost including the cost of conversion with systematic allocation of production and administration overheads, or net realisable value whichever is lower.

(iii) Finished goods are valued at cost or net realisable value whichever is lower. Cost includes cost of conversion and other costs incurred in bringing the inventory to their present location and condition. Finished goods include stock-in-trade also which comprises cost of purchase and other cost incurred in bringing the inventories to the present location and condition.

Net realisable value is the estimated selling price in the ordinary course of business less estimated costs of completion and estimated costs necessary to make the sale.

B. Cash Flow Statement

THE RAMARAJU SURGICAL COTTON

MILLS LIMITED

- (i) Cash flows are presented using indirect method, whereby profit / (loss) before tax is adjusted for the effects of transactions of non-cash nature and any deferrals or accruals of past or future cash receipts or payments.
- (ii) Cash comprises cash on hand and demand deposits with banks. Cash equivalents are short-term balances less than 3 months, highly liquid investments that are readily convertible into cash.
- (iii) Bank borrowings are generally considered to be financing activities. However, where bank overdrafts which are repayable on demand form an integral part of an entity's cash management, bank overdrafts are included as a component of cash and cash equivalents for the purpose of Cash flow statement.

C. Dividend distribution to Equity Shareholders

Final dividend distribution to Shareholders is recognised in the period in which the dividends are approved by the Shareholders. Any interim dividend paid is recognised on approval by Board of Directors. Dividend together with applicable taxes is recognised directly in Equity.

D. Income Taxes

- Current tax is the amount of tax payable on the taxable income for the year as determined in accordance with the applicable tax rates, the provisions of the Income Tax Act, 1961 and other applicable tax laws.
- (ii) Minimum Alternate Tax (MAT) paid in accordance with the tax laws, which gives future economic benefits in the form of adjustment to future tax liability, is recognised as an asset viz., MAT Credit Entitlement to the extent there is convincing evidence that the Company will pay normal Income tax and it is highly probable that future economic benefits associated with it will flow to the Company during the specified period. The Company reviews the "MAT Credit Entitlement" at each Balance Sheet date and writes down the carrying amount of the same to the extent there is no longer convincing evidence to the effect that the Company will pay normal Income tax during the specified period.
- (iii) Current tax assets and liabilities are offset, when the Company has legally enforceable right to set off the recognised amounts and intends to settle the asset and the liability on a net basis.

- (iv) Deferred tax is recognised using the balance sheet approach on temporary differences between the tax bases of assets and liabilities and their carrying amounts for financial reporting at the reporting date.
- (v) Deferred tax assets and liabilities are measured at the tax rates that are expected to apply in the year where the asset is realised or the liability is settled, based on tax rates (and tax laws) that have been enacted or substantively enacted at the reporting date.
- (vi) Both current tax and deferred tax relating to items recognised outside the Profit or Loss is recognised either in "Other Comprehensive Income" or directly in "Equity" as the case may be.
- (vii) Deferred tax assets and liabilities are offset if such items relate to taxes on income levied by same governing tax laws and the Company has legally enforceable right for such set off.

E. Property, Plant and Equipments (PPE)

- (i) PPEs are stated at cost of acquisition or construction (net of CENVAT / VAT wherever applicable) less accumulated depreciation / amortisation and impairment losses if any, except freehold land which is carried at cost. The cost comprises of purchase price, borrowing cost if capitalisation criteria are met and directly attributable cost of bringing the asset to its working condition for the intended use.
- (ii) The Company identifies the significant parts of plant and equipment separately which are required to be replaced at intervals. Such parts are depreciated separately based on their specific useful lives. The cost of replacement of significant parts are capitalised and the carrying amount of replaced parts are de-recognised. When each major inspection / overhauling is performed, its cost is recognised in the carrying amount of the item of property, plant and equipment as a replacement if the recognition criteria are satisfied. Any remaining carrying amount of the cost of the previous inspection/overhauling (as distinct from physical parts) is de-recognised.
- (iii) Other expenses on fixed assets, including day-to-day repair and maintenance expenditure and cost of replacing parts that does not meet the capitalisation criteria in accordance with Ind AS 16 are charged to the Statement of Profit and Loss for the period during which such expenses are incurred.
- (iv) The present value of the expected cost for the decommissioning of PPE after its use, if materially significant, is included in the cost of the respective asset when the recognition criteria are met.
- (v) The Company believes that the useful lives of the significant parts of certain class of PPE on best estimate basis upon technical estimate, as detailed below, that are

different from the useful lives prescribed under Part C of Schedule II of the Companies Act, 2013:

Type of Plant and Machinery	Useful life of such components ranging from
Textile Machineries / Equipment	10 to 25 Years
Wind Mills	22 to 30 Years
HFO & DG Sets	12 to 25 Years
Electrical Machineries	3 to 25 years

- (vi) PPE acquired in full or part exchange for another asset are recorded at the fair market value or the net book value of the asset given up, adjusted for any balancing cash transaction. Fair market value is determined either for the assets acquired or asset given up, whichever is more clearly evident.
- (vii) PPEs are eliminated from the financial statements on disposal or when no further benefit is expected from its use and disposal. Gains or losses arising from disposal, measured as the difference between the net disposal proceeds and the carrying amount of such assets, are recognised in the Statement of Profit and Loss. Amount receivable towards PPE that are impaired and derecognized in the financial statements, are recognized in Statement of Profit and Loss, when the recognition criteria are met.
- (viii) Depreciation is the systematic allocation of the depreciable amount of an asset over its useful life on a straight line method. The depreciable amount for assets is the cost of an asset, or other amount substituted for cost, less 5% being its residual value, except for process control systems whose residual value is considered as Nil.
- (ix) Depreciation for PPE on additions is calculated on pro-rata basis from the date of such additions. For deletion / disposals, the depreciation is calculated on pro-rata basis up to the date on which such assets have been discarded / sold.
- (x) The residual values, useful lives and methods of depreciation of property, plant and equipment are reviewed at each reporting date and adjusted prospectively, if appropriate.

F. Capital Work in progress

Capital work in progress includes cost of property, plant and equipment under installation, under development including related expenses and attributable interest as at the reporting date.

G. Leases

- (i) The determination of whether an arrangement is, or contains, a lease is based on the substance of the arrangement at the inception date whether fulfilment of arrangement is dependent on the use of a specific asset and the arrangement conveys a right to use the asset.
- (ii) The lease arrangements where the risks and rewards incidental to ownership of an asset substantially vests with the Lessor are recognised as operating lease. Operating lease receipts and payments are recognised in the Statement of Profit and Loss on accrual basis as per the lease terms. The Company do not have any finance leases.

H. Revenue Recognition

(i) Revenue is recognised to the extent that it is probable that the economic benefits will flow to the Company and the revenue can be reliably measured.

(ii) Revenue from Operations

a) Sale of products

Revenue is recognised at the fair value of consideration received or receivable upon transfer of significant risks and rewards of ownership of goods which coincides with the delivery of goods. It comprises of invoice value of goods, after deducting discounts, volume rebates and applicable taxes on sale. It also excludes value of self-consumption.

b) Power generated from Windmills

Power generated from windmills that are covered under wheeling & banking arrangement with TANGEDCO are consumed at Mills. The monetary values of such power generated that are captively consumed are not recognised as revenue.

The value of unadjusted units available if any, at the end of the financial year and sold to the Electricity Board at an agreed rate/ Tariff rate are recognised and shown as Income from Wind Mills.

c) Income from Job Work

Income from job work is recognized on the basis of work executed as per the contract / agreement.

(iii) Other Income

- a) Interest income is recognised using the Effective Interest Rate (EIR) method. EIR is the rate that exactly discounts the estimated future cash payments or receipts over the expected life of the financial instrument or a shorter period where appropriate, the gross carrying amount of the financial asset or to the amortised cost of a financial liability.
- b) Rental income from operating lease on investment properties is recognised on a straight line basis over the term of the relevant lease, unless the escalation is in the nature of compensation for cost inflation.
- c) Value of Carbon credits are recognised when the Company's right to receive the same is established.
- d) Scrap sales is recognised at the fair value of consideration received or receivable upon transfer of significant risk and rewards. It comprises of invoice value of goods and after deducting applicable taxes on sale.
- e) Government grants are recognised at fair value when there is reasonable assurance that the Company will comply with the conditions attaching to them and the grants will be received.



I. Employee Benefits

- (i) Short-term employee benefits viz., Salaries and Wages are recognized as an expense at the undiscounted amount in the Statement of Profit and Loss for the year in which the related service is rendered.
- (ii) Defined Contribution Plan viz., Contributions to Provident Fund and Superannuation Fund are recognized as an expense in the Statement of Profit and Loss for the year in which the employees have rendered services.
- (iii) The Company contributes monthly to Employees' Provident Fund & Employees' Pension Fund administered by the Employees' Provident Fund Organisation, Government of India, at 12% of employees' basic salary. The Company has no further obligations.
- (iv) The Company also contributes for superannuation a sum equivalent to 15% of the officer's eligible annual basic salary. Out of the said 15% contribution, a sum upto Rs.1.50 Lakhs per annum is remitted to The Ramaraju Surgical Cotton Mills Limited Officers' Superannuation Trust Fund administered by trustees and managed by LIC of India. The balance amount, if any, is paid as salary. There are no further obligations in respect of the above contribution plan.
- (v) The Company has its own Defined Benefit Plan viz., an approved Gratuity Fund. It is in the form of lump sum payments to vested employees on resignation, retirement, death while in employment or on termination of employment, for an amount equivalent to 15 days' basic salary for each completed year of service. Vesting occurs upon completion of five years of continuous service. The Company makes annual contributions to "The Ramaraju Surgical Cotton Mills Limited Employees' Gratuity Fund" administered by trustees and managed by LIC of India, based on the Actuarial Valuation by an independent external actuary as at the Balance Sheet date using Projected Unit Credit method.
- (vi) The Company provides for expenses towards compensated absences provided to its employees. The expense is recognized at the present value of the amount payable determined based on an independent external actuarial valuation as at the Balance Sheet date, using Projected Unit Credit method.
- (vii) Re-measurement of net defined benefit asset / liability comprising of actuarial gains or losses arising from experience adjustments and changes in actuarial assumptions are charged / credited to 'Other Comprehensive Income' in the period in which they arise and immediately transferred to retained earnings. Other costs are accounted in the Statement of Profit and Loss.

J. Government Grants

- (i) Government grants are recognised at fair value on accrual basis where there is a reasonable assurance that the grant will be received and all the attached conditions are complied with.
- (ii) In case of revenue related grant, the income is recognised on a systematic basis over the period for which it is intended to compensate an expense and is disclosed under "Other operating revenue" or netted off against corresponding expenses wherever appropriate. Receivables of such grants are shown under "Other Financial Assets". Export benefits are accounted for in the year of exports based on eligibility and when

there is no uncertainty in receiving the same. Receivables of such benefits are shown under "Other Financial Assets".

- (iii) In case of grant relates to an asset, it is recognised as income over the expected useful life of the related asset.
- (iv) Interest subsidy under Technology Up-gradation Fund Scheme (TUFS) is recognised on accrual basis and credited to the Interest and Finance cost.
- (v) Power Subsidy under Industrial Investment Promotion Policy of Andhra Pradesh is credited to the Power & Fuel cost.
- (vi) Other subsidies under Industrial Investment Promotion Policy of Andhra Pradesh are credited to Industrial Promotion Assistance under Note No. 29 "Other Income".

K. Foreign Currency Transactions

- (i) The financial statements are presented in Indian Rupees, which is also the Company's functional currency.
- (ii) All transactions in foreign currency are recorded on initial recognition at their functional currency exchange rates prevailing on that date.
- (iii) Monetary assets and liabilities in foreign currencies outstanding at the reporting date are translated to the functional currency at the exchange rates prevailing on the reporting date and the resultant gains or losses are recognised during the year in the Statement of Profit and Loss.
- (iv) Non-monetary items which are carried at historical cost denominated in foreign currency are reported using the exchange rates at the date of transaction.

L. Borrowing Costs

- (i) Borrowing cost include interest computed using Effective Interest Rate method, amortisation of ancillary costs incurred and exchange differences arising from foreign currency borrowings to the extent they are regarded as an adjustment to the interest cost.
- (ii) Borrowing costs that are directly attributable to the acquisition, construction, production of a qualifying asset are capitalised as part of the cost of that asset which takes substantial period of time to get ready for its intended use. The Company determines the amount of borrowing cost eligible for capitalisation by applying capitalisation rate to the expenditure incurred on such cost. The capitalisation rate is determined based on the weighted average rate of borrowing cost applicable to the borrowings of the Company which are outstanding during the period, other than borrowings made specifically towards purchase of the qualifying asset. The amount of borrowing cost that the Company capitalises during the period does not exceed the amount of borrowing cost incurred during that period. All other borrowings cost are expensed in the period in which they occur.

M. Earnings Per Share

- (i) Earnings per share is calculated by dividing the Net profit after tax by the weighted average number of equity shares outstanding during the year.
- (ii) Where an item of income or expense which is otherwise required to be recognised in the Statement of Profit and Loss is debited or credited to Equity, the amount in



respect thereof is suitably adjusted in Net profit for the purpose of computing Earnings per share.

(iii) The Company do not have any potential equity shares.

N. Impairment of Non-Financial Assets

- (i) The carrying values of assets include property, plant and equipment, investment properties, cash generating units and intangible assets are reviewed for impairment at each Balance Sheet date, if there is any indication of impairment based on internal and external factors.
- (ii) Non-financial assets are treated as impaired when the carrying amount of such asset exceeds its recoverable value. After recognition of impairment loss, the depreciation for the said assets is provided for remaining useful life based on the revised carrying amount, less its residual value if any, on straight line basis.
- (iii) An impairment loss is charged to the Statement of Profit and Loss in the year in which an asset is identified as impaired.
- (iv) An impairment loss is reversed when there is an indication that the impairment loss may no longer exist or may have decreased.

O. Provisions, Contingent Liabilities and Contingent Assets

- (i) Provisions involving substantial degree of estimation in measurement are recognised when there is a present obligation as a result of past events and it is probable that there will be an outflow of resources embodying economic benefits in respect of which a reliable estimate can be made.
- (ii) Provisions are discounted if the effect of the time value of money is material, using pre-tax rates that reflects the risks specific to the liability. When discounting is used, an increase in the provisions due to the passage of time is recognised as finance cost. These provisions are reviewed at each Balance Sheet date and adjusted to reflect the current best estimates.
- (iii) Insurance claims are accounted on the basis of claims admitted or expected to be admitted and to the extent that the amount recoverable can be measured reliably and it is reasonable to expect ultimate collection. Any subsequent change in the recoverability is provided for. Contingent Assets are neither recognised nor disclosed.
- (iv) Contingent liability is a possible obligation that may arise from past events and its existence will be confirmed only by occurrence or non-occurrence of one or more uncertain future events not wholly within the control of the Company or it is not probable that an outflow of resources embodying economic benefits will be required to settle the obligation and the same are not recognised but disclosed in the financial statements.

P. Intangible Assets

(i) The costs of computer software acquired and its subsequent improvements are capitalised. Internally generated software is not capitalized and the expenditure is recognized in the Statement of Profit and Loss in the year in which the expenditure is incurred.

 (ii) Intangible Assets are amortised over their estimated useful life on straight line method. The estimated useful lives of intangible assets are assessed by the internal technical team as given below:

Nature of Intangible Assets	Estimated useful life
Computer software	6 years

- (iii) The intangible assets that are under development phase are carried at cost including related expenses and attributable interest and are recognised as Intangible assets under development.
- (iv) The residual values, useful lives and methods of depreciation of intangible asset are reviewed at each reporting date and adjusted prospectively, if appropriate.

Q. Investment Properties

- (i) An investment in land or buildings both furnished and unfurnished, which are held for earning rentals or capital appreciation or both rather than for use in the production or supply of goods or services or for administrative purposes or sale in the ordinary course of business, are classified as investment properties.
- (ii) Investment properties are stated at cost, net of accumulated depreciation and impairment loss, if any except freehold land which is carried at cost.
- (iii) Depreciation on investment properties are calculated on straight-line method based on useful life of the significant components as detailed below:

Asset type	Useful life
Buildings under Investment properties	60 years

- (iv) Investment properties are eliminated from the financial statements on disposal or when no further benefit is expected from its use and disposal. Gains or losses arising from disposal, measured as the difference between the net disposal proceeds and the carrying amount of such investment properties, are recognised in the Statement of Profit and Loss. Amount receivable towards investment properties that are impaired and derecognized in the financial statements, are recognized in Statement of Profit and Loss, when the recognition criteria are met.
- (v) The residual values, useful lives and methods of depreciation of investment properties are reviewed at each reporting date and adjusted prospectively, if appropriate.

R. Operating Segments

The company prepares its segment information in conformity with accounting policies adopted for preparing and presenting the financial statements of the company as a whole.

The Company identifies business segment as the primary segment. Under the primary segment, there are four reportable segments viz., Textiles, Surgicals, Fabrics and Power generation from Windmills.



Segments were identified considering the nature of the products, the differing risks and returns as per Ind AS 108 (Segment Reporting).

The inter-segment transfers of units of power from windmills are recognized at the applicable tariff rates of the electricity boards for the purpose of segment reporting as per the relevant accounting standard.

Costs are allocated to the respective segment based upon the actual incidence of respective cost. Unallocated items include general other income and expenses which are not allocated to any business segment.

S. Financial Instruments

- (i) A financial instrument is any contract that gives rise to a financial asset of one entity and a financial liability or equity instrument of another entity.
- (ii) Financial assets and liabilities are offset and the net amount is presented in the Balance Sheet when and only when the Company has a legal right to offset the recognised amounts and intends either to settle on a net basis or to realise the assets and settle the liabilities simultaneously.
- (iii) The Company initially determines the classification of financial assets and liabilities. After initial recognition, no re-classification is made for financial assets which are categorised as equity instruments at Fair Value through Other Comprehensive Income (FVTOCI) and financial assets / liabilities that are specifically designated as Fair Value through Profit or Loss (FVTPL). However, other financial assets are re-classifiable when there is a change in the business model of the Company. When the Company reclassifies the financial assets, such reclassifications are done prospectively from the first day of the immediately next reporting period. The Company does not restate any previously recognised gains, losses including impairment gains or losses or interest.

T. Financial Assets

- (i) Financial assets comprise of investments in equity, trade receivables, cash and cash equivalents and other financial assets.
- (ii) Depending on the business model (i.e) nature of transactions for managing those financial assets and its contractual cash flow characteristics, the financial assets are initially measured at fair value and subsequently measured and classified at:
 - a) Amortised Cost; or
 - b) Fair Value through Other Comprehensive Income (FVTOCI); or
 - c) Fair Value through Profit or Loss (FVTPL)

Amortised cost represents carrying amount on initial recognition at fair value plus or minus transaction cost.

(iii) The Company has evaluated the facts and circumstances on date of transition to Ind AS for the purpose of classification and measurement of financial assets. Accordingly, financial assets are measured at FVTPL except for those financial assets whose contractual terms give rise to cash flows on specified dates that represents



solely payments of principal and interest thereon, are measured as detailed below depending on the business model:

Classification	Business Model
Amortised cost	The objective of the Company is to hold and collect the contractual cash flows till maturity. In other words, the Company do not intend to sell the instrument before its contractual maturity to realise its fair value changes.
FVTOCI	The objective of the Company is to collect its contractual cash flows and selling financial assets.

(iv) Investment in equity of associates are carried at cost (i.e) previous GAAP carrying amount as the date of transition to Ind AS. The Company has exercised an irrevocable option at time of initial recognition to measure the changes in fair value of other equity investments at FVTOCI. Accordingly, the Company classifies its financial assets for measurement as below:

Classification	Name of Financial Assets
Amortised cost	Trade receivables, Loans and advances to employees and related parties, deposits, IPA receivable, interest receivable, unbilled revenue and other advances recoverable in cash or kind.
FVTOCI	Equity investments in companies other than Associates as an option exercised at the time of initial recognition.
FVTPL	Forward exchange contracts.

(v) Financial assets are derecognised (i.e) removed from the financial statements, when its contractual rights to the cash flows expire or upon transfer of the said assets. The Company also derecognises when it has an obligation to adjust the cash flows arising from the financial asset with third party and either upon transfer of:

a. significant risk and rewards of the financial asset, or

b. control of the financial asset

However, the Company continue to recognise the transferred financial asset and its associated liability to the extent of its continuing involvement, which are measured on the basis of retainment of its rights and obligations of financial asset. The Company has applied the de-recognition requirements prospectively.

- (vi) Upon derecognition of its financial asset or part thereof, the difference between the carrying amount measured at the date of recognition and the consideration received including any new asset obtained less any new liability assumed shall be recognised in the Statement of Profit and Loss.
- (vii) For impairment purposes, significant financial assets are tested on individual basis at each reporting date. Other financial assets are assessed collectively in groups that



share similar credit risk characteristics. Accordingly, the impairment testing is done retrospectively on the following basis:

Name of Financial Asset	Impairment Testing Methodology
Trade Receivables	Expected Credit Loss model (ECL) is applied. The ECL over lifetime of the assets are estimated by using a provision matrix which is based on historical loss rates reflecting current conditions and forecasts of future economic conditions which are grouped on the basis of similar credit characteristics such as nature of industry, customer segment, past due status and other factors that are relevant to estimate the expected cash loss from these assets.
Other Financial Assets	When the credit risk has not increased significantly, 12 month ECL is used to provide for impairment loss. When there is significant change in credit risk since initial recognition, the impairment is measured based on probability of default over the life time. If, in a subsequent period, credit quality of the instrument improves such that there is no longer a significant increase in credit risk since initial recognition, then the entity reverts to recognising impairment loss allowance based on 12 month ECL.

U. Financial Liabilities

- (i) Financial liabilities comprise of Borrowings from Banks, Trade payables, Derivative financial instruments and other financial liabilities.
- (ii) The Company measures its financial liabilities as below:

Measurement Basis	Name of Financial Liabilities
Amortised Cost	Borrowings, Trade payables, Interest accrued, Unclaimed / Disputed dividends, Security deposits and other financial liabilities not for trading.
FVTPL	Foreign Exchange Forward Contracts being derivative contracts do not qualify for hedge accounting under Ind AS 109 and other financial liabilities held for trading.

- (iii) Financial liabilities are derecognised when and only when it is extinguished (i.e) when the obligation specified in the contract is discharged or cancelled or expired.
- (iv) Upon de-recognition of its financial liabilities or part thereof, the difference between the carrying amount of a financial liability that has been extinguished or transferred to another party and the consideration paid including any non-cash assets transferred or liabilities assumed is recognised in the Statement of Profit and Loss.

V. Fair Value Measurement

- (i) Fair value is the price that would be received to sell an asset or paid to transfer a liability in an orderly transaction between market participants at the measurement date.
- (ii) The fair value of an asset or a liability is measured using the assumptions that the market participants would use when pricing the asset or liability, assuming that the market participants act in the economic best interest.
- (iii) All assets and liabilities for which fair value is measured are disclosed in the financial statements are categorised within fair value hierarchy based on the lowest level input that is significant to the fair value measurement as a whole. The fair value hierarchy is described as below:
 - Level 1: Unadjusted quoted prices in active markets for identical assets or liabilities
 - Level 2: Valuation techniques for which the lowest level inputs that are significant to the fair value measurement are directly or indirectly observable.
 - Level 3: Valuation techniques for which the lowest level inputs that are significant to the fair value measurement are unobservable.
- (iv) For assets and liabilities that are recognised in the Balance Sheet on a recurring basis, the company determines whether transfers have occurred between levels in the hierarchy by reassessing categorisation at the end of each reporting period (i.e) based on the lowest level input that is significant to the fair value measurement as a whole.
- (v) For the purpose of fair value disclosures, the company has determined the classes of assets and liabilities based on the nature, characteristics and risks of the assets or liabilities and the level of the fair value hierarchy as explained above.
- (vi) The basis for fair value determination for measurement and / or disclosure purposes is detailed below:

a) Investments in Equity

The fair value is determined by reference to their quoted prices at the reporting date. In the absence of the quoted price, the fair value of the equity is measured using valuation techniques.

b) Forward Exchange Contracts

The fair value of forward exchange contracts is based on the quoted price if available; otherwise it is estimated by discounting the difference between contractual forward price and current forward price for the residual maturity of the contract using government bond rates.

W. Significant Estimates and Judgements

The preparation of the financial statements requires management to make judgements, estimates and assumptions that affect the reported amounts of revenues, expenses, assets and liabilities and the accompanying disclosures, and the disclosure of contingent liabilities. Actual results could vary from these estimates. The estimates and underlying assumptions are reviewed on an on-going basis. Revisions to accounting estimates are recognised in the period in which the estimate is revised if the revision effects only that period or in the period of the revision or future periods, if the revision affects both current and future years.

Accordingly, the management has applied the following estimates / assumptions / judgements in preparation and presentation of financial statements:

(i) Property, Plant and Equipment, Intangible Assets and Investment Properties

The residual values and estimated useful life of PPEs, Intangible Assets and Investment Properties are assessed by technical team duly reviewed by the management at each reporting date. Wherever the management believes that the assigned useful life and residual value are appropriate, such recommendations are accepted and adopted for computation of depreciation/amortisation. Also, management judgement is exercised for classifying the asset as investment properties or vice versa.

(ii) Current Taxes

Calculations of income taxes for the current period are done based on applicable tax laws and management's judgement by evaluating positions taken in tax returns and interpretations of relevant provisions of law.

(iii) Deferred Tax Asset (Including MAT Credit Entitlement)

Significant management judgement is exercised by reviewing the deferred tax assets at each reporting date to determine the amount of deferred tax assets that can be retained / recognised, based upon the likely timing and the level of future taxable profits together with future tax planning strategies.

(iv) Contingent Liabilities

Management judgement is exercised for estimating the possible outflow of resources, if any, in respect of contingencies / claims / litigations against the Company as it is not possible to predict the outcome of pending matters with accuracy.

(v) Impairment of Trade Receivables

The impairment for financial assets are done based on assumptions about risk of default and expected loss rates. The assumptions, selection of inputs for calculation of impairment are based on management judgement considering the past history, market conditions and forward looking estimates at the end of each reporting date.

(vi) Impairment of Non-Financial Assets (PPE / Intangible Assets / Investment Properties)

The impairment of non-financial assets is determined based on estimation of recoverable amount of such assets. The assumptions used in computing the recoverable amount are based on management judgement considering the timing of future cash flows, discount rates and the risks specific to the asset.

(vii) Defined Benefit Plans and Other Long Term Benefits

The cost of the defined benefit plan and other long term benefits, and the present value of such obligation are determined by the independent actuarial valuer. Management believes that the assumptions used by the actuary in determination of the discount rate, future salary increases, mortality rates and attrition rate are reasonable. Due to the complexities involved in the valuation and its long term nature, this obligation is highly sensitive to changes in these assumptions.

(viii) Fair Value Measurement of Financial Instruments

When the fair values of financial assets and financial liabilities could not be measured based on quoted prices in active markets, management uses valuation techniques including the Discounted Cash Flow (DCF) model, to determine its fair value. The inputs to these models are taken from observable markets where possible, but where this is not feasible, a degree of judgement is exercised in establishing fair values. Judgements include considerations of inputs such as liquidity risk, credit risk and volatility.

(ix) Interests in Other Entities

Significant management judgement is exercised in determining the interests in other entities. The management believes that wherever there is significant influence over certain companies belong to its group, such companies are treated as Associate Companies even though it holds less than 20% of the voting rights.

THE RAMARAJU SURGICAL COTTON MILLS LIMITED

NOTES FORMING PART OF CONSOLIDATED FINANCIAL STATEMENTS

NOTE NO. 6

PROPERTY, PLANT AND EQUIPMENT

											(Rs. in Lakhs)
	Year		Gross Block	Block			Depreciation	iation		Net	Net Block
Particulars		As at the beginning of the year	Additions	Deductions	As at the end of the year	As at the beginning of the year	For the year (Note No. 34)	Deductions	As at the end of the year	As at the end of the year	As at beginning of the year
Tangible Assets			+	Ť			+	+	+		
Land	2016-17	548.45	•	00.0	548.44		•	•	•	548.44	548.45
	2015-16	548.45	•	•	548.45			•	•	548.45	548.45
Buildings	2016-17	4,310.28	1,550.42	•	5,860.70	1,425.11	149.28	•	1,574.39	4,286.31	2,885.17
	2015-16	4,279.42	30.86	•	4,310.28	1,256.28	168.83	•	1,425.11	2,885.17	3,023.14
Plant and Machinery	2016-17	23,651.79	4,261.19	48.15	27,864.83	11,471.12	1,048.34	26.50	12,492.96	15,371.87	12,180.67
	2015-16	23,533.49	256.38	138.08	23,651.79	10,564.03	1,011.38	124.84	11,471.12	12,180.67	12,969.46
Electrical Machinery	2016-17	2,137.34	307.08	•	2,444.42	1,295.13	208.07	•	1,503.20	941.22	842.21
	2015-16	2,117.53	19.81		2,137.34	1,008.97	281.43		1,295.13	842.21	1,108.56
Furniture & Office Equipments	2016-17	239.40	23.43	•	262.83	205.86	9.16	•	215.02	47.81	33.54
	2015-16	234.31	5.16	0.07	239.40	197.81	8.12	0.07	205.86	33.54	36.50
Vehicles	2016-17	194.62	53.94	19.61	228.95	103.32	18.69	17.75	104.26	124.69	91.30
	2015-16	153.21	41.97	0.56	194.62	90.70	13.00	0.38	103.32	91.30	62.51
Total - Tangible Assets	2016-17	31,081.88	6,196.06	67.76	37,210.17	14,500.54	1,433.54	44.25	15,889.83	21,320.34	16,581.33
	2015-16	30,866.41	354.18	138.71	31,081.88	13,117.79	1,482.76	125.29	14,500.54	16,581.33	17,748.62
Intangible Assets:											
Computer Software	2016-17	209.48	2.21	•	211.69	200.58	0.58	•	201.16	10.53	8.90
	2015-16	209.48	•		209.48	199.48	1.10		200.58	8.90	9.99
(c) The Common has and the first of the firs	totod to				- deciment						

as per the FAQ issued by Accounting Standard Board of ICAI, the above information regarding gross block of assets, accumulated depreciation under (a) The Company has opted to use previous GAAP carrying amount as deemed cost as at the date of transition to Ind AS (i.e. As on 1-4-2015). However, Previous GAAP is an additional disclosure and the same is not considered for subsequent recognition and/or measurement purposes.

(b) No Borrowings cost have been capitalised for both current and previous year.

(c) All the fixed assets have been pledged by way of pari-passu first charge as security for long-term borrowings and second charge for short-term borrowings Note No. 19 & 23.



					(Rs. i	n Lakhs)
	•	As at		As at		As at
NOTE NO. 7	31.	-03-2017	31	1-03-2016	0'	1-04-2015
INVESTMENT PROPERTY						
Building						
As at the beginning of the year		8.72		8.72		8.72
Less:						
Accumulated depreciation as at the beginning of the year	1.99		1.81		1.62	
Depreciation for the year	0.19		0.18		0.19	
Accumulated depreciation as at the end of the year		2.18		1.99		1.81
Total Investment Property	-	6.54		6.73		6.91
For investment property existing as on 1 st April 201 i.e. the date of transition to Ind AS, the company h used Indian GAAP carrying amount as deemed cos	as					
Information regarding income and expenditure of Investment property						
Rental Income from Investment Properties						
Direct Operating Expenses		_		_		_
Profit arising from Investment Properties before	-					
Depreciation and indirect expenses		0.00		0.00		0.00
Less: Depreciation		0.19		0.18		0.19
Loss arising from Investment Properties before indirect expenses	-	0.19		0.18		0.19



NOTE NO. 8

A. INVESTMENT IN ASSOCIATES

A. INVESTMENT IN ASSOCIATES					(Rs. in Lakhs
			As at	As at	As at
Name of the Company	No. of	Total face	31-03-2017	31-03-2016	01-04-2015
	Shares	Value	Fair Value	Fair Value	Fair Value
			Cost	Cost	Cost
Investment in Equity Instruments					
1) Quoted					
The Ramco Cements Limited	36,24,000	36.24	12,717.57	11,709.19	11,031.46
Ramco Industries Limited	1,35,880	1.36	152.71	121.26	94.98
Ramco Systems Limited	12,739	1.27	83.45	83.02	82.01
Rajapalayam Mills Limited	135,200	13.52	1,306.18	1,040.30	887.09
Sub-Total (1)			14,259.91	12,953.77	12,095.54
2) Unquoted					
Sri Vishnu Shankar Mill Limited	11,200	1.12	21.14	11.29	5.60
Ontime Industrial Services Limited	26,300	2.63	31.21	27.37	20.86
Ramco Windfarms Limited	5,85,000	5.85	46.28	16.95	14.84
Sri Harini Textiles Limited	14,90,000	149.00	(70.72)	15.70	12.58
Shri Harini Media limited	60,00,500	60.01	(38.90)	(19.46)	9.91
Sub-Total (2)			(10.99)	81.84	63.79
Investment in Preference Share	s, Non Trade				
Shri Harini Media limited -					
9% Non Convertible	84,00,000	840.00	840.00	840.00	840.00
Redeemable Preference share					
Aggregate Value of Total Investme	ent		15,088.92	13,845.61	12,999.33
Aggregate Value of:					
Quoted Investments - Carrying	value		14,259.91	12,953.77	12,095.54
Market	Value		25,781.44	15,171.45	12,122.80
Unquoted Investments - Cost			829.01	891.84	903.79
B. OTHER INVESTMENT					
ARS Energy Pvt Limited	200	275.00	0.55	0.55	-

NOTE NO. 9

FINANCIAL ASSETS - (NON CURRENT)	LOANS AND ADVANCES			
Unsecured, considered good				
Loans and advances to related parties* [<i>Refer to Note no 42</i>]		10.00	10.00	10.00



			(Rs. in Lakhs)
	As at	As at	As at
	31-03-2017	31-03-2016	01-04-2015
NOTE NO. 10			
OTHERS FINANCIAL ASSETS - (NON CURRENT)			
Unsecured, Considered good			
Security Deposits with Electricity Board / Others	402.96	308.25	160.88
NOTE NO. 11			
OTHER NON CURRENT-ASSETS			
Advance to Others	6.95	4.84	4.84
NOTE NO. 12			
(Valued at Lower of Cost or Net Realisable Value)	2 050 05	0 5 4 7 0 4	4 400 5
Finished goods Raw Materials - Cotton & Cotton Waste	3,059.65	2,547.91	1,460.54
	5,688.41 218.99	2,893.78 207.41	3,068.62 185.8
Stores and Spares Work-in-Progress	928.02	472.82	384.06
work-in-riogiess	9,895.07	6,121.92	5,099.03
	3,035.07	0,121.92	3,033.00
Note: The total carrrying amount in Inventories as at re	porting date has beer	pledged as security for	or Borrowings.
NOTE NO. 13			
TRADE RECEIVABLES			
Unsecured and considered good			
Trade Receivables Less than six Months	1,923.67	1,647.87	2,997.79
a) Trade receivables are non-interest bearing and are g	generally on terms of	30 to 35 days.	
b) No trade receivable are due from directors or other of			
person. Nor any trade or other receivable are due fro	m firms of private com	panies respectively in v	which any directo
is a partner, a director or a member.			
c) The total carrying amount of trade receivables has b	een pledged as secur	ity for Borowings.	
NOTE NO. 14			
CASH AND BANK BALANCES	0.00	4 77	
Cash on Hand	2.33	1.77	4.39
Balance with Banks	400 70	440 70	100.11
In Current Account	199.79	140.76	106.18
In Deposit Account for Margin Money	143.21	128.50	39.48
In Unclaimed Dividend Warrant Account	11.94	10.43	10.29
	357.27	281.46	160.34
For the purpose of the statement of cash flows, cash a	nd cash equivalents o	comprise the following:	
	0.00	4 77	4.00

Cash on Hand	2.33	1.77	4.39
Balance with Banks			
In Current Account	199.79	140.76	106.18
In Deposit Account for Margin Money	143.21	128.50	39.48
	345.33	271.03	150.05



			(Rs. in Lakhs)
	As at	As at	As at
	31-03-2017	31-03-2016	01-04-2015
NOTE NO. 15			
OTHER FINANCIAL ASSETS (CURRENT)			
Government Grants Receivable	116.12	442.76	407.64
Security Deposit	11.50	11.50	11.50
Insurance Claim receivable		5.45	1.85
	127.62	459.71	420.99
NOTE NO. 16			
OTHER CURRENT ASSETS			
Unsecured, considered good			
Advance to Suppliers / Others	522.58	2,955.27	173.17
Accrued Income	405.31	366.37	407.64
Prepaid Expenses	152.70	148.85	108.08
Other Current Assets	59.85	42.46	29.68
	1,140.44	3,512.95	718.57
NOTE NO. 17			
EQUITY SHARE CAPITAL			
Authorised			
30,00,000 Equity Shares of Rs.10/- each (PY: 30,00,000 Equity Shares of Rs. 10/- each)	300.00	300.00	300.00
Issued, Subscribed and Fully Paid-up			
19,73,280 Equity Shares of Rs.10/- each	197.33	197.33	197.33
(PY: 19,73,280 Equity Shares of Rs. 10/- each)			

a. Issued, Subscribed and Fully Paid-up Shares includes 18,08,280 Shares of Rs. 10/- each were allotted as fully paid Bonus Shares by Capitalisation of Reserves.

b. Reconciliation of the number of shares outstanding

Particulars	As at 31.03.2017		As at 31.03.2016		As at 01.04.2015	
Failloulais	No of Shares	Amount	No of Shares	Amount	No of Shares	Amount
Number of shares at the beginning	1,973,280	197.33	1,973,280	197.33	1,973,280	197.33
Number of Shares at the end	1,973,280	197.33	1,973,280	197.33	1,973,280	197.33

c. Rights / Restrictions attached to Equity Shares

The Company has one class of equity shares having a face value of Rs. 10/- each. Each Shareholder is eligible for one vote per share held. The Company declares and pays dividend in Indian Rupees. In the event of liquidation of the Company, the equity sharehoders will be entitled to receive remaining assets of the Company, after distribution of all perferential amounts. The distribution will be in proportion to the number of equity shares held by the shareholders.



d. Details of Shareholders holding more than 5 percent in the Company

	As at 31.03.2017		As at 31.03.2016		As at 01.04.2015	
Particulars	No. of	% of	No. of	% of	No. of	% of
	Shares	holding	Shares	holding	Shares	holding
Smt. Nalina Ramalakshmi	676,190	34.27	676,190	34.27	675,490	34.23

e. Aggregate number of Equity Shares allotted as fully paid up by way of bonus shares during the last 5 years : 9,86,640

			(Rs. in Lakhs)
	As at	As at	As at
	31-03-2017	31-03-2016	01-04-2015
NOTE NO. 18			
OTHER EQUITY			
Capital Reserve	11,895.30	11,895.30	11,895.30
General Reserve	6,842.25	6,442.25	5,558.78
Retained Earnings	2,264.20	992.43	183.38
	21,001.75	19,329.98	17,637.45

Capital Reserve

Represents the difference between the shares alloted to the Share Holders of Transferor Company and Net Worth acquired from Transferor Company as per scheme of Amalgamation.

General Reserve

The general reserve is used from time to time to transfer profits from retained profits. There is no policy of regular transfer.

Retained Earnings

Represents that portion of the net income of the Company that has been retained by the Company.

Cash Dividends on Equity Shares Declared and Paid:

Dividend @ Rs. 1.20 per share for 31-03-2015	-	23.68
Distribution Tax on Dividend	-	4.82
Interim Dividend @ Rs. 1.00 per share for 31-03-2016	-	19.73
Distribution Tax on Interim Dividend	_	4.02
Dividend on Equity Shares:*		
Proposed Dividend @ Rs. 0.50 per share for 31-03-2017	9.87	-
Distribution Tax on Proposed Dividend	2.01	_
	11.88	52.25

Proposed Dividend on equity shares are subject to approval at the annual general meeting and are not recognised as a liability (including DDT thereon) as at 31st March, 2017.



			(Rs. in Lakhs)
	As at	As at	As at
	31-03-2017	31-03-2016	01-04-2015
NOTE NO. 19			
NON-CURRENT BORROWINGS			
Secured			
Term Loan from Banks	8,036.09	10,485.42	7,281.07

a) Term Loan from Banks are secured by *pari-passu* first charge on the fixed assets of the Company and *pari-passu* second charge on the current assets of the Company.

- b) Out of above Term Loan from Canara Bank Rs.2091.89 Lakhs (PY Rs.3097.91 Lakhs) are backed by Corporate Guarantee of M/s Rajapalayam Mills Limited.
- c) The Term Loans from Banks are repayable in quarterly installments. The year wise repayment Term Loans are as follows:

Year	Amount	Amount	Amount
2016-17	-	_	2,995.00
2017-18	-	3,297.62	1,932.00
2018-19	2,852.41	2,872.36	1,500.44
2019-20	1,924.77	2,057.67	708.54
2020-21	1,517.63	1,564.80	145.09
2021-22	1,335.48	692.97	_
2022-23	379.56	_	_
2023-24	26.24	_	_
	8,036.09	10,485.42	7,281.07
DTE NO. 20			
ROVISION (NON - CURRENT)			
ovision for Employee benefits efer to Note No. (40)]	144.53	148.31	
DTE NO. 21			
FERRED INCOME			
overnment Grants	53.40	56.74	49.66

THE RAMARAJU SURGICAL COTTON MILLS LIMITED

			(Rs. in Lakhs)
	As at	As at	As at
	31-03-2017	31-03-2016	01-04-2015
NOTE NO. 22			
DEFERRED TAX LIABILITY (NET)			
Deferred Tax Liability			
Tax effect on difference between book depreciation and depreciation under the Income Tax Act, 1961	3,599.21	3,222.54	3,387.84
Deferred Tax Asset	0,000.21	0,222.04	0,007.04
Tax effect on unabsorbed depreciation under			
Income Tax Act, 1961	(106.98)	(76.99)	(434.95)
Tax effect on Provision for Bonus and Leave Encashment	(122.37)	(99.04)	(98.65)
MAT Credit Entitlement	(1,926.30)	(1,776.10)	(1,634.05)
Net Deferred Tax Liability	1,443.56	1,270.41	1,220.19
Opening Balance as on 1 st April Tax income / (Expense) during the period recognised in Profit and Loss MAT Credit Entitlement recognised in Proift and Loss / adjusted against Current Tax	1,270.41 323.35 (150.20)	1,220.19 192.27 (142.05)	1,125.88 169.56 (75.25)
Closing Balance as on 31 st March	1,443.56	1,270.41	1,220.19
NOTE NO. 23			
CURRENT BORROWINGS			
Secured			
Loan Repayable on Demand from Banks*	10,548.63	4,845.54	5,903.22
Unsecured, Considred good			
Loan Repayable on Demand from Banks	2,499.96	2,085.19	3,206.49
Loan from Other Parties	0.34	0.35	0.36
Loan from Related Parties	821.50	895.56	181.56
[Refer to Note No.42]			
	13,870.43	7,826.64	9,291.63

* Loan Repayable on Demand from Banks are secured by *pari-passu* first charge on the current assets of the Company and *pari-passu* second charge on the fixed assets of the Company.



			(Rs. in Lakhs)
	As at 31-03-2017	As at 31-03-2016	As at 01-04-2015
NOTE NO. 24			
TRADE PAYABLE			
Trade Payables	1677.46	696.10	544.29
Terms and conditions of the above Financial Liabilities	:		
Trade payables are non-interest bearing and are normally settled on 10 to 30 days.	,		
There are no dues to micro and small enterprises as at 31-03-2017 (PY: Rs. NIL). This information as required to be disclosed under the Micro, Small and Medium Enterprises Development Act, 2006 has been determined to the extent such parties have been identified on the basis of information available with the Company.	e e t		
NOTE NO. 25			
OTHER CURRENT FINANCIAL LIABILITIES			
Current Maturities of Long Term Loans	2,575.89	2,989.67	2,700.43
Unpaid Dividends	11.94	20.48	10.29
Ramaraju Memorial Fund	351.46	332.46	298.46
Liabilites for Other Finance	541.81	458.61	607.96
	3,481.10	3,801.22	3,617.14
NOTE NO. 26			
PROVISIONS, CURRENT			
Provision for Employee Benefits	308.33	284.41	53.35



			(Rs.	in Lakhs)
		2016-17		2015-16
NOTE NO. 27				
REVENUE FROM OPERATION				
Sale of Products				
Yarn	17,942.99		18,889.80	
Surgical Dressings	3,671.26		3,653.21	
Fabrics	1,523.60		470.94	
Waste Cotton	814.07		675.50	
		23,951.92		23,689.45
Other Operating Revenues				
Export Incentive		89.26		70.82
Jobwork Charges Received		78.58		38.98
		24,119.76		23,799.25
NOTE NO. 28				
FINANCE INCOME				
Interest Receipts		160.45		157.87
Exchange Gain on Foreign Currency Transactions		138.96		65.60
		299.41		223.47
NOTE NO. 29				
OTHER INCOME				
Rent Receipts		3.70		13.98
Carbon Credit Sale		-		0.29
Government Grants		3.34		7.38
Miscellaneous Income		5.22		5.54
Profit on Sale of Property, Plant and Equipment & Investments				558.19
		12.26		585.38
NOTE NO. 30				
COST OF MATERIALS CONSUMED				
Raw Materials Consumed				
Yarn				
Cotton & Cotton Waste		9,090.85		9,081.79
Surgical Drassings				
Surgical Dressings		1 207 50		1 205 04
Cotton, Cotton Waste, Grey Fabrics etc.,		1,297.59		1,395.04
Fabrics				
Yarn Consumed		1,577.63		573.75
		11,966.07		11,050.58



		(Rs	. in Lakhs)
	2016-1	7	2015-16
NOTE NO. 31			
CHANGES IN INVENTORIES OF FINISHED GOODS			
AND WORK- IN-PROGRESS			
Opening Stock			
Finished Goods	2,547.91	1,460.54	
Work-in-Progress	472.82 3,020.7	3 384.06	1,844.60
Closing Stock			
Finished Goods	3,059.65	2,547.91	
Work-in-Progress	928.02 3,987.6	7 472.82	3,020.73
Net (Increase) / Decrease in Stock	(966.94	<u>4)</u>	(1,176.13)
NOTE NO. 32			
EMPLOYEE BENEFITS			
Salaries, Wages and Bonus	2,345.8	2	2,137.16
Contribution to Provident and Other Funds	233.3	8	232.02
Staff and Labour Welfare Expenses	152.5	0	94.63
	2,731.7	0	2,463.81
NOTE NO. 33			
FINANCE COST			
Interest on Debts and Borrowings	1,653.6	8	1,689.01
Other Borrowing Costs		-	-
Exchange Fluctuation (Net) applicable to Finance Costs	71.7	4	76.98
	1,725.4	2	1,765.99
NOTE NO. 34			
DEPRECIATION			
Depreciation of Property, Plant and Equipments	1,433.5	4	1,482.64
Amortization of Intangible Assets	0.5		1.22
Depreciation on Investment Properties	0.1		0.18
	1,434.3	_	1,484.04

THE RAMARAJU SURGICAL COTTON MILLS LIMITED

			in Lakhs)	
		2016-17		2015-16
NOTE NO. 35				
OTHER EXPENSES				
Manufacturing Expenses				
Power and Fuel	2,593.61		2,870.66	
Packing Materials	661.65		696.76	
Job Work Charges Paid	179.86		75.45	
Repairs to Buildings	80.19		93.65	
Repairs to Plant and Machinery	547.33		567.89	
Repairs - General	473.72	4,536.36	459.90	4,764.31
Establishment Expenses		.,		.,
Managing Directors Remuneration	197.62		144.19	
Rates and Taxes	86.13		61.51	
Postage and Telephone	17.69		19.95	
Printing and Stationery	10.61		10.13	
Travelling Expenses	76.93		46.97	
Vehicle Maintenance	59.80		57.18	
Insurance	61.19		48.62	
Directors Sitting Fees	8.33		8.59	
Rent	29.21		24.27	
Audit and Legal Expenses	16.91		19.05	
Miscellaneous Expenses	82.73		86.30	
Loss on Sale of Property, Plant and Equipments	10.64		-	
Corporate Social Responsibility Expenses	25.91	683.70	36.45	563.21
Selling and Distribution Expenses				
Sales Commission	295.56		331.54	
Export Expenses	53.24		27.56	
Other Selling Expenses	262.99		260.06	
		611.79		619.16
		5,831.85		5,946.68
NOTE NO. 36				
AUDITORS REMUNERATION				
As Auditor				
Audit Fee		1.20		1.20
Tax Audit Fee		0.30		0.30
Scrutinizer Fee		0.25		0.25
In other capacity:				
Taxation Matters		0.30		0.40
Other Services (Certification Fees)		0.50		0.70
		2.55		2.85



		(Rs. in Lakhs)
	2016-17	2015-16
NOTE NO. 37		
NCOME TAX		
Reconciliation Tax Expenses and Accounting Profit		
Accounting Profit before Income Tax	736.65	1307.01
At India's statutory Income Tax Rate of 21.3416 % (2016 : 21.3416%)	147.34	239.60
Adjustments as per Income Tax Act	2.86	(5.06)
let effective income tax	150.20	234.54
Adjustment of Tax in respected previous Year	-	89.50
Net effective Income tax reported in Profit & Loss	150.20	324.04
MAT Credit		
Net effective Income Tax	150.20	324.04
MAT Credit Withdrawn for earlier years	-	181.99
MAT Credit	-	-
MAT Credit recognised in Profit and Loss	150.20	142.05
Deferred Tax Recognised in the Statement of Profit and Loss		
Fax effect on difference between book depreciation and		
lepreciation under the Income Tax Act, 1961	376.67	(156.55)
fax effect on unabsorbed depreciation under Income Tax Act, 1961	(29.99)	357.96
fax effect on Provision for Bonus and Leave Encashment	(23.33)	(0.39)
	323.35	201.02
As at	As at	As at
31-03-2017	31-03-2016	01-04-2015
NOTE NO. 38		
COMMITMENTS		
Estimated amount of contracts remaining to be executed on		
capital account and not provided for (net of capital advances) 6.08	6.08	6.08
Demands / Claims not acknowledged as Debts in respect		
of matters in appeals relating to -		
Parent 96.26		92.50
Parent's share in Associates 1,543.99	1,485.36	1,418.82
IOTE NO. 39		
CONTINGENT LIABILITIES		
Guarantees given by the bankers on behalf of company 159.70	282.60	157.50



NOTE NO. 40

As per Ind AS 19, the disclosures pertaining to "Employee Benefits" are given below: **Defined Contribution Plan:**

		(Rs. in Lakhs)
	2016-17	2015-16
Employer's Contribution to Provident Fund	60.40	55.25
Employer's Contribution to Superannuation Trust Fund	11.44	7.93
Details of the post retirement gratuity plan (Funded) are as follows: Movements in the present value of define benefit obligation:		
Opening defined Benefit Obligation	485.05	440.55
Current Service Cost	37.28	32.74
Interest Cost	36.69	32.82
Actuarial (Gain) / Loss	(-) 12.60	18.41
Benefits Paid	(-) 29.32	(-) 39.47
Closing Defined Benefit obligation	517.10	485.05
Movement in the Present Value of Plan Assets:		
Opening Fair Value of Plan Assets	439.29	384.76
Expected return on Plan Assets	35.90	31.17
Actuarial Gain / (Loss)	1.42	(-) 6.42
Employer Contribution Benefits Paid	71.35	69.24
Closing Fair Value of Plan Assets	(-) 29.32 518.64	(-) 39.47 439.29
Closing Fail value of Flair Assets	510.04	439.29
The amount included in the Statement of Financial position arising from the entity's obligation in respect of its define benefit plans:		
Fair Value of Plan Assets	518.64	485.05
Present Value of Obligation	517.10	439.29
Present Value of Funded Defined Obligation	1.54	45.76
Cost of Define Benefit Plan:		
Current Service Cost	37.28	32.74
Interest Cost	0.79	1.65
Net Cost Recognized in the Income Statement	38.07	34.39
Expected Return on Plan Assets (To the extent it does not		
represent an adjustment to Interest Cost)	(-)1.42	6.42
Actuarial (Gain) / Loss	(-)12.60	18.41
Net Cost recognized in the Other Comprehensive Income	(-)14.02	24.83
Major Categories of Plan Assets:		
GOI Securities	-	-
Funds with LIC	516.16	437.22
Others	2.48	2.06
	518.64	439.28
Actuarial assumptions: Discount Rate P.A.	7 000/	7.80%
	7.20% 5.00%	7.80% 5.00%
Rate of Escalation in Salary P.A.	5.00%	5.00%



Estimate of Expected Benefit payments

		(Rs. in Lakhs)
Particulars	31-03-2017	31-03-2016
Year 1	77.00	96.41
Year 2	84.50	98.04
Year 3	59.95	69.46
Year 4	54.28	61.29
Year 5	58.81	52.85
Next 5 Years	240.35	201.02
Quantitative Sensitivity Analysis for Significant Assumptions		
0.50% Increase in Discount Rate	38.52	36.41
0.50% Decrease in Discount Rate	41.04	38.19
0.50% Increase in Salary Growth Rate	41.13	38.30
0.50% Decrease in Salary Growth Rate	38.42	36.31
Details of Leave Encashment Plan (Unfunded) are as follows:		
Movement in the Present Value of Define Benefit Obligation:	2016-17	2015-16
Opening Defined Benefit Obligation	123.28	118.95
Current Service Cost	15.15	13.90
Interest Cost	9.40	8.87
Actuarial (Gain) / Loss	2.29	(-) 7.91
Benefits Paid	(-) 5.58	(-) 10.53
Closing Defined Benefit Obligation	144.54	123.28
Movement in the Present Value of Plan Assets:		
Opening Fair Value of Plan Assets	NIL	NIL
Expected Return on Plan Assets	NIL	NIL
Actuarial Gain / (Loss)	NIL	NIL
Employer Contribution	5.58	10.53
Benefits Paid	(-) 5.58	(-) 10.53
Closing Fair Value of Plan Assets	NIL	NIL
Actual Return of Plan Assets:		
Expected Return of Plan Assets	NIL	NIL
Actuarial Gain / (Loss) on Plan Assets	NIL	NIL
Actual Return on Plan Assets	NIL	NIL



			(Rs. in Lakhs)
	31-03-2017	31-03-2016	
The amount included in the Statement of Financial position arising from the entity's Obligation in respect of its Define Benefit Plans:			
Fair Value of Plan Assets		NIL	NIL
Present Value of Obligation		144.53	123.28
Present Value of Funded Define Obligation		144.53	232.91
Cost of Define Benefit Plan:			
Current Service Cost		15.15	13.90
Interest Cost		9.40	8.87
Actuarial (Gain) / Loss		2.29	(-) 7.91
Net Cost Recognized in the Income Statement		26.84	14.86
Major Categories of Plant Assets:			
GOI Securities		NIL	NIL
Funds with LIC		NIL	NIL
Bank Balance		NIL	NIL
Total		NIL	NIL
Actuarial Assumptions:			
Discount Rate P.A.		7.80%	7.80%
Rate of Escalation in Salary P.A.		5.00%	5.00%
Estimate of Expected Benefit Payments			
Year 1		30.22	22.99
Year 2		20.20	28.87
Year 3		14.52	14.36
Year 4		12.40	13.36
Year 5		39.15	10.96
Next 5 Years		34.95	45.03
Quantitative Sensitivity Analysis for Significant Assum	ptions		
0.50% Increase in Discount Rate		17.45	14.84
0.50% Decrease in Discount Rate		18.46	15.48
0.50% Increase in Salary Growth Rate		18.47	15.48
0.50% Decrease in Salary Growth Rate		17.44	14.83



NOTE NO. 41

Disclosure of Interests in Associates under equity method

Name of the Company	Location	Principal activities of Business
Material Associates:		
M/s. The Ramco Cements Limited (TRCL)	India	Manufacture of Building materials
M/s. Rajapalayam Mills Limited (RML)	India	Manufacturer of Cotton yarn
Immaterial Associates:		
M/s. Sri Vishnu Shankar Mill Limited (SVSM)	India	Manufacturer of Cotton yarn
M/s. Ontime Industrial Services Limited (OTISL)	India	Goods transport services
M/s. Sri Harini Textiles Limited (SHT)	India	Manufacturer of Cotton yarn
M/s. Shri Harini Media Limited (SHML)	India	Publications
M/s. Ramco Windfarms Limited (RWF)	India	Generation of Wind Energy

Name of the Company	% (of Shareholding as	at
Name of the Company	31-03-2017	31-03-2016	01-04-2015
M/s. The Ramco Cements Limited	1.52	1.52	1.52
M/s. Ramco Industries Limited	0.16	0.16	0.16
M/s. Ramco Systems Limited	0.05	0.05	0.05
M/s. Rajapalayam Mills Limited	1.83	1.83	4.07
M/s. Sri Vishnu Shankar Mill Limited	0.75	0.75	0.75
M/s. Ontime Industrial Services Limited	9.35	9.35	9.35
M/s. Sri Harini Textiles Limited	49.67	49.67	49.67
M/s. Shri Harini Media Limited	4.74	7.83	16.44
M/s. Ramco Windfarms Limited	5.85	7.00	7.00

Summarised financial information for Associates :

The summarized consolidated financial statements of the material associates are as below: (Rs. in Lakhs)

Balance Sheet	Non- Current Assets	Investment in Associates	Current Assets	Non Current Liabilities	Current Liabilities	Total Equity
As at 31-03-2017						
The Ramco Cements Limited	5,46,481.00	18,392.00	1,42,178.00	1,24,763.00	2,02,548.00	3,79,740.00
Rajapalayam Mills Limited	33,648.45	1,29,279.54	21,031.44	10,709.09	24,426.41	1,48,823.83
As at 31-03-2016						
The Ramco Cements Limited	5,44,022.00	16,989.00	1,33,418.00	1,77,720.00	2,03,325.00	3,13,384.00
Rajapalayam Mills Limited	34,654.64	1,18,235.72	17,133.54	13,959.24	21,801.32	1,34,262.84
As at 01-04-2015						
The Ramco Cements Limited	5,49,646.00	16,836.00	1,27,502.00	2,42,972.00	1,78,953.00	2,72,059.00
Rajapalayam Mills Limited	35,227.02	1,10,483.35	16,461.21	14,007.74	23,532.58	1,24,631.26

Note: The above financial information is amended to determine the share of interest in associates.



Profit and Loss	The Ramco C	The Ramco Cements Limited		Rajapalayam Mills Limited		
FIOIL and Loss	31-03-17	31-03-16	31-03-17	31-03-16		
Total Revenue	4,62,125.00	4,21,488.00	41,457.17	39,955.23		
Profit Before Tax	85,691.00	66,292.00	3,785.26	1,488.26		
Tax Expenses	20,270.00	13,166.00	250.16	589.27		
Profit After Tax	65,421.00	53,126.00	3,535.10	898.99		
Share of Profit in Associate	977.00	1,406.00	10,984.35	9,353.36		
Other Comprehensive Income	40.00	(204.00)	(54.87)	(29.58)		
Share of OCI of Associate	(82.00)	(96.00)	42.49	(98.01)		
Total Comprehensive Income	66,356.00	54,232.00	14,507.07	10,124.76		
Esir value of Investmente (Po. in Lakha)						

Name of the Material Associates	Fair value of	of Investments (Re	s. in Lakhs)
Name of the Material Associates	31-03-2017	31-03-2016	01-04-2015
The Ramco Cements Limited	12,717.57	11,709.19	11,031.46
Rajapalayam Mills Limited	1,306.18	1,040.30	887.09

Share of contingent Liabilities in respect of associates

Name of the material Associates	31-03-2017	31-03-2016	01-04-2015
The Ramco Cements Limited	1,526.14	1,462.26	1,385.56
Rajapalayam Mills Limited	11.39	12.08	24.68

Reconciliation to the carrying amount of investment in associates as on 31-03-2017 and 31-03-2016:

Profit and Loss	The Ramco C	ements Limited Rajapalayam Mills L		Mills Limited
	31-03-17	31-03-16	31-03-17	31-03-16
Entity's TCI	66,356.00	54,232.00	14,507.07	10,124.76
Entity's Adjusted TCI	66,288.00	55,535.90	14,547.19	10,242.91
Effective Shareholding %	1.52	1.52	1.83	1.83
Associates Share of Profit / OCI	1,008.38	840.81	(10.15)	(126.91)
Less: Unrealised profit on inter-company Transactions (net of tax)	_	_	_	_
Amount Recognized in P & L	1,008.38	840.81	(10.15)	-
Reconciliation				
Opening Carrying Amount	11,709.19	11,031.46	743.65	887.07
Less: Treasury Share Adjustment	_	_	_	_
Add: Fair Value of Corporate Guarantee Obligation Given	_	_	_	_
Add: Associate's Share of Profit / OCI	1,008.38	840.81	(10.15)	(126.91)
Less: Dividend Received	-	163.08	-	16.51
Net Carrying Amount	12,717.57	11,709.19	733.50	743.65

Notes: 1) Adjusted TCI represents total comprehensive income of the entity after eliminating effects of reciprocal interests and unrealized profits.

2) Effective shareholdings represent the aggregate of direct holding and indirect holding through fellow associates. The Group's aggregate share of profit and other comprehensive income in its individually immaterial associates are furnished below:

Aggregate amounts of Group's share of:	31-03-2017	31-03-2016
Profit after Tax	(29.71)	17.66
Other Comprehensive Income	(0.72)	(1.23)
Total Comprehensive Income	(30.43)	16.43



NOTE NO. 42

EARNINGS PER SHARE

Particulars	31-03-2017	31-03-2016
Net profit after tax (Rs. in Lakhs) (A)	1671.78	1761.27
Weighted average number of Equity shares (In Lakhs) (B)	19.73	19.73
Nominal value per equity share (in Rs)	10.00	10.00
Basic & Diluted Earnings per share (A) / (B) in Rs.	84.72	89.26

Note: Treasury share of Rs. 180 shares (PY: 180 shares) computed based on holdings through fellow associates.

NOTE NO. 43

RELATED PARTY TRANSACTIONS

Information on names of Related parties and nature of Relationship as required by Ind AS 24 on Related party disclosures for the year ended 31st March, 2017:

a. Associates Company

Name of the Company	Country of	% of	Shareholding	as at
Name of the Company	Incorporation	31-03-2017	31-03-2016	01-04-2015
M/s. The Ramco Cements Limited	India	1.52	1.52	1.52
M/s. Ramco Industries Limited	India	0.16	0.16	0.16
M/s. Ramco Systems Limited	India	0.05	0.05	0.05
M/s. Rajpalayam Mills Limited	India	1.83	1.83	4.07
M/s. Sri Vishnu Shankar Mill Limited	India	0.75	0.75	0.75
M/s. Ontime Industrial Services Limited	India	9.35	9.35	9.35
M/s. Sri Harini Textiles Limited	India	49.67	49.67	49.67
M/s. Shri Harini Media Limited	India	4.74	7.83	16.44
M/s. Ramco Windfarms Limited	India	5.85	7.00	7.00

b. Key Managerial Personnel (including KMP under Companies Act, 2013)

Name of the Key Management Personnel	Designation
Shri P.R. Ramasubrahmaneya Rajha *	Chairman
Smt. Nalina Ramalakshmi	Managing Director
Shri P.R. Venketrama Raja	Non-Executive Director
Shri N.R.K. Ramkumar Raja	Managing Director
Shri P.R. Ramasubramanian	Chief Financial Officer
Shri A. Emarajan	Secretary
Shri N.K. Shrikantan Raja	Non-Executive Director
Shri P.J. Alaga Raja	Independent Director
Shri S. Kanthimathinathan	Non-Executive Director
Justice Shri P.P.S. Janardhana Raja	Independent Director
Shri V. Santhana Raman	Independent Director
Shri P.J. Ramkumar Rajha	Independent Director

* Demised on 11-05-2017



c. Relatives of Key Managerial Personnel

Name of the Relative of KMP	Relationship
Smt. Saradha Deepa	Daughter of Shri P.R. Ramasubrahmaneya Rajha
Smt. R. Chittammal	Sister of Shri P.R. Ramasubrahmaneya Rajha
Shri P.V. Abhinav Ramasubramaniam Raja	Son of Shri P.R. Venketrama Raja
Smt. Nalina Ramalakshmi	Daughter of Shri P.R. Ramasubrahmaneya Rajha
Smt. P.V. Nirmala	Wife of Shri P.R. Venketrama Raja
Smt. B. Sri Sandhya Raju	Daughter of Shri P.R. Venketrama Raja
Shri N.K. Ramasamy Raja	Brother of Shri N.R.K. Ramkumar Raja
Shri N.K. Shrikantan Raja	Brother of Shri N.R.K. Ramkumar Raja
Shri N.R.K. Venkatesh Raja Brother of Shri N.R.K. Ramkumar Raja	
Smt. P.S. Ramani Devi	Sister of Shri N.R.K. Ramkumar Raja

d. Companies over which KMP/Relatives of KMP exercise significant influence

- M/s. Thanjavur Spinning Mill Limited
- M/s. Sandhya Spinning Mill Limited
- M/s. Rajapalayam Textile Limited
- M/s. Ramco Private Limited

e. Employee Benefit Funds where control exists

The Ramaraju Surgical Cotton Mills Limited Officers' Superannuation Trust Fund The Ramaraju Surgical Cotton Mills Limited Employees' Gratuity Fund

Disclosure in respect of Related Party Transactions (excluding Reimbursements) during the year and outstanding balances including commitments as at the reporting date:

a. Transactions during the year at Arm's length basis or its equivalent

		(Rs	s. in Lakhs)
	Name of the Related party	2016-17	2015-16
i.	Good Supplied / Services rendered		
	Associates		
	M/s. Rajapalayam Mills Limited	200.58	9.71
	M/s. Ramco Industries Limited	133.49	386.54
	M/s. The Ramco Cements Limited	0.12	0.21
	M/s. Sri Vishnu Shankar Mill Limited	400.30	512.38
	M/s. Sri Harini Textiles Limited	2425.94	1414.46
	Companies over which KMP / Relative of KMP exercise signific	ant Influence	
	M/s. Sandhya Spinning Mill Limited	686.34	38.61
	M/s. Thanjavur Spinning Mill Limited	37.33	81.11
	M/s. Rajapalayam Textile Limited	-	0.31

THE RAMARAJU SURGICAL COTTON MILLS LIMITED

			s. in Lakh
	Name of the Related party	2016-17	2015-1
ii.	Sale of Fixed Assets		
	Associates M/s. Ramco Industries Limited	5.57	Ν
		5.57	IN
	Sale of Investment		
	M/s. Thanjavur Spinning Mill Limited	1.15	
iii.	Cost of Goods & Services purchased / availed		
	Associates		
	M/s. The Ramco Cements Limited	95.63	139.0
	M/s. Ramco Industries Limited	180.72	180.6
	M/s. Ramco Systems Limited	13.89	12.3
	M/s. Rajapalayam Mills Limited M/s. Sri Vishnu Shankar Mill Limited	149.88 818.76	1385.4 593.6
	M/s. Shri Harini Media Limited	14.15	593.0 5.9
	M/s. Ramco Windfarms Limited	329.02	209.1
			200.1
	Companies over which KMP / Relative of KMP exercise significant Influence M/s. Sandhya Spinning Mill Limited	654.18	75.9
	M/s. Thanjavur Spinning Mill Limited	449.33	460.1
	M/s. Rajapalayam Textile Limited	154.07	400.
	Other entities over which there is a significant influence M/s. PACR Sethuramammal Charity Trust	7.15	6.3
		7.10	0.0
iv.	Purchase of Fixed Assets		
	Associates M/s. The Ramco Cements Limited	NIL	33.0
			33.0
	Companies over which KMP / Relative of KMP exercise significant Influence		
	M/s.Thanjavur Spinning Mill Limited	NIL	71.1
V.	Leasing Arrangements - Rent Paid		
	Key Managerial Personnel		
	Smt. Nalina Ramalakshmi	0.61	0.6
vi.	Dividend Paid		
	Key Managerial Personnel		
	Shri P.R. Ramasubrahmaneya Rajha	NIL	1.5
	Smt. Nalina Ramalakshmi	NIL	14.8
	Shri N.R.K. Ramkumar Raja	NIL	1.5
	Shri P.R. Venketrama Raja	NIL	0.0
	Associates		
	M/s. Rajapalayam Mills Limited	NIL	0.1
	M/s. Sri Vishnu Shankar Mill Limited	NIL	0.0



		(Rs	s. in Lakhs)
	Name of the Related party	2016-17	2015-16
	Relative of Key Management Personnel		
	Smt. R. Chittammal	NIL	0.88
	Smt. Saradha Deepa	NIL	0.11
	Shri N.K. Ramasamy Raja	NIL	0.13
	Shri N.K. Shrikantan Raja	NIL	0.13
	Shri N.R.K. Venkatesh Raja	NIL	0.22
	Smt. P.S. Ramani Devi	NIL	0.15
vii.	Dividend Received		
vii.	Associates		
	M/s. The Ramco Cements Limited	NIL	163.08
	M/s. Ramco Industries Limited	NIL	1.09
	M/s. Rajapalayam Mills Limited	NIL	16.51
	Interest Paid / (Received)		
•	Key Managerial Personnel		
	Smt. Nalina Ramalakshmi	96.81	65.87
	Shri N.R.K. Ramkumar Raja	23.42	0.17
ix.	Sitting Fees		
	Key Managerial Personnel		
	Shri P.R. Ramasubrahmaneya Rajha	0.85	0.90
	Smt. Nalina Ramalakshmi	0.45	_
	Shri N.R.K. Ramkumar Raja	0.60	_
	Shri P.R. Venketrama Raja	0.30	0.45
	Shri N.K. Shrikantan Raja	1.15	1.20
	Shri P.J. Alaga Raja	1.00	1.05
	Justice Shri P.P.S. Janardhana Raja	0.65	0.65
	Shri V. Santhana Raman	0.65	0.65
	Shri P.J. Ramkumar Rajha	0.70	0.65
х.	Remuneration to Key Management Personnel (Other than Sitt	ing Fees)	
	Key Managerial Personnel	405.00	405.40
	Smt. Nalina Ramalakshmi, Managing Director	135.90	135.40
	Shri N.R.K. Ramkumar Raja, Managing Director	61.72	8.79
	Shri P.R. Ramasubramanian, Chief Financial Officer	15.67 6.11	14.31
	Shri A. Emarajan, Company Secretary	0.11	4.68
xi.	Contribution to Superannuation Fund / Gratuity Fund		
	Other entities over which there is a significant influence		
	The Ramaraju Surgical Cotton Mills Limited Officers'		7.00
	Superannuation Trust Fund	11.44	7.93
	The Ramaraju Surgical Cotton Mills Limited Employees' Gratuity Fund		59.22
	Gratuity i ullu	-	09.ZZ



				s. in Lakhs
	Name of the Related party		2016-17	2015-16
	Maximum amount of loans and advance / (borrow outstanding during the year Key Managerial Personnel Smt. Nalina Ramalakshmi Shri N.R.K. Ramkumar Raja	vings)	(571.50) (250.00)	(836.56) (59.00)
	Usage charges paid for Power Consumed by virtu Joint Ownership of Shares with APGPCL Associates	ue of		
	M/s.The Ramco Cements Limited		1.84	1.96
Outs	tanding balance including commitments			
			•	ls. in Lakhs)
	Name of the Related party Loans and Advances Companies over which KMP / Relative of KMP exercise significant Influence M/s. Sri Harini Textiles Limited	31-03-2017 10.00	31-03-2016	01-04-2015
		10.00	10.00	10.00
	Borrowings Key Managerial Personnel Smt. Nalina Ramalakshmi Shri N.R.K. Ramkumar Raja	(571.50) (250.00)	(836.56) (59.00)	(181.56) NIL
	Security Deposit paid by virtue of Joint Ownershi of shares with APGPCL Associates M/s. The Ramco Cements Limited	ip 11.50	11.50	11.50
	Corporate Guarantee availed from Related parties Associates		44 457	44 457
	M/s. Rajapalayam Mills Limited	8,860	11,457	11,457
	These Guarantee have been received as an additional sec	urity to secure the	borrowings.	

c. Disclosure of Key Management Personnel compensation in total and for each of the following categories:

	(Rs. in Lakhs	
Particulars	31-03-2017	31-03-2016
Short - Term Benefits (1)	212.32	157.52
Defined Contribution Plan (2)	7.08	5.66
Defined Benefit Plan / Other Long-Term Benefits(3)	-	_
Total	219.40	163.18

1. It includes bonus, sitting fees, and value of perquisites.

2. It includes contribution to Provident fund and Superannuation Trust Fund.

3. As the liability for gratuity and compensated absences are provided on actuarial basis for the Company as a whole, amounts accrued pertaining to key managerial personnel are not included above.



Darticulare	Text	Textiles	Surgicals	cals	Fab	Fabrics	Windmil	Windmill Power	То	Total
	31-03-2017	31-03-2016	31-03-2017	31-03-2016	31-03-2017	31-03-2016	31-03-2017	31-03-2016	31-03-2017	31-03-2016
REVENUE External Sales (Net) Inter Serment Sale	18,821.69 1 218.67	19,601.55 340.12	3,481.06	3,455.36	1,593.65 485 53	502.53 510 74	- - 1 034 30	- 628.05	23,896.40 2 738 59	23,559.44 1.478.91
Total Sales	20,040.36	19,941.67	3,481.06	3,455.36	2,079.18	1,013.27	1,034.39	628.05	26,634.99	25,038.35
Uther Income Total Revenue	145.47 20 185.83	20 586 63	3 486 01	3 460 96	9U 2.079.97	1 013 70	1 034 39	- 628.05	12.101 26.786.20	020.99 25.689.34
RESULT	803.21	1 607 03	581 75	568 70	35.08	03.07	701 58	373.76	2 301 62	2 73A 45
Unallocated Income	14:000	00.100,1	2:00	0.000	00.00	10:00	00.10	01000	2,001.02 -	
Unallocated Expenses									00 100 0	
Uperating Profit Interest Exnenses									2,301.62 1.725.42	2,134.45
Interest Income									160.45	157.87
Provision for Taxation									170.00	
Current Tax									150.20	234.54
Ueterred TaX MAT Credit entitilement									323.35	201.02
Income Tax related to earlier Years									-	89.50
Profit from ordinary activities									413.30	743.32
Other Comprehensive Income									14.02	(24.83)
Share of TCI from Associates									1,244.46	1,042.78
Net Profit									1,671.78	1,761.27
OTHER INFORMATION										
Segment Assets	23,927.13	21,552.34	1,796.10	1,783.56	7,397.03	4,912.56	2,088.01	2,226.67	35,208.27	30,475.13
Unallocated Assets Total Assets	23 027 13	21 552 24	1 796 10	1 783 56	7 307 03	1 017 56	2 088 01	7 7 7 A A T	10,089.4/	13,840.10
Serment 1 ishilities	20,021.10	18 781 70	1 033 05	1 032 24	4 3 15 40	3 480 67		500 38	20,201.17	24 703 00
	10.010.01	01.101,01	000001	1,006.1	01-0-10 ⁻ F	0.001.0	I	00.000	-	
Total Liabilities	22,849.32	18,781.70	1,933.95	1,932.24	4,315.40	3,480.67	I	599.38	29,098.67	24,793.99
Capital Expenditure	314.26	91.57	174.18	242.64	5,709.83	15.27	I	4.70	6,198.27	354.18
Unallocated Capital Expenditure	4 DEC CO	02 000 1	67 02	20 10	06 37 1	06 20	17 GY 1	111 60	-	-
Upallocated Depreciation	60'0CN'I	B1.007,1	70.10	04.21	1/0.39	00.12	14.0.41	141.00	1,404.01	1,404.04
Expenditure									I	I
Non-Cash expenses other than Depreciation	I	I	I	I	I	I	I	1	I	I

153



NOTE NO. 45

DISCLOSURE OF FAIR VALUE MEASUREMENTS

The fair values of financial assets and liabilities are determined at the amount at which the instrument could be exchanged in a current transaction between willing parties, other than in a forced or liquidation sale. Fair value of cash and short-term deposits, trade and other short term receivables, trade payables, other current liabilities, short term loans from banks and other financial instruments approximate their carrying amounts largely due to their short term maturities of these instruments.

Financial Instruments by category

(Rs. in Lakhs)

Particulars	Amortised Cost	FVTPL	FVTOCI	Carrying Amount	Fair Value
As at 31-03-2017					
Financial Assets					
Investments in Associates	15,088.92	_	_	15,088.92	15,088.92
Other Investments	0.55	-	_	0.55	0.55
Loans and Advances	10.00	-	-	10.00	10.00
Trade Receivables	1,923.67	-	-	1,923.67	1,923.67
Cash and Bank Balances	357.27	-	-	357.27	357.27
Other Financial Assets	127.62	_	_	127.62	127.62
Financial Liabilities					
Borrowings	8,036.09	-	-	8,036.09	8,036.09
Trade Payables	1,677.46	-	-	1,677.46	1,677.46
Other Financial Liabilities	3,481.10	_	_	3,481.10	3,481.10
As at 31-03-2016					
Financial Assets					
Investments in Associates	13,845.61	_	_	13,845.61	13,845.61
Other Investments	0.55	-	_	0.55	0.55
Loans and Advances	10.00	-	-	10.00	10.00
Trade Receivables	1,647.87	-	-	1,647.87	1,647.87
Cash and Bank Balances	281.46	-	-	281.46	281.46
Other Financial Assets	459.71	-	-	459.71	459.71
Financial Liabilities					
Borrowings	10,485.42	-	-	10,485.42	10,485.42
Trade Payables	696.10	-	-	696.10	696.10
Other Financial Liabilities	3,801.22	-	-	3,801.22	3,801.22
As at 01-04-2015					
Financial Assets					
Investments in Associates	12,999.93	-	-	12,999.93	12,999.93
Loans and Advances	10.00	-	-	10.00	10.00
Trade Receivables	2,997.79	-	-	2,997.79	2,997.79
Cash and Bank Balances	160.34	-	_	160.34	160.34
Other Financial Assets	420.99	-	-	420.99	420.99
Financial Liabilities					
Borrowings	7,281.07	-	_	7,281.07	7,281.07
Trade Payables	544.29	-	_	544.29	544.29
Other Financial Liabilities	3,617.14	_	_	3,617.14	3,617.14

NOTE NO. 46

FINANCIAL RISK MANAGEMENT

The Board of Directors (BOD) has overall responsibility for the establishment and oversight of the Company's risk management framework and thus established a risk management policy to identify and analyse the risk faced by the Company. Risk Management systems are reviewed by the BOD periodically to reflect changes in market conditions and the Company's activities. The Company through its training and management standards and procedures develop a disciplined and constructive control environment in which all employees understand their roles and obligations. The Audit Committee oversees how management monitors compliance with the Company's risk management policies and procedures, and reviews the risk management framework. The Audit committee is assisted in the oversight role by Internal Audit. Internal Audit undertakes reviews of the risk management controls and procedures, the results of which are reported to the Audit Committee.

Categories of Risk	Nature of Risk
Credit Risk	Receivables
	Financial Instruments and Cash deposits
Liquidity Risk	Fund Management
Market Risk	Foreign Currency Risk
	Cash flow and fair value interest rate risk

The Company has the following financial risks:

The Board of Directors regularly reviews these risks and approves the risk management policies, which covers the management of these risks:

Credit Risk

Credit Risk is the risk of financial loss to the Company if the customer or counterparty to the financial instruments fails to meet its contractual obligations and arises principally from the Company's receivables, treasury operations and other operations that are in the nature of lease.

Receivables

The Company's exposure to credit risk is influenced mainly by the individual characteristic of each customer. The Company extends credit to its customers in the normal course of business by considering the factors such as financial reliability of customers. The Company evaluates the concentration of the risk with respect to trade receivables as low, as its customers are located in several jurisdictions and operate in largely independent markets. In case of Corporate / Export Customer, credit risks are mitigated by way of enforceable securities. However, unsecured credits are extended based on creditworthiness of the customers on case to case basis.

Trade receivables are written off when there is no reasonable expectation of recovery, such as a debtor declaring bankruptcy or failing to engage in a repayment plan with the company and where there is a probability of default, the Company creates a provision based on Expected Credit Loss for trade receivables under simplified approach as below: (Rs. in Lakhs)

As at 31-03-2017	Due less than 45 days	46 to 90 days	More than 90 days	Total
Gross Carrying Amount	1763.56	73.88	86.23	1923.67
Expected Loss Rate	0%	0%	0%	0%
Expected Credit Losses	0%	0%	0%	0%
Carrying amount of trade receivables net of impairment	1763.56	73.88	86.23	1923.67



				(Rs. in Lakhs)
As at 31-03-2016	Due less than 45 days	46 to 90 days	More than 90 days	Total
Gross Carrying Amount	1062.84	492.14	92.89	1647.87
Expected Loss Rate	0%	0%	0%	0%
Expected Credit Losses	0%	0%	0%	0%
Carrying Amount of Trade Receivables Net of Impairment	1062.84	492.14	92.89	1647.87

As at 01-04-2015	Due less than 45 days	46 to 90 days	91 to 180 days	More than 180 days	Total
Gross Carrying Amount	2200.46	525.01	272.42	-	2997.89
Expected Loss Rate	0%	0%	0%	0%	0%
Expected Credit Losses	0%	0%	0%	0%	0%
Carrying Amount of Trade					
Receivables Net of Impairment	2200.46	525.01	272.42	-	2997.89

Financial Instruments and Cash deposits

Investments of surplus funds are made only with the approved counterparties. The Company is presently exposed to counter party risk relating to short term and medium term deposits placed with Banks. The Company places its cash equivalents based on the creditworthiness of the financial institutions.

Liquidity Risk

Liquidity Risks are those risk that the Company will not be able to settle or meet its obligations on time or at reasonable price. In the management of liquidity risk, the Company monitors and maintains a level of cash and cash equivalents deemed adequate by the management to finance the company's operations and to mitigate the effects of fluctuations in cash flows. Due to the dynamic nature of the underlying business, the Company aims at maintaining flexibility in funding by keeping both committed and uncommitted credit lines available. The Company has laid well defined policies and procedures facilitated by robust information system for timely and qualitative decision making by the management including its day to day operations.

Financial arrangements

The Company has access to the following undrawn borrowing facilities:

		(Ի	ks. in Lakhs)
Particulars	31-03-2017	31-03-2016	01-04-2015
Expiring within one year			
Bank Overdraft and other facilities	12,998.59	6,930.73	9,109.71
Term Loans	2,575.89	2,989.67	2,700.43
Expiring beyond year			
Term Loans	8,036.09	10,485.42	7,281.07



(Rs in Lakhs)

Maturities of Financial Liabilities

Maturities of Financial Liabilities				(NS. III LANIS)
Nature of Financial Liability	< 1 Year	1 - 5 Years	>5 years	Total
As at 31-3-2017				
Borrowings from Banks	2,575.89	8,036.09	-	10,611,98
Trade payables	1,677.46	-	-	1,677.46
Other Financial Liabilities (Incl. Interest)	905.21	_	-	905.21
As at 31-3-2016				
Borrowings from Banks	2,989.67	10,485.42	-	13,475.09
Trade payables	696.10	-	-	696.10
Other Financial Liabilities	811.55	-	-	811.55
As at 01-04-2015				
Borrowings from Banks	2,700.43	7,281.07	-	9,981.50
Trade payables	544.29	_	-	544.29
Other Financial Liabilities	916.73		_	916.71

Foreign Currency Risk

The Company's exposure in USD and other foreign currency denominated transactions in connection with import of cotton, capital goods & spares, besides exports of finished goods and borrowings in foreign currency, gives rise to exchange rate fluctuation risk. The Company has following policies to mitigate this risk:

Decisions regarding borrowing in Foreign Currency and hedging thereof, (both interest and exchange rate risk) and the quantum of coverage is driven by the necessity to keep the cost comparable. Foreign Currency loans, imports and exports transactions are hedged by way of forward contract after taking into consideration the anticipated Foreign exchange inflows / outflows, timing of cash flows, tenure of the forward contract and prevailing Foreign exchange market conditions.

Cash flow and fair value interest rate risk

Interest rate risk arises from long term borrowings with variable rates which exposed the company to cash flow interest rate risk. The Company's fixed rate borrowing are carried at amortized cost and therefore are not subject to interest rate risk as defined in Ind AS 107 since neither the carrying amount nor the future cash flows will fluctuate because of the change in market interest rates. The Company is exposed to the evolution of interest rates and credit markets for its future refinancing, which may result in a lower or higher cost of financing, which is mainly addressed through the management of the fixed/floating ratio of financial liabilities. The Company constantly monitors credit markets to strategize a well-balanced maturity profile in order to reduce both the risk of refinancing and large fluctuations of its financing cost. The Company believes that it can source funds for both short term and long term at a competitive rate considering its strong fundamentals on its financial position.

NOTE NO. 47

CAPITAL MANAGEMENT

For the purpose of the Company's capital management, capital includes issued equity share capital and all other equity reserves attributable to the equity holders of the Company. The primary objective of the Company's capital management is to maximize the Shareholders' wealth.

The Company manages its capital structure and makes adjustments in the light of changes in economic conditions and the requirements of the financial covenants. The Company monitors capital using a gearing ratio, which is net debt divided by total capital plus Debt.



			(Rs. in Lakhs)
Particulars	31-03-2017	31-03-2016	01-04-2015
Long Term Borrowings	8,036.09	10,485.42	7,281.07
Current maturities of Long Term borrowings	2575.89	2989.67	2700.43
Short Term Borrowings	13048.59	6930.73	9109.71
Less: Cash and Cash Equivalents	357.27	281.46	160.34
Net Debt (A)	23303.30	20,124.36	18930.87
Equity Share Capital	197.33	197.33	197.33
Other Equity	7017.51	6590.20	5759.79
Total Equity (B)	7214.84	6787.53	5957.12
Total Capital Employed (C) = (A) + (B)	30,518.14	26911.89	25097.36
Capital Gearing Ratio (A) / (C)	76%	75%	76%

In order to achieve this overall objective, the Company's capital management, amongst other things, aims to ensure that it meets financial covenants attached to the interest-bearing loans and borrowings that define capital structure requirements. There have been no breaches in the financial covenants of any interest-bearing loans/borrowing. The Company has been consistently focusing on reduction in long term borrowings. There are no significant changes in the objectives, policies or processes for managing capital during the years ended 31-03-2017 and 31-03-2016.

As per our report annexed For M.S. JAGANNATHAN & N. KRISHNASWAMI Chartered Accountants Firm Registration No. 001208S K. SRINIVASAN

Partner Membership No. 021510 Rajapalaiyam 25th May, 2017 N.R.K. RAMKUMAR RAJA MANAGING DIRECTOR

P.R. RAMASUBRAMANIAN CHIEF FINANCIAL OFFICER N.K. SHRIKANTAN RAJA DIRECTOR

A. EMARAJAN COMPANY SECRETARY

PROXY FORM

[Pursuant to Section	105(6) of the Companies Act, 2013 and Rule 19(3) of the Companies
	(Management and Administration) Rules, 2014]

THE RAMARAJU SURGICAL COTTON MILLS LIMITED

[CIN : UL17111TN1939PLC002302]

Regd. Office : RSCM Premises, 119, P.A.C. Ramasamy Raja Salai, Rajapalaiyam - 626 117. Tamil Nadu

Name of the Member(s)	:
Registered address	:
E-mail Id	:
Folio No. / DP Id. Client Id	.:
I/We, being the Member(s) of shares of the above named Company, hereby appoint
1. Name :	Address :
E-mail Id:	Signature : or failing him,
2. Name :	Address :
E-mail Id :	Signature : or failing him,
3. Name :	Address :
E-mail Id:	Signature :

as my / our proxy to attend and vote (on a poll) for me / us and on my / our behalf at the 77th Annual General Meeting of the Company, to be held on Thursday the 10th August 2017 at 9.30 A.M. at P.A.C.Ramasamy Raja Centenary Community Hall, Sudarsan Gardens, P.A.C. Ramasamy Raja Salai, Rajapalaiyam - 626 108, Tamil Nadu and at any adjournment thereof in respect of such resolutions as are indicated below:

Resolution No.	Resolutions
	Ordinary Business
1	Adoption of Financial Statements for the year ended 31 st March 2017
2	Declaration of Dividend for the year 2016-17
3	Appointment of Shri P.R. Venketrama Raja as Director, who retires by rotation
4	Appointment of Shri N.K. Shrikantan Raja as Director, who retires by rotation
5	Appointment of M/s. N.A. Jayaraman & Co., Chartered Accountants as Auditor

Please see overleaf for Special Business

THE RAMARAJU SURGICAL COTTON MILLS LIMITED

[CIN : UL17111TN1939PLC002302]

Regd. Office : RSCM Premises, 119, P.A.C. Ramasamy Raja Salai, Rajapalaiyam - 626 117. Tamil Nadu

ATTENDANCE SLIP

(To be handed over at the entrance of the Meeting Hall)

I / We hereby record my/our presence at the 77th Annual General Meeting of the Company.

Venue : P.A.C. Ramasamy Raja Centenary Community Hall, Sudarsan Gardens,

P.A.C. Ramasamy Raja Salai, Rajapalayam - 626 108.

Date & Time: Thursday, 10th August, 2017, at 9.30 AM

Name of the Member____

_____ Folio No/DP ID - Client ID _____

Name of the Proxy* ____

Signature of Member / Proxy Attending

*(To be filled in, if the proxy attends instead of the Member)



Resolution No.	Resolutions
	Special Business
6	Ratification of fee payable to Shri M. Kannan, Cost Accountant, appointed as Cost Auditor of the Company for the financial year 2017-18.

Signed this..... day of 2017

Signature of	Shareholder	 	

Affix
Revenue
Stamp

Signature of Proxy holder(s)

Note: This form of proxy in order to be effective should be duly completed and deposited at the Registered Office of the Company, not less than 48 hours before the commencement of the Meeting.



119 P A C Ramasamy Raja Salai, Rajapalaiyam 626 117, Tamilnadu, India